# CURRENT TAXONOMY OF THE LICHEN FAMILY TELOSCHISTACEAE FROM INDIA WITH DESCRIPTIONS OF NEW SPECIES

G. K. Mishra<sup>1</sup>, D. K. Upreti<sup>1</sup>, S. Nayaka<sup>1\*</sup>, A. Thell<sup>2</sup>, I. Kärnefelt<sup>2</sup> L. Lőkös<sup>3</sup>, J.-S. Hur<sup>4</sup>, G. P. Sinha<sup>5</sup> and S. Y. Kondratyuk<sup>6</sup>

 <sup>1</sup>CSIR-National Botanical Research Institute, Rana Pratap Marg, Lucknow-226001 Uttar Pradesh, India; E-mail: nayaka.sanjeeva@gmail.com
 <sup>2</sup>Lund University, Biological Museum, Botanical Collections, Box 117, SE-221 00 Lund, Sweden
 <sup>3</sup>Department of Botany, Hungarian Natural History Museum, H-1431 Budapest, Pf. 137, Hungary
 <sup>4</sup>Korean Lichen Research Institute, Sunchon National University, Sunchon 540-742, South Korea
 <sup>5</sup>Botanical Survey of India, Central Regional Centre, Allahabad 211002, Uttar Pradesh, India
 <sup>6</sup>M. H. Kholodny Institute of Botany, Tereshchenkivska str. 2, 01004 Kiev, Ukraine

(Received: 13 February 2020; Accepted: 3 June 2020)

The present study recorded 36 genera and 115 species of the lichen family Teloschistaceae in India. Three species, i.e. Caloplaca rajasthanica S. Y. Kondr., Upreti et G. P. Sinha, Huriella upretiana S. Y. Kondr., G. K. Mishra, Nayaka et A. Thell, and Squamulea uttarkashiana S. Y. Kondr., Upreti, Nayaka et A. Thell, are described as new species. Seven new combinations, i.e. Fulgogasparrea awasthii (Y. Joshi et Upreti) S. Y. Kondr., Upreti et A. Thell, Neobrownliella cinnabarina (Ach.) S. Y. Kondr., Upreti et A. Thell, Neobrownliella holochracea (Nyl.) S. Y. Kondr., Upreti et A. Thell, Opeltia flavorubescens (Huds.) S. Y. Kondr. et J.-S. Hur, Oxneriopsis bassiae (Willd. ex Ach.) S. Y. Kondr., Upreti et J.-S. Hur, Upretia hueana (B. de Lesd.) S. Y. Kondr. et Upreti and Megaspora subpoliotera (Y. Joshi et Upreti) S. Y. Kondr., Upreti et A. Thell, are proposed based on nrITS phylogeny in the Teloschistaceae and Megasporaceae consequently. Validation of combination Olegblumia demissa is provided. Molecular data on Fulgogasparrea awasthii and Megaspora subpoliotera are recorded from India for the first time. Four new genera including one species each, i.e. Lazarenkoiopsis ussuriensis (Oxner, S. Y. Kondr. et Elix) S. Y. Kondr., L. Lőkös et J.-S. Hur, Mikhtomia gordejevii (Tomin) S. Y. Kondr., Kärnefelt, Elix, A. Thell, J. Kim, A. S. Kondratiuk et J.-S. Hur, Olegblumia demissa (Flot.) S. Y. Kondr., L. Lőkös, J. Kim, A. S. Kondratiuk, S.-O. Oh et J.-S. Hur and Pachypeltis intrudens (H. Magn.) Søchting, Frödén et Arup, as well as the genus Megaspora are reported as new for the Indian lichen biota.

Out of the eight lichenogeographical regions of India, the Western Himalayas show the maximum diversity of Teloschistaceae members represented with 110 species followed by the Central Indian region with 38 species. The lichen genus *Caloplaca is* represented with 50 species in the country followed by *Athallia* and *Rusavskia* with 6 species each. The saxicolous taxa exhibit dominance with 65 species whereas the corticolous and terricolous taxa are represented by 48 and 9 species, respectively. Among the different states of India, Uttarakhand showed the maximum diversity represented by 54 species followed by the state of Jammu & Kashmir with 37 species, whereas the Jharkhand and Meghalaya states are represented only by the occurrence of a single species each. A key to the genera and species together with the description, basionyms and synonyms of each species are provided.

Key words: Caloplaca, diversity, Huriella, Lecanoromycetes, Megaspora, Mikhtomia, Neobrownliella, Olegblumia, Opeltia, Oxneriopsis, Pachypeltis, Squamulea, Teloschistales, Upretia

#### INTRODUCTION

The lichen family Teloschistaceae is characterised by the presence of parietin as a major secondary product which imparts yellowish orange colour to the thallus and apothecia, polarilocular ascospores and *Teloschistes*-type of ascus. The character of the ascospores has always been important in the delimitation of the species, especially in the genus *Caloplaca* (Alon and Galun 1971, Kärnefelt 1989, Kondratyuk and Poelt 1997, Magnusson 1940, 1944, Poelt and Hinteregger 1993).

Awasthi (1988, 1991) enumerated 36 species belonging to two genera of Teloschistaceae from India. Joshi (2008) reported 83 species of teloschistoid taxa belonging to six genera from India. However, Singh and Sinha (2010) included *Caloplaca aractina*, *C. aurantia*, *C. brebissonii*, *C. cirrochroa*, *C. diphyodes*, *C. encephalarti*, *C. festivella*, *C. fulvolutea*, *C. haematites*, *C. handelii*, *C. homologa*, *C. insularis*, *C. leptopisma*, *C. leptozona*, *C. pellodella*, *C. subdolosa* in the checklist of lichens from India and reported 75 species of this family.

In recent years the advanced use of molecular characters has resulted in major taxonomic changes in the Teloschistaceae and resulted in the segregation of the family into four subfamilies – Brownlielloideae, Caloplacoideae, Teloschistoideae, and Xanthorioideae (Arup et al. 2013, Gaya et al. 2012, Kondratyuk et al. 2015d). Based on a study of three-gene phylogeny (nrITS1/ITS2, 28S nrLSU, and 12S mtSSU), the number of genera recognised then increased from 10 to 39 (Arup et al. 2013, Kärnefelt 1989) and presently to 108 (Arup et al. 2013, Fedorenko et al. 2012, Kondratyuk et al. 2013a, 2014a, b, c, 2015a, b, c, e, 2016, 2017a, 2018a, b, c, 2019b, 2020b, Søchting et al. 2014a, b). Genera of the four subfamilies of the Teloschistaceae hitherto confirmed by three-gene phylogeny are listed in Table 1. Out of the so far known 108 genera of the family Teloschistaceae, India is represented by 36 genera such as Amundsenia, Athallia, Blastenia, Calogaya, Caloplaca, Flavoplaca, Fulgogasparrea, Gallowayella, Golubkovaea, Huneckia, Huriella, Ioplaca, Klauderuiella, Laundonia, Lazarenkoiopsis, Leproplaca, Massjukiella, Mikhtomia, Neobrownliella, Olegblumia, Opeltia, Oxneria, Oxneriopsis, Pachypeltis, Polycauliona, Pyrenodesmia, Rufoplaca, Rusavskia, Scythioria, Squamulea, Teloschistes, Upretia, Wetmoreana, Xanthaptychia, Xanthoria and Zeroviella.

*Caloplaca,* the largest genus within the family Teloschistaceae, has been split into 20 genera (Arup *et al.* 2013, Kondratyuk *et al.* 2015*e*, 2018*a*, 2020*b*) and new species are continuously being added in the genus. Joshi *et al.* (2012, 2014) described *Caloplaca gyrophorica* and *Caloplaca indica* from India. *Upretia* was recently described as a new genus in Teloschistaceae from India (Kondratyuk *et al.* 2018*a*) and two new species, i.e. *Ioplaca rinodinoides* and *Rusavskia indochinensis*, were described from India too (Kondratyuk *et al.* 2020*a*).

In the present enumeration, an updated list of 115 species of Teloschistaceae from India is presented together with keys to genera and species. Brief

ст.с. No.	Subfamily (Tng)	Genera (described – in bold italic, confirmed with asterisk (*)	Nm	Reference where genera are described or confirmed*
1	Xanthorioideae (42 genera)	Amundsenia, Athallia, Austroplaca, Calogaya, Cerothallia, Charcotiana, Coppinsiella, Dufourea <sup>*</sup> , Erichansenia, Flavoplaca, Gallowayella, Golubko- vaea, Gondwania, Honeggeria, Huriella, Jackelixia, Jesmurayia, Igneo- placa, Langeottia, Martinjahnsia, Massjukiella, Orientophila, Ovealmbor- nia, Oxneria <sup>*</sup> , Pachypeltis, Parvoplaca, Polycauliona <sup>*</sup> , Rusavskia <sup>*</sup> , Scythioria, Seawardiella, Shackletonia, Solitaria, Squamulea, Teuvoahtiana, Tom- nashia, Verrucoplaca, Xanthocarpia <sup>*</sup> , Xanthomendoza <sup>*</sup> , Xanthokarrooa, Xanthopeltis, Xanthocarpia <sup>*</sup> , Zeroviella	210	Fedorenko <i>et al.</i> 2009, 2012; Arup <i>et al.</i> 2013; Søchting <i>et al.</i> 2014 <i>b</i> ; Kondratyuk <i>et al.</i> 2014 <i>c</i> , 2015 <i>e</i> , 2017 <i>a</i> , 2018 <i>c</i> , 2020 <i>b</i> ; Ahti <i>et al.</i> 2015
20	Caloplacoideae (31 genera)	Blastenia*, Bryoplaca, Caloplaca*, Eilifdahlia, Elenkiniana, Fauriea, Fran- wilsia, Gintarasiella, Gyalolechia*, Hanstrassia, Huneckia, Jasonhuria, Ioplaca**, Klauderuiella, Laundonia, Lendemeriella, Leproplaca*, Loekoesia, Mikhtomia, Olegblumia, Opeltia, Oxneriopsis, Pisutiella, Pyrenodesmia*, Rufoplaca, Seirophora*, Usnochroma, Variospora, Upretia, Xanthaptychia, Yoshimuria	141	Fedorenko <i>et al.</i> 2009; Arup <i>et al.</i> 2013; Kondratyuk <i>et</i> <i>al.</i> 2014 <i>a</i> , 2015 <i>c</i> , 2016, 2017 <i>a</i> , 2018 <i>a</i>
ε	Teloschistoideae (24 genera)	Catenarina, Elixjohnia, Filsoniana, Follmannia <sup>*</sup> , Fulgogasparrea, Gin- tarasiella, Haloplaca, Harusavskia, Hosseusiella, Josefpoeltia <sup>*</sup> , Ikaeria, Kaernefia, Lazarenkoiopsis, Loekoeslaszloa, Neobrownliella, Nevilleiella, Niorma <sup>*</sup> , Rehmanniella, Scutaria, Stellarangia, Tassiloa, Teloschistes <sup>*</sup> , Tel- oschistopsis, Villophora, Wetmoreana	64	Fedorenko <i>et al.</i> 2009; Arup <i>et al.</i> 2013; Kondratyuk <i>et al.</i> 2013 <i>c</i> , 2015 <i>a</i> , 2015 <i>a</i> , 2017 <i>a</i> , 2018 <i>b</i> , 2019 <i>b</i> ; Søchting <i>et al.</i> 2014 <i>a</i>
4 B	Brownlielloideae** (10 genera)	Brownliella, Dijigiella, Fominiella, Lazarenkoella, Marchantiana, Raesae- neniana, Streimanniella, Tarasginia, Tayloriellina, Thelliana	17	Kondratyuk <i>et al.</i> 2013 <i>c</i> , 2015 <i>d</i> , 2017 <i>a</i>
L	Tng	108	428	

Acta Bot. Hung. 62, 2020

descriptions and distributions of all taxa of Teloschistaceae including three species new for science are provided.

	year and their distribution. Abbreviations: YP = year of publication, PP = present paper				
Sl.N	Teloschistacean taxa	YP	State		
1	Caloplaca abuensis Joshi et Upreti	2008	Rajasthan and Uttarakhand		
2	Caloplaca encephalartii (Kremp.) Zahlbr.	1867	West Bengal		
3	<i>Caloplaca gyrophorica</i> Jagadeesh, Joshi et G. P. Sinha	2012	West Bengal		
4	Caloplaca himalayana Joshi et Upreti	2009	Himachal Pradesh and Jammu & Kashmir		
5	Caloplaca indica Y. Joshi, Jagadeesh et Sinha	2014	Arunachal Pradesh & West Bengal		
6	Caloplaca jatolensis Joshi et Upreti	2008	Uttarakhand		
7	Caloplaca kashmirensis Joshi et Upreti	2008	Jammu & Kashmir		
8	Caloplaca orissensis (Räsänen) D. D. Awasthi	1950	Orissa		
9	Caloplaca pseudisteroides Joshi et Upreti	2008	Madhya Pradesh		
10	<i>Caloplaca rajasthanica</i> S. Y. Kondr., Upreti et G. P. Sinha	PP	Rajasthan		
11	Caloplaca subbassiae Joshi et Upreti	2018	Madhya Pradesh and Uttarakhand		
12	Caloplaca subleptozona Joshi et Upreti	2008	Himachal Pradesh, Rajasthan and Uttarakhand		
13	Caloplaca tropica Joshi et Upreti	2007	Madhya Pradesh and Uttar Pradesh		
14	<i>Fulgogasparrea awasthii</i> (Joshi et Upreti) S. Y. Kondr., Upreti et A. Thell	2007	Madhya Pradesh and Rajasthan		
15	Gallowayella awasthiana S. Y. Kondr. et Upreti	2018	Uttarakhand and Jammu & Kashmir		
16	<i>Huriella upretiana</i> S. Y. Kondr., G. K. Mishra, Nayaka et A. Thell	PP	Madhya Pradesh		
17	<i>Ioplaca rinodinoides</i> S. Y. Kondr., K. K. Ingle, D. K. Upreti et S. Nayaka	2020	Nagaland		
18	<i>Megaspora subpoliotera</i> (Joshi et Upreti) S. Y. Kondr., Upreti et A. Thell	2008	Madhya Pradesh, Maharashtra, Orissa and Uttar Pradesh		
19	Rusavskia indica S. Y. Kondr. et Upreti	2017	Andaman Islands, Jammu and Kashmir, Himachal Pradesh and Uttarakhand		
20	<i>Rusavskia indochinensis</i> S. Y. Kondr., G. K. Mishra, S. Nayaka et D. K. Upreti	2020	Uttarakhand		
21	<i>Rusavskia upretii</i> S. Y. Kondr., G. K. Mishra et S. Nayaka	2017	Uttarakhand		
22	<i>Squamulea uttarkashiana</i> S. Y. Kondr., Upreti, Nayaka et A. Thell	PP	Uttarakhand		
23	<i>Upretia amarkantakana</i> (Joshi et Upreti) S. Y. Kondr. et A. Thell	2018	Madhya Pradesh		

*Table 2* List of Teloschistacean taxa described and hitherto known only from India along with publishing year and their distribution. Abbreviations: YP = year of publication, PP = present paper

#### MATERIAL AND METHODS

The present study is based on recently collected and preserved lichen specimens in the herbarium of the CSIR-National Botanical Research Institute, Lucknow (LWG), the personal herbarium of Dr Awasthi (LWG-AWAS), Lucknow University lichen herbarium (LWG-LWU), Botanical Survey of India, Ajrekar Mycological Herbarium (AMH), MS Swaminathan Research Foundation (MSSRF), Central Regional Circle, Allahabad (BSA), Eastern Regional Centre of Botanical Survey of India, Meghalaya, Shillong (ASSAM), and published literature. The specimens were examined morphologically, anatomically, and chemically. Micrographs were prepared by an Olympus E450 camera (with Quick Photo Camera 2.3 software) with an Olympus SZX9 stereomicroscope. Thin hand-cut sections of apothecia and thallus were mounted in tap water, cotton blue and 5% KOH and observed under a compound microscope (Nikon Eclipse E200; Nikon, Tokyo, Japan, and Zeiss Scope, A1; Carl Zeiss, Oberkochen, Germany equipped with digital camera AxioCam ERc 5s). For chemical spot tests the routine reagents of K, C and P were used. TLC was performed in solvent system A (toluene: 1, 4-dioxane: acetic acid 180: 60: 8 ml), following the technique of White and James (1985) and Orange et al. (2001). The identifications of specimens were based on morphological anatomical, chemically and based on published literature of Joshi and Upreti (2007*a*, *b*), Arup *et al*. (2013) and Kondratyuk *et al*. (2013*a*, 2014*a*, *b*, 2015*a*, *b*, *c*, *d*, e). Species of the family which were described and are hitherto known only from India are listed in Table 2, specimens newly included in the molecular phylogeny are listed in Table 3.

The molecular studies were carried out in Lund University, Biological Museum, Sweden and in the Korean Lichen Research Institute, Sunchon National University, South Korea (KoLRI). For DNA extraction the method proposed by Ekman (1999) was used and extracted DNA was purified by the DNeasy Plant Mini Kit (QIAGEN, Germany). The internal transcribed spacer (ITSnrITS1/ITS2), 5.8S subunit (ITS) and the nuclear ribosomal RNA gene regions were amplified using the primers ITS1F and ITS4 (Gardes and Bruns 1993, White *et al.* 1990). Primer LR5 used for the 28S LSU (Vilgalys and Hester 1990) and the primers mtSSU1-mtSSU3R and mtSSU2R are used for the 28S LSU (Fedorenko *et al.* 2012, Lohtander *et al.* 2002). The Takara JP/TP600 PCR machine was applied in amplification of DNA. One initial cycle of 5 min at 94 °C was followed by 30 cycles of the following steps: 30 seconds at 94 °C, 39 seconds at 57 °C and 1 min at 72 °C. Amplifications were ended with a final cycle at 72 °C for 10 min. The similar PCR program was used for all loci studied. The sequencing was carried out using the fluorescent marker Big Dye and an ABI 3730xl sequencing machine (Applied Biosystems, Carlsbad, CA, USA) at GenoTech Corporation, Daejeon, South Korea.

The agreement sequence was aligned with all related species sequences retrieved from the GenBank database. Sequence alignment was conducted in BioEdit and a phylogenetic tree was generated by the maximum parsimony (MP), minimum evolution (ME), and maximum likelihood (ML) analysis methods. Analyses were conducted using PAUP 4.0b10 on a Macintosh platform (Swofford 2003) and in Mega 5.0 (Tamura *et al.* 2011) with the number of bootstrap trials set to 1,000.

## **RESULTS AND DISCUSSION**

The Teloschistaceae in India is represented by 115 species belonging to 36 genera and four subfamilies. Among the genera, *Caloplaca* includes 50 species followed by *Athallia* (6 spp.), *Rusavskia* (6 spp.), *Squamulea* (4 spp.), *Calogaya* 

List of specir	nens and GenBank number o	List of specimens and GenBank number of sequences of newly described, proposed combinations and corrected names* included in phylogenetic analysis	is and corrected names*
Species name	Vouchers / country	Year, herbarium specimen	ITS
Fulgogasparrea awasthii	SK K14, India	2013, LWG-13-026404/B	SK K14
Fulgogasparrea awasthii	SK K15, India	2013, LWG-13-026404	SK K15
Huriella loekoesiana	SK L02, Republic of Korea	2017, Dokdo Islands, 170878 KoLRI 045159	SK L02
Huriella loekoesiana	SK L15, Republic of Korea	2017, Dokdo Islands, 170855 KoLRI 045136	SK L15
Huriella loekoesiana*	Russia	HKAS 102112 (Vondrák <i>et al.</i> 2019, Altai	
		Sayan)	sub <i>Squamulea</i> sp.
Huriella pohangensis*	Republic of Korea	2013, 130672 KoLRI 19017 (Kondratyuk et al. 2017a;	
		see also Kondratyuk et al. 2020a)	KT614407 sub <i>Huriella</i> aff. <i>loekoesiana</i>
Huriella pohangensis*	Republic of Korea	2016, 161904 KoLRI 40141 (Kondratyuk et al. 2017a;	
		see also Kondratyuk et al. 2020a)	KT614408 sub Huriella aff. loekoesiana
Huriella pohangensis*	Republic of Korea	2016, 161998 KoLRI 40236 (Kondratyuk et al. 2017a;	
1	1	see also Kondratyuk et al. 2020a)	KT614409 sub <i>Huriella</i> aff. <i>loekoesiana</i>
Huriella pohangensis*	Republic of Korea	2016, 162000 KoLRI 40238 (Kondratyuk et al. 2017a;	
		see also Kondratyuk et al. 2020a)	KT614410 sub Huriella aff. loekoesiana
Huriella pohangensis*	China	HKAS 102112 (Ekanayaka et al. 2019; see also	
		Kondratyuk <i>et al.</i> 2020a)	MI499351 sub Huriella loekoesiana
Huriella upretiana	SK K16, India	Jammu & Kashmir, Jammu district, Natta Top,	
		33°05'33.6''N 75°16'29.5'' E, alt. 2440 m, on bark,	
		20.11.2017, S. Nayaka, S. Joseph, J. Raval	
		& P. Randive, LWG-17-030874 (holotype)	SK K16
Megaspora subpoliotera	SK J31, India	2007, LWG-07-011218/B	SK J31
Megaspora subpoliotera	SK J36, India	2009, LWG-09-009163/B	SK J36
Megaspora subpoliotera	SK J37, India	2009, LWG-09-009161	SK J37
Neobrownliella holochracea	SK L16, India	2016, BSA 10248, 19.10.2016, G.P. Sinha	SK L16
Squamulea uttarkashiana	SK J18, India	LWG-16-020398 (holotype)	SK J18
Squamulea uttarkashiana	SK J19, India	LWG-16-020399 (isotype)	SK J19

Table 3

314

(3 spp.), *Flavoplaca* (3 spp.), *Ioplaca* (3 spp.), and *Leproplaca* (3 spp.). Among 115 species 82 species exhibited crustose to squamulose habit and a single species of fruticose growth forms (*Teloschistes flavicans*) is recorded. 65 species were found to grow on rocks (saxicolous) followed by 48 species, which grow on tree trunks, branches and twigs (corticolous) while 9 species either grow directly on soil or on soil over rocks or associated with mosses. The genera *Golubkovaea, Ioplaca* and *Upretia* occur on calcareous rock while the genera *Mikhtomia, Opeltia, Scythioria, Massjukiella* and *Teloschistes* species are known only on trees. The species of the genera *Calogaya, Caloplaca, Laundonia,* and *Rusavskia* grow on both bark and rock substrate.

Among different states of India, Uttarakhand showed the maximum diversity of Teloschistaceae representing 54 species, while Jammu & Kashmir and Madhya Pradesh represented 37 and 26 species, respectively. The states of Jharkhand and Meghalaya, poorly explored for lichens, exhibit occurrence of a single species each of the teloschistoid lichens. Among the 115 species known to India, 23 species are supposedly endemic to the country with their maximum representation of eight species in Uttarakhand followed by Madhya Pradesh with seven species.

Oxneriopsis bassiae, Opeltia flavorubescens, Caloplaca cupulifera, C. subdolosa, Neobrownliella cinnabarina, Laundonia flavovirescens and Calogaya decipiens are the most common and widely distributed species in the whole country.

The species of the Teloschistaceae mainly occur in temperate regions, but there are exceptions in such a diverse group and such a vast country like India. In tropical parts of India *Oxneriopsis bassiae* is the most common species on trees such as *Mangifera indica, Shorea robusta* and *Mallotus philippensis*, whereas *Caloplaca cupulifera, Squamulea subsoluta, S. uttarkashiana* and *Caloplaca tropica* occur on exposed rocks in the region. The temperate zone is also rich in diversity of corticolous species which host many prominent species such as *Amundsenia approximata, Leproplaca chrysodeta, Scythioria phlogina* on trees like *Acer, Aesculus, Celtis, Pinus, Quercus* and *Taxus*. Others like *Flavoplaca citrina, F. flavocitrina, Leproplaca obliterans, Squamulea squamosa* and *Rusavskia granulifera* occur on rocks. Other species found in the temperate zone are *Caloplaca stillicidiorum, C. heterospora, C. maura, Teloschistes flavicans* and *Xanthoria parietina,* found abundantly on exposed rocks or in moist humid places covered under trees or near the streams.

In the areas above an altitude of 3,000 m in alpine regions trees are replaced by small shrubs and grassland and hence here the lichens mostly grow on rocks, soil and branches of shrubs. Common saxicolous species in the alpine region are *Caloplaca stillicidiorum*, *Rufoplaca arenaria*, *Ioplaca pindarensis*, *I. rinodinoides* and some xanthorioid lichens only known from higher elevations in the Indian Himalayan region. In the present study *Caloplaca elegantissima* (Nyl.) Zahlbr. (= *Caloplaca indurata* V. Wirth et Vězda), described by Sen (2014) from West Bengal, and *Caloplaca trilocularis* Zahlbr., reported (Kholia *et al.* 2012) from Uttarakhand, are excluded. *C. elegantissima* (Nyl.) Zahlbr. is known mainly from Namibia and South Africa (Arup *et al.* 2013), while *C. trilocularis* Zahlbr. is a printing error for *C. triloculans* Zahlbr. Furthermore, *Caloplaca rajasthanica, Huriella upretiana* and *Squamulea uttarkashiana* are described as new species. *Lazarenkoiopsis ussuriensis*, *Mikhtomia gordejevii*, *Olegblumia demissa* and *Pachypeltis intrudens* are described as new record for the country and seven new combinations, i.e. *Fulgogasparrea awasthii*, *Neobrownliella cinnabarina*, *Neobrownliella holochracea*, *Opeltia flavorubescens*, *Oxneriopsis bassiae*, *Upretia hueana* and *Megaspora subpoliotera* for Indian lichens are presented here in this paper.

Key to genera of Teloschistaceae occurring in India

1	Thallus leprose, crustose or squamulose	2
_	Thallus foliose, fruticose or subfruticose or foliose	31
2	Thallus completely leprose, sorediate, apothecia absent	Leproplaca
_	Thallus crustose, areolate, squamulose or lobulate	3
3	Lower cortical layer present, well developed	Golubkovaea
_	Lower cortical layer absent	4
4	Apothecia immersed, cryptolecanorine	Ioplaca
_	Apothecia zeorine	5
5	Thallus isidiate or sorediate	6
_	Thallus lacking soredia and isidia	27
6	Thallus isidiate	7
_	Thallus sorediate	9
7	Thallus with anthraquinones (fragilin dominated)	Oxneriopsis
_	Thallus without anthraquinones	8
8	Apothecia biatorine, disc rusty orange	Blastenia
_	Apothecia lecanorine, disc yellow to dark orange	Caloplaca

9	Thallus poorly developed or lacking	Athallia
_	Thallus well developed	10
10	Thallus film-like, corticolous, greenish-yellowish continuous tose and well contrasting to bright yellowish subconvex soredic Lazare	
-	Thallus and soredia otherwise	11
11	Thallus on various substrates – rock, bark, soil and along with dark greyish to whitish, apothecial disc yellow to orange	mosses, Caloplaca
-	Thallus saxicolous or corticolous, apothecial disc and thallus shades of colours	various 12
12	Thallus saxicolous	13
_	Thallus corticolous	16
13	Thallus areolate to somewhat squamulose and sorediate F	lavoplaca
_	Thallus different forms and partly sorediate	14
14	Thallus orange colour, apothecia sparse, disc orange Am	undsenia
-	Thallus grey-brownish to yellow-orange, apothecia clustered, di ent colour	sc differ- 15
15	Thallus partly pruinose, grey to brownish grey upper surface	Upretia
-	Thallus not pruinose, dark yellowish to orange-yellow upper su Pa	irface achypeltis
16	Thallus grey colour, without anthraquinones	17
_	Thallus different shades of colour and with or without anthraquir	nones 19
17	Apothecia zeorine, conidia narrowly to broadly ellipsoid or citr	iform Scythioria
_	Apothecia zeorine to lecanorine, conidia bacilliform	18
18	Ascospores with thickened end walls	Huneckia
_	Ascospores without thickened end walls	Caloplaca
19	Thallus continuous to areolate, cortical layer paraplectenchy apothecia immersed to biatorine	matous, 20
-	Thallus areoles flat to convex and cortex different type; apothecia	a various 22

20	Thallus yellow to reddish orange or pink, apothecia immersed to biato- rine, true exciple poorly developed <i>Neobrownliella</i>
-	Thallus pale yellow or orange to greenish grey, apothecia biatorine, trueexciple <i>Blastenia</i> -type21
21	Apothecia yellow-orange to brown-orange with distinct yellowish thal- line margin Opeltia
-	Apothecia with reddish or rusty shade, orange-reddish to rusty orange with dark orange own margin Mikhtomia
22	Thallus distinct lobulate to squamulose, after forming asexual propag- ules 23
-	Thallus lobulate or not, fruiting bodies present or absent    24
23	Soralia terminal, soredious mass more or less distinct <i>Wetmoreana</i>
_	Soralia small, laminal, soredious mass somewhat isidious and often up- lifted <i>Fulgogasparrea</i>
24	Ascospores variable, polardiblastic with short or long septum, wider at the middle resulting a citriform shape, sand-glass type Klauderuiella
-	Ascospores polardiblastic with short or long septum and different shape and type 25
25	Apothecia biatorine to zeorine, disc orange to reddish brown Rufoplaca
-	Apothecia zeorine or sometime biatorine, disc different colour 26
26	Thallus greyish, grey, apothecia zeorine to biatorine, pycnidia present or absent Pyrenodesmia
_	Thallus yellowish grey to orange, apothecia lecanorine or biatorine, pyc- nidia absent Laundonia
27	Thallus distinctly lobate at margin28
_	Thallus indistinctly lobate at margin, areolate to squamulose 29
28	Thallus distinctly rosette-like, upper surface brownish to grey, apothecia and pycnidia unknown Olegblumia
-	Thallus lobulate, upper surface yellowish to orange, apothecia zeorine and ellipsoid to bacilliform conidia <i>Calogaya</i>
29	Thallus lacking anthraquinone, grey in colourBlastenia
_	Thallus with anthraquinone, various shades of yellow orange 30

30	Thallus areolate and having longer than 12 $\mu$ m and wider than 7 $\mu$ m ascospores Huriella
_	Thallus squamulose and have smaller ascospores       Squamulea
31	Thallus subfruticose to fruticose32
-	Thallus foliose33
32	Thallus subfruticose, smaller in size (up to 0.5–2 mm in height); apothe- cia zeorine; disc yellow to orange; conidia narrowly to broadly ellipsoid or citriform <i>Polycauliona</i>
_	Thallus distinctly fruticose; apothecia lecanorine to zeorine; disc yellow to brownish orange; conidia bacilliform, bifusiform or narrowly ellipsoid <i>Teloschistes</i>
33	Thallus is rosette-forming or cushion-shaped, lobes usually very small, up to 0.2 mm wide, dorsiventral to radially arranged Massjukiella
_	Thallus not rosette-forming, lobes larger, from 0.3 mm to 5(–7) mm wide, dorsiventral to slightly raised 34
34	Thallus pronounced convex, upper and lower cortex scleroplectenchy- matous, lobes usually hollow; conidia bacilliform only Rusavskia
_	Thallus flattened, lobes distinctly dorsiventral, cortex of different type; conidia ± bacilliform or ellipsoid 35
35	Lower cortical layer absent, having scleroplectenchymatous tissue in thallus and cortex of thalline margin of apothecia; thallus whitish grey <i>Xanthaptychia</i>
_	Both upper and lower cortical layer well developed36
36	Hapters present, rhizines absent Xanthoria
-	Hapters absent, true rhizines present or attachment organs lacking 37
37	True exciple pseudoprosoplectenchymatous (sensu Kondratyuk and Kärnefelt 1997); conidia broadly bacilliformKondratyuk and Gallowayella
-	True exciple scleroplectenchymatous; conidia narrowly elongated bacil- liform 38
38	Thallus saxicolous or muscicolous, usually well-developed numerous pseudocyphellae, rhizines absent Zeroviella
-	Thallus corticolous, pseudocyphellae absent, rhizines present Oxneria

## Taxonomy

## Amundsenia Søchting, Garrido-Ben., Arup et Frödén

Type: Amundsenia austrocontinentalis Garrido-Benavent, Søchting, Pérez-Ortega et Seppelt

Two species of the genus *Amundsenia* are known in the world of which one is reported from India (Søchting *et al.* 2014*b*).

*Amundsenia approximata* (Lynge) Søchting, Arup et Frödén, Lichenologist 46(6): 774 (2014). – The species is characterised by greenish yellow, areolate to squamulose thallus, vivid orange apothecial disc, smooth to crenulate thalline margin and bigger ascospores with reduced septa (Joshi 2008). **Chemistry**: Thallus, apothecial disc and epihymenium K+ purple, KC–, C–, Pd–: parietin present in TLC. **Ecology and distribution**: This saxicolous species grows between altitudes of 2,100–3,200 m and has restricted distribution in Uttarakhand.

**Representative specimens examined**: Uttarakhand, Bageshwar district, Khati, alt. 2,210 m, on rock, 10.05.2007, S. Joshi & Y. Joshi, LWG-07-008915; Nainital district, Draw Paul area, alt. 2,000 m, on rock, 07.12.2009, H. Kholia, LWG-09-014806; Pithoragarh district, Naher Devi to Mapang, Milam Glacier, alt. 2,705–3,160 m, on rock, 19.10.2007, S. Joshi, LWG-07-010498.

## Athallia Arup, Frödén et Søchting

Type: Athallia holocarpa (Hoffm.) Arup, Frödén et Søchting

The genus *Athallia* includes nine species in the world, of which six are known from India (Arup *et al.* 2013).

1	Thallus saxicolous	2
_	Thallus corticolous	3
2	Ascospores 6–8(–9) μm wide	A. holocarpa
_	Ascospores 4.5–6 µm wide	A. vitellinula
3	Asci usually 12–16-spored	A. cerinella
_	Asci 8-spored	4
4	Thallus golden yellow, continuous to areolate, hypothe globules	cium without oil <i>A. alnetorum</i>
_	Thallus grey to greyish white	5
5	Apothecia small, 0.1–0.5 mm in diam., parathecium wide	e A. cerinelloides
_	Apothecia larger, 0.5-1.2 mm in diam., parathecium nat	rrow and strong-

A. pyracea

ly suppressed

*Athallia alnetorum* (Giralt, Nimis et Poelt) Arup, Frödén et Søchting, Nordic J. Bot. 31(1): 36 (2013). – This species is characterised by numerous apothecia, ellipsoid to broadly ellipsoid, ovoid to globose or mischoblastia type ascospores,  $11-12 \times 5-7 \mu m$  (Awasthi 1991). **Chemistry**: Thallus, apothecial disc and epihymenium K+ purple, KC–, C–, Pd–: parietin present in TLC. **Ecology and distribution**: Corticolous species growing on bark of *Cedrus* and *Abies* between elevations of 2,000–2,800 m in Himachal Pradesh.

**Representative specimens examined**: Himachal Pradesh, Chamba district, Chamba, around the Joth, alt. 2,000–2,350 m, on *Cedrus* bark, 17.05.2001, D. K. Upreti & S. Nayaka, LWG-01-75556. – Uttarakhand, Uttarkashi district, Govind Wildlife Sanctuary, en route to Devkyara, near bridge of Supin and Obra Ghat, alt. 2,065 m, on rock, 20.10.2016, S. Nayaka, LWG-16-030814.

*Athallia cerinella* (Nyl.) Arup, Frödén et Søchting, Nordic J. Bot. 31(1): 36 (2013). – Thallus poorly developed, apothecia densely aggregated, firmly appressed, *ca* 0.1–0.5 mm in diam.; asci 12–16-spored, ascospores ellipsoid to broadly ellipsoid,  $8.5–13 \times 5–7 \mu m$ , septa 3–5  $\mu m$  wide. **Chemistry**: Thallus K–, KC–, C–, Pd–: apothecial disc and epihymenium K+ purple: parietin present in TLC. **Ecology and distribution**: It grows on fallen twigs in alpine regions of Uttarakhand at an elevation of 3,710 m in association with *Caloplaca cerina* and *Candelariella vitellina*.

**Representative specimen examined**: Uttarakhand, Uttarkashi district, Gomukh area, right bank, alt. 3,810 m, on twigs, 03.07.1976, D. D. Awasthi & S. R. Singh, LWG-AWAS-8413.

*Athallia cerinelloides* (Erichsen) Arup, Frödén et Søchting, Nordic J. Bot. 31(1): 36 (2013). – This species is characterised by greyish white thallus with very small yellow to yellow-orange apothecia having concolorous or paler proper margin (Joshi 2008). **Chemistry**: Thallus K–, KC–, C–, Pd–: apothecial disc and epihymenium K+ purple: parietin present in TLC. **Ecology and distribution**: Corticolous species, distributed between altitudes of 1,900–2,700 m in temperate regions of Jammu & Kashmir, Mizorum and Uttarakhand states.

**Representative specimens examined**: Jammu & Kashmir, Anantnag district, Pahalgam Baltal, alt. 2,700 m, on bark, 29.08.1982, A. Singh & D. K. Upreti, LWG-13939. – Uttarakhand, Chamoli district, Malari area, alt. 3,300 m, on coniferous bark, 23.09.2006, S. Rawat, LWG-06-52214.

*Athallia holocarpa* (Hoffm.) Arup, Frödén et Søchting, Nordic J. Bot. 31(1): 36 (2013). – Thallus crustose, indistinct or badly developed, apothecia lecanorine to zeorine, disc yellowish to slightly reddish orange; ascospores 9–16 × 6–8 μm, septum to 2–5 μm wide. **Chemistry**: Thallus, apothecial disc and epihymenium K+ purple, KC–, C–, Pd–: parietin present in TLC. **Ecology and distribution**: Saxicolous species growing along with species of *Aspicilia, Caloplaca, Porpidia, Rusavskia, Staurothele* and *Verrucaria* in temperate to subalpine region of Uttarakhand.

**Representative specimens examined**: Uttarakhand, Bageshwar district, Pindari Glacier; Khati, near temple, alt. 2,210 m, on rock, 11.05.2007, Y. Joshi & S. Joshi LWG-07-010307;

Pithoragarh district, Munsiyari, alt. 2,500 m, on rock, 16.11.2006, Y. Joshi & R. Bajpai, LWG-06-006234; Uttarkashi district, Gomukh area, right bank, alt. 3,840 m, on rock, 02.07.1976, D. D. Awasthi & S. R. Singh, LWG-AWAS-8385.

*Athallia pyracea* (Ach.) Arup, Frödén et Søchting, Nordic J. Bot. 31(1): 36 (2013). – It is characterised by scurfy-furfuraceous or finely granular to endoxylic whitish grey thallus with numerous conspicuous yellow to yellow-orange apothecial disc surrounded by concolorous proper margin (Joshi 2008). **Chemistry**: Thallus K–, KC–, C–, Pd–; apothecial disc and epihymenium K+ purple, KC–, C–, Pd–: emodin, parietin, xanthorin, fallacinal present in TLC. **Ecology and distribution**: Corticolous species, distributed between the altitudes of 1,650–2,100 m in Himachal Pradesh, Jammu & Kashmir and Uttarakhand.

**Representative specimens examined**: Uttarakhand, Champawat district, Dividhura, alt. 1,700 m, on *Quercus* bark, 28.11.2010, G. K. Mishra, LWG-10-015381; Near Guest House Champawat, alt. 1,615 m, on bark, 27.11.2010, G. K. Mishra, LWG-10-015377.

*Athallia vitellinula* (Nyl.) Arup, Frödén et Søchting, Nordic J. Bot. 31(1): 37 (2013). – Apothecia yellowish to orange, lecanorine, 0.3–1.5 mm diam., disc yellow, sessile, ascospores 9–11 × 4–7 μm. **Chemistry**: Thallus K–, KC–, C–, Pd–; apothecial disc and epihymenium K+ purple: parietin present in TLC. **Ecology and distribution**: The species is only known to be corticolous and growing in tropical and temperate regions in Madhya Pradesh, Manipur, Tamil Nadu and Uttarakhand. **Taxonomic notes**: Previously, saxicolous specimens of *Athallia holocarpa-pyracea* complex were usually included in *A. vitellinula*. However, the type specimen of *A. vitellinula* is from bark of *Alnus* tree and differs in having narrower ascospores. All Indian specimens of this species need thorough revision.

**Representative specimens examined**: Uttarakhand, Chamoli district, Badrinath Mana village, on rocks, 21.06.2005, V. Shukla & Y. Joshi, LWG-05-004945, LWG-05-004947, LWG-05-005262, LWG-05-005263; 0.5 km from Malari, on the way to Niti, alt. 3,086 m, on rock, 19.08.2007, D. K. Upreti & S. Nayaka, LWG-07-011222.

#### Blastenia A. Massal.

Type: Blastenia ferruginea (Huds.) A. Massal.

*Blastenia* is a cosmopolitan genus represented by 10 species in the world (Arup *et al.* 2013), of which two species are known from India.

- 1 Thallus pale to dark grey, isidiate, apothecia absent *B. herbidella*
- Thallus grey, isidia absent, apothecia present and ferrugineus

B. ferruginea

Blastenia ferruginea (Huds.) A. Massal., Atti Inst. Veneto Sci. Lett., ed Arti, Sér. 2, 3(3): 102 (1852). – The species is mainly characterised by grey

thallus, ferrugineus apothecial disc lacking thalline margin, elongated hyphal cells in parathecium and amphithecium without algae (Joshi 2008). **Chemis-try**: Thallus K–, KC–, C–, Pd–; apothecial disc and epihymenium K+ purple: parietin present in TLC. **Ecology and distribution**: Corticolous species growing with *Flavoplaca granulosa*, *Opeltia flavorubescens*, *Lecanora* and *Pertusaria* spp. in tropical and temperate regions of Arunachal Pradesh, Himachal Pradesh, Karnataka, Maharashtra, Tamil Nadu and Uttarakhand.

**Representative specimens examined**: Himachal Pradesh, Kullu district, Great Himalayan National Park, Gusaini to Ropa, 1,700–1,800 m, on bark, 04.09.1999, D. K. Upreti, LWG-99-52618; Shimla district, Theog, 3 km towards Chailla, alt. 2,510 m, on *Pinus*, 09.05.2002, S. Nayaka & R. Srivastava, LWG-02-79023. – Uttarakhand, Champawat district, 7 km from Mayawati Lohaghat, on bark, 29.10.2009, D. K. Upreti, LWG-09-012496; Near Guest House Champawat, alt. 1,600 m, on bark, 26.11.2010, G. K. Mishra, LWG-10-015224; Devidhura, alt. 1,750 m, on bark, 28.11.2010, G. K. Mishra, LWG-10-015379; Pithoragarh district, Barkot to Madkot, on bark, 01.11.2009, D. K. Upreti & G. K. Mishra, LWG-09-012129, LWG-09-012403. – West Bengal, Sundarbans Biosphere Reserve, Saptamukhi forest, on *Excoecaria agallocha* bark, 18.03.2002, M. Jagadeesh Ram, ASSAM-12217.

*Blastenia herbidella* (Arnold) Servít, Hedwigia 74(2): 148 (1934). – The species is characterised by ± continuous, pale to dark grey thallus, rarely in part with a green or yellowish orange tinge, isidia numerous and crowded, simple or coralloid, whitish grey with brownish tips (Joshi 2008). **Chemistry**: Thallus and isidia K±, KC–, C–, Pd–: parietin present in TLC. **Ecology and distribution**: Corticolous species with restricted distribution in Odisha (Orissa).

**Representative specimens examined**: Orissa, Ganjam district, on the way to Seranga, on bark, 03.03.1986, D. D. Awasthi, G. Awasthi, R. Mathur & P. Srivastava, LWG-LWU-86-140.

# Calogaya Arup, Frödén et Søchting

Type: Caloplaca biatorina (A. Massal.) Arup, Frödén et Søchting

The genus *Calogaya* is represented by 16 species in the world, of which three species are known from India (Vondrák *et al.* 2018).

- 1 Thallus yellow-orange, placodioid, soredia present, apothecial disc darker orange than thallus, flat *C. decipiens*
- Thallus yellowish orange, lobulate, soredia absent, apothecial disc deep red to reddish brown or dark orange, flat to subconcave
   2
- 2 It grows in cold desert area at high elevation, apothecial disc deep red to reddish brown and the septa of this species is narrow and is 1/4 of the length of the ascospore *C. biatorina*
- It grows in temperate parts of the country, apothecial disc dark orange and having wider ascospore septa, at best, measuring of the length of the ascospore
   *C. saxicola*

*Calogaya biatorina* (A. Massal.) Arup, Frödén et Søchting, Nordic J. Bot. 31(1): 38 (2013). – The species is mainly characterised by yellowish orange lobate thallus, apothecia scattered, disc deep red to reddish brown, flat to subconvex, ascospores, broadly ellipsoid to subglobose to globose, 8–17 × 4–10 µm and narrow ascospore isthmus (Joshi 2008). **Chemistry**: Thallus and apothecial disc K+ purple, KC–, C–, Pd–: parietin present in TLC. **Ecology and distribution**: Saxicolous species growing on calcareous and non-calcareous rocks in association with *Acarospora, Aspicilia, Candelariella, Diploschistes, Lecanora* and *Rusavskia* spp. between elevations of 3,000–3,800 m in Himachal Pradesh and Jammu & Kashmir.

**Representative specimens examined**: Himachal Pradesh, Kangra district, Po village, on rock, 24.07.1952, O. A. Höeg, LWG-AWAS-1556; Kaze, alt. 3,600 m, on rock, 09.08.1952, O. A. Höeg, LWG-AWAS-1654; Pin river valley left bank, about 1 mile above Sillung village, alt. 3,600 m, on boulders, 31.07.1952, O. A. Höeg, LWG-AWAS-1590.

*Calogaya decipiens* (Arnold) Arup, Frödén et Søchting, Nordic J. Bot. 31(1): 38 (2013). – It is the most variable species characterised by a placodioid, uniformly orange-yellow, contiguous thallus with uniformly coloured ± pruinose convex lobes which are broadened at the tips, bulbate areoles in the centre and soredia originating from underside of lobe tips (Joshi 2008). **Chemistry**: Thallus and soredia K+ purple, KC–, C–, Pd–: parietin and unknown yellow-orange spot at Rf 6 present in TLC. **Ecology and distribution**: Saxicolous species growing on siliceous and non-calcareous rocks in temperate and tropical regions of Jammu & Kashmir, Madhya Pradesh, Maharashtra, Rajasthan and Uttarakhand.

**Representative specimens examined**: Jammu & Kashmir, Leh district, Rumtsey, alt. 4,900 m, on rocks, 05.08.2003, D. K. Upreti & S. Chatterjee, LWG-03-001787. – Madhya Pradesh, Dhar district, Lat ki Masjid, on rocks, 19.01.2007, Y. Joshi & R. Bajpai, LWG-07-007414, LWG-07-007409. – Maharashtra, Pune city, in hill, opposite NCL, alt. 560 m, on rock, 27.03.2005, S. Nayaka, LWG-05-001871. – Rajasthan, Sirohi district, Mt Abu, alt. 1,200–1,300 m, on rocks, 15.09.1985, D. D. Awasthi & G. Awasthi, LWG-LWU-85-39.

*Calogaya saxicola* (Hoffm.) Vondrák, Lichenologist 48(3): 178 (2016). – This species is mainly characterised by yellowish orange lobate thallus having wide ascospore isthmus (Joshi 2008). **Chemistry**: Thallus, apothecial disc and epihymenium K+ purple, KC–, C–, Pd–: parietin present in TLC. **Ecology and distribution**: Saxicolous species, distributed in temperate to subalpine regions of Himachal Pradesh, Jammu & Kashmir, Madhya Pradesh and Uttarakhand.

**Representative specimens examined**: Himachal Pradesh, Kangra district, Pin valley, left bank, one mile above Sibung village, alt. 3,600 m, on rock, O. A. Höeg, LWG-AWAS-1586. – Jammu & Kashmir, Anantnag district, Phalgam, Baltal, alt. 2,700 m, on rock, 29.08.1982, A. Singh & D. K. Upreti, LWG-13921. – Uttarakhand, Bageshwar district, near Phurkia bungalow, alt. 3,300 m, on vertical side of stone boulder, 10.06.1970, D. D. Awasthi, LWG-AWAS-7659, LWG-AWAS-7660; Chamoli district, 10 km from Gamsali, on the way to Niti, alt. 3,300 m, on rocks, 20.08.2007, D. K. Upreti & S. Nayaka, LWG-07-011219.

## Caloplaca Th. Fr.

Type: Caloplaca cerina (Ehrh. ex Hedw.) Th. Fr.

More than 1,000 species of *Caloplaca* have been reported from all parts of the world (Søchting and Lutzoni 2003), while 50 species are widely distributed in subtropical and temperate regions of India (Joshi 2008, Singh and Sinha 2010 and in the present paper). Based on molecular data the position of only 7 species in the *Caloplaca cerina* (i.e. *Caloplaca* s. str.) branch is hitherto confirmed, while the other species are members of the other groups and their status within the Teloschistaceae is still waiting for confirmation with the application of molecular markers.

1	Thallus terricolous	2
_	Thallus corticolous or saxicolous	6
2	Apothecial disc yellowish brown to orange, proper margin absent	3
_	Apothecial disc orange brownish black to black, proper margin prese	nt 4
3	Disc yellow to olivaceous green, concave to flat <i>C. stillicidic</i>	orum
-	Disc orange to brown, flat to convex or sometime pruinose <i>C. cerina</i> var. <i>musce</i>	orum
4	Thallus sorediateC. heteros	pora
_	Thallus without soredia	5
5	Thallus whitish grey, apothecial disc yellow, ascospores $14-21 \times 7-11$ <i>C. fulvol</i>	
-	Thallus grey, apothecial disc brownish to black, ascospores $12-18 \times 6-10$ C. m	•
6	Thallus corticolous	7
_	Thallus saxicolous	22
7	Thallus sorediate or isidiate	8
-	Thallus without soredia or isidia	12
8	Thallus isidiate	9
-	Thallus sorediate	10
9	Thallus reddish orange, true isidia presentC. kashmire	ensis
_	Thallus bright yellow, membranaceous at the beginning, isidia- more or less branched blastidia present <i>C. malae</i>	

10	Soredia medullary origin	C. phloginopsis
-	Soredia arising marginally	11
11	Thallus dark, continuous, soralia isolated or often con reddish or brownish orange; apothecia brownish, po fund in warm temperate climate	
-	Thallus distinctly grey, corticolous, with numerous apo	
		C. atrosanguinea
12	Ascospores trilocular	13
-	Ascospores polaribilocular	16
13	Ascospores 22–25 × 11–12 $\mu$ m	C. homologa
-	Ascospores 8–20 × 6–11 μm	14
14	Disc yellowish to orange or dark yellow	C. crocea
-	Disc reddish to brown	15
15	Apothecial disc concave or sometime plane, thalline ma	argin thick <i>C. triloculans</i>
_	Apothecial disc plane to concave, thalline margin thin	C. jatolensis
16	Apothecial disc rust brownish to brown to black	17
-	Apothecial disc different colour yellow-orange or pale dish	e reddish to red- 19
17	Growing on small twigs in subalpine belt, apothecia of a type, very small 0.2–0.3 mm diam.	Lecanora subfusca- <b>C. rinodinopsis</b>
-	Growing on other substrata, apothecia usually larger type	and of another 18
18	Apothecial disc plane to convex, ascospores 25–30 × 12-	-16 μm <i>C. brebissonii</i>
-	Apothecial disc flat to subconvex, as cospores 9–11 × 4–7	<sup>7</sup> μm <b>C. himalayana</b>
19	Thallus whitish grey to brownish, prothallus present or	absent 20
-	Thallus verrucose and yellowish to orange, prothallus b	oluish grey <i>C. haematites</i>
20	Thallus UV+ yellow orange, amphithecium with pale	e brown crystals

confined in the upper region, ascospores  $20-25 \times 13-18 \,\mu\text{m}$  *C. indica* 

326

_	Thallus UV–, amphithecium without crystals, ascospores different size 21
21	Apothecia biatorine, disc yellow to brownish or pale reddish, margin ex- cluded <i>C. encephalarti</i>
-	Apothecia lecanorine or sometime subbiatorine, disc reddish to brownish <i>C. cerina</i>
22	Thallus sorediate or isidiate23
-	Thallus without soredia or isidia26
23	Thallus isidiateC. subbassiae
_	Thallus sorediate24
24	Thallus distinctly lobate at margin, centrally areolate <i>C. cirrochroopsis</i>
_	Thallus without lobes or indistinct lobes25
25	Thallus yellow to brownish yellow, soredia crateriform <i>C. cupulifera</i>
_	Thallus grey to whitish grey to olivaceous brown <i>C. abuensis</i>
26	Thallus pale yellow to yellow-orange or brownish orange27
-	Thallus whitish-greyish to white or bluish grey, grey to olive35
27	Thallus indistinct28
_	Thallus distinct32
28	Thallus poorly developed, parasite on saxicolous <i>Aspicilia</i> species <i>C. insularis</i>
_	Thallus usually well developed, not parasitic29
29	As cospores larger, $9-15 \times 5-10 \ \mu m$ 30
-	As cospores smaller, $6-8 \times 1-5 \ \mu m$ <i>C. fraudans</i>
30	Apothecia biatorine, disc carneous brown, oil globules absent C. handelii
-	Apothecia zeorine, disc yellow to orange to reddish orange, oil globules present 31
31	Apothecial disc round to ± angular, yellow to orange to reddish orange, flat to convex, paraphyses simple to moniliform <i>C. lithophila</i>
-	Apothecial disc angular to ± rounded, orange-brownish, flat to slightly concave, paraphyses furcate to anastomosed <i>C. pachycheila</i>

32	Thallus compact, rosette-like, continuous or areolate, with ner peripheral zone and much thicker central portions	well distinct thin- <i>C. rajasthanica</i>
_	Thallus with another combination of characters	33
33	Thallus containing gyrophoric acid (C+ red, KC+ red)	C. gyrophorica
_	Thallus containing other lichen substance	34
34	Thallus distinctly squamulose	C. irrubescens
-	Thallus crustose to areolate	C. ruderum
35	Thallus whitish grey to brown	C. subdolosa
_	Thallus olivaceous grey or brownish grey	36
36	Thallus indistinct to areolate	37
_	Thallus areolate to squamulose	41
37	Apothecial disc black	38
_	Apothecial disc brown or orange-yellowish	39
38	Ascospores 10–14 × 5–7 $\mu$ m	C. festivella
-	Ascospores 9–11 × 4–5 $\mu$ m	C. leptozona
39	Prothallus black coloured, thalline margin dark grey	C. aractina
-	Prothallus absent, thalline margin persistent	40
40	Ascospores oblong, 11–13 × 2–4 $\mu$ m	C. leptopisma
_	Ascospores ellipsoid to ± sickle shaped, 5–12 $\times$ 1–3 $\mu m$	C. tropica
41	Medulla yellow	C. lypera
-	Medulla white	42
42	Thallus UV+ yellow	C. subleptozona
-	Thallus UV–	43
43	Ascospores longer, 15–18 × 9–11 $\mu$ m	C. diphyodes
-	Ascospores small, 10–15 × 6–9 $\mu$ m	44
44	Thallus growing on sea coast region	C. litoricola
-	Thallus growing on main inland area	45
45	Disc orange-red or orange-brown	46
-	Disc of different colour	47

46	Apothecia numerous, disc plane to concave, ascospores	s 13–17 × 6–8 μm,
	found on temperate to subalpine region	C. ochroplaca

- Apothecia scattered, disc flat to slightly concave, ascospores 10–13 × 5–7 μm, found in tropical regions only
   *C. pellodella*
- 47 Disc brownish black to black
- Disc reddish brown, thallus rimose-areolate to ± subsquamulose, amphithecium without alga
   C. poliotera
- 48 Prothallus present
- Prothallus absent *C. conciliascens*
- 49 Thallus rimose-areolate, apothecia dark brown to black sessile C. orissensis
- Thallus whitish areolate to squamulose, apothecia black immersed to sessile
   50
- 50 Hypothecium without oil globules, parathecium of elongated hyphal cells, conidia sickle shaped, epihymenium K+ violet *C. transcaspica*
- Hypothecium with oil globules, parathecium of isodiametric cells, conidia bacilliform, epihymenium K+ purple
   *C. pseudisteroides*

*Caloplaca abuensis* Y. Joshi et Upreti, Nova Hedwigia 86(1–2): 261 (2008). – This species is characterised by a rimose-areolate, yellowish orange thallus with whitish globose blisters, which develop into soredia (Joshi 2008). **Chemistry**: Thallus, apothecial disc and epihymenium K+ purple, KC–, C–, Pd–: parietin and olive-green spot at Rf class 4 present in TLC. **Ecology and distribution**: This species is saxicolous and grows on non-calcareous rocks. It has been found between altitudes of 1,100–2,100 m in temperate regions of Rajasthan and Uttarakhand.

**Representative specimens examined**: Rajasthan, Sirohi district, Mt Abu, Honeymoon Point, alt. 1,350 m, on rock, 10.01.1978, S. R. Singh, LWG-LWU-78.138. – Uttarakhand, Champawat district, Gurauli, alt. 1,600 m, on rock, 28.11.2010, G. K. Mishra, LWG-10-015234.

*Caloplaca aractina* (Fr.) Häyrén\*, Landveg. Flor. Meeresfels. Tvärminne, p. 152 (1914). – The species is characterised by the crustose, cracked-areolate and often delimited by a black prothallus, upper surface grey to brownish; apothecia 0.4–1.0 mm, sessile, disc dark orange-brown, densely orange pruinose, with a persistent, thick, dark grey thalline margin (Singh 1981). **Chemistry**: Thallus K–, KC–, C–, Pd–; apothecial disc and epihymenium K+ purple: parietin present in TLC. **Ecology and distribution**: Saxicolous species reported from Manipur (Singh 1981).

48

49

<sup>\*</sup> It is currently shown that this species is a member of the genus Pyrenodesmia.

*Caloplaca atrosanguinea* (G. Merr.) I. M. Lamb, Ann. Rep. Nat. Mus. Canada 132: 305 (1954). – The species is characterised by ± *Mischoblastia*-type ascospores and K+ strong reddish purple turning blue epihymenium brownish black apothecial disc and pale grey thallus (Joshi 2008). **Chemistry**: Thallus, soredia and apothecial disc K–, C–, Pd–; epihymenium and margin K+ strong reddish purple then turning blue: no lichen substance present in TLC. **Ecology and distribution**: Corticolous species, distributed between elevations of 1,050–1,320 m in tropical regions of Madhya Pradesh.

**Representative specimens examined**: Madhya Pradesh, Dindori district, around Karangia forest rest house, alt. 1,320 m, on *Pongammia* sp. tree trunk, 05.07.2005, D. K. Upreti, S. Nayaka & Satya, LWG-05-005534; Hoshangabad district, Pachmarhi, on the way to Piparia, alt. 1,050 m, on bark, 28.01.1973, S. R. Singh, LWG-LWU-73.189.

*Caloplaca aureosora* Poelt et Hinter., Bibl. Lichenol. 50: 81 (1993). – The species is characterised by thin, crustose and granular thallus, with yellow or reddish yellow blastidia, rare apothecia, ascospores  $10-15 \times 5-10 \mu m$ , with distinct  $4.5 \times 6.5 \mu m$  wide ascospore septum (Awasthi 1991). **Chemistry**: Thallus K–, KC–, C–, Pd–; apothecial disc and epihymenium K+ purple: parietin present in TLC. **Ecology and distribution**: Corticolous species, found at an altitude of 2,833 m in Uttarakhand.

**Representative specimen examined**: Uttarakhand, Dehra Dun district, Mussoorie/ Chakrata Hills, on the way to Deoban, alt. 2,833 m, on bark, 22.06.1976, D. D. Awasthi & M. Joshi, LWG-LWU-76.54.

*Caloplaca brebissonii* (Fée) J. Sant. ex Hafellner et Poelt, J. Hattori Bot. Lab. 46: 18 (1979). – It is characterised by biatorine apothecia with rust brown, plane to convex, epruinose disc, with obtuse to excluded margin, and 25–30 × 12–16  $\mu$ m ascospores (Awasthi 1991). **Chemistry**: Thallus K–, KC–, C–, Pd–; apothecial disc and epihymenium K+ purple: parietin present in TLC. **Ecology and distribution**: Corticolous species, found only restrictedly in Jammu & Kashmir (Awasthi 1991).

**Representative specimen examined**: Jammu & Kashmir, Udhampur district, Patnitop, Sanasar area, 11 km away, alt. 2,500 m, on tree trunk, 10.12.2005, M. Sheikh, LWG-05-006681.

*Caloplaca cerina* (Hedw.) Th. Fr., Nova Acta Regiae Soc. Sci. Upsal., ser. 3, 3: 218 (1861). – The species is characterised by flexuose apothecia with yellow to brownish orange disc, concave when young, surrounded by a distinctive, persistent, grey, smooth to crenulate thalline exciple (Joshi 2008). **Chemistry**: Thallus K–, KC–, C–, Pd–; apothecial disc and epihymenium K+ purple: parietin present in TLC. **Ecology and distribution**: Corticolous species growing on walnut and brimji bark with *Caloplaca, Candelaria, Lecanora, Phaeophyscia, Physcia* and *Xanthoria* spp., between elevations of 1,500–1,850 m in Jammu & Kashmir, Manipur, Tamil Nadu and Uttarakhand.

Representative specimens examined: Jammu & Kashmir, Srinagar district, Harwan, Dachigam National Park, alt. 1,740 m, on trunk of *Juglans regia*, 03.08.2005, M. Sheikh,

LWG-05-006693. – Tamil Nadu, Chennai, Elli border, Siruvani Hills, alt. 950 m, on bark, 05.07.1998, G. N. Hariharan & Balaji, MSSRF-CC16.

*Caloplaca cerina* var. *muscorum* (A. Massal.) Jatta, Syll. Lich. Ital., p. 254 (1900). – This variety grows along with moss, apothecia round, 0.4–1.2(–2.0) mm in diam., flat to convex, orange to orange-brown, proper margin absent, thalline margin thin to moderate, smooth to ± crenate, disc flush, concolorous with thallus, ± pruinose (Joshi 2008). **Chemistry**: Thallus K–, KC–, C–, Pd–; apothecial disc and epihymenium K+ purple: parietin present in TLC. **Ecology and distribution**: Muscicolous species, growing in association with *Toninia* at an altitude of 1,800 m, restrictedly in Jammu & Kashmir.

**Representative specimen examined**: Jammu & Kashmir, Srinagar district, Shankaracharya Hill, near temple, alt. 1,800 m, on soil, 03.11.1953, D. D. Awasthi, LWG-AWAS-2640A.

*Caloplaca cirrochroopsis* Poelt et Hinter., Bibl. Lichenol. 50: 108 (1993). – This species is characterised by placodioid, orange coloured, closely appressed thallus of radiating lobes (0.3–1.0 × 0.2–0.4 mm) with flattened tips, crateriform soralia having yellow-orange granular soredia (Joshi 2008). **Chemistry**: Thallus and soredia K+ purple, C–, KC–, Pd–, I–: parietin and olive spot at Rf 3 present in TLC. **Ecology and distribution**: The species is mostly saxicolous, growing on non-calcareous rocks between altitudes of 750–2,300 m in Uttarakhand.

**Representative specimens examined**: Uttarakhand, Chamoli district, between Bagrigad to Debal, on rock, A. Singh, LWG-90337; Pauri district, Srinagar, Government Inter College, on rock, 18.06.2005, V. Shukla & Y. Joshi, LWG-05-005251, LWG-05-005254; Pithoragarh district, Gori-Ganga Catchment, East Ghandhura, alt. 1,600–2,000 m, on rock, 03.10.2002, V. Pant, LWG-02-000872; Thali, alt. 2,300 m, on rock, 06.06.2000, V. Pant, LWG-02-67548.

*Caloplaca conciliascens* (Nyl.) Zahlbr., Cat. Lich. Univ. 7: 109 (1931). – The species is characterised by smooth, areolate, ash-grey, K+ yellow thallus, brownish red to brownish black apothecial disc, black thalline margin, parathecium of oval to elongated cells, amphithecium without algae, ascospores 8–12 × 3–6 µm, numerous pycnidia and blackish brown to black ostiole (Joshi 2008). **Chemistry**: Thallus K+ yellow, C–, Pd–, cN+ violet; apothecial disc K– and epihymenium K+ violet: atranorin present in TLC. **Ecology and distribution**: Saxicolous species growing on non-calcareous rocks along with *Peltula* and *Endocarpon* spp. in tropical regions at an altitude of 500 m in Uttar Pradesh.

**Representative specimen examined**: Uttar Pradesh, Mirzapur district, Kotwa, Wyndhom falls, 14 km from Mirzapur city, alt. *ca* 500 m, on rocks, 05.02.1980, D. K. Upreti & U. C. Misra, LWG-80-647.

*Caloplaca crocea* (Kremp.) Hafellner et Poelt, J. Hattori Bot. Lab. 46: 19 (1979). – The species is characterised by a continuous to subareolate, smooth, thin, membranous, whitish grey, UV+ cream-yellow, K– thallus, yellow to yellowish orange apothecial disc, persistent thalline margin, parathecium of radiating elongated hyphal cells, amphithecium with algae, outer surface with hyaline crystals and trilocular ascospores with middle locule of similar size

as polar locules (Joshi 2008). **Chemistry**: Thallus UV+ orange; apothecial disc and epihymenium K+ purple, KC–, C–, Pd–: parietin present in TLC. **Ecology and distribution**: Corticolous species with narrow distribution in Tamil Nadu at an altitude of 1,100 m.

**Representative specimen examined**: Tamil Nadu, Chennai district, Pulmedu, Siruvani Hills, alt. 1,100 m, on bark, 18.11.1996, G. N. Hariharan & Balaji, MSSRF-CC9.

*Caloplaca cupulifera* (Vain.) Zahlbr., Cat. Lich. Univ. 7: 226 (1931). – It is readily distinguished by a yellowish orange areolate thallus, with slightly lobed marginal areoles, laminal, crateriform eroding soralia having yellowish soredia (Joshi 2008). **Chemistry**: Thallus K+ purple, KC–, C–, Pd–: parietin present in TLC. **Ecology and distribution**: A most widely distributed saxicolous species in India growing on both calcareous and non-calcareous rocks in moist and dry habitats of tropical to temperate regions in Andhra Pradesh, Bihar, Jharkhand, Himachal Pradesh, Madhya Pradesh, Orissa, Rajasthan, Tamil Nadu, Uttarakhand, Uttar Pradesh and West Bengal.

Representative specimens examined: Andhra Pradesh, Vishakhapatnam, near Tyada, 70 km from Vishakhapatnam, 08.03.1986, D. D. Awasthi, G. Awasthi, R. Mathur & P. Srivastava, LWG-LWU-86.277. - Bihar, Singh Bhoom (East) district, around Jaduguda Uranium Mines, on rock, 16.08.1997, S. Chatterjee, LWG-L69782. - Himachal Pradesh, Kullu district, Parbati river valley, Bhandag, 3 miles up from Pulga, alt. 3,150 m, on rocks, 21.06.1975, D. D. Awasthi & K. Dange, LWG-LWU-75.245. - Madhya Pradesh, Katni district, Bahoriband, on exposed siliceous rock, 22.02.2009, G. K. Mishra & S. Mohabe, LWG-09-010601, LWG-09-010604; Rewa district, Govindgarh, Chhuiyaghati, on exposed siliceous rock, 18.02.2009, G. K. Mishra & S. Mohabe, LWG-09-010652/A; Satna district, Maihar, near Sardadevi temple, 46 km from Satna, on rock, 04.12.2009, S. Mohabe & G. K. Mishra, LWG-09-012838/A; Panna district, Badorshiha near diamond mine, on exposed rock, 06.12.2009, S. Mohabe & G. K. Mishra, LWG-09-012889/A; Sidhi district, Bargawan, on siliceous rock, 15.09.2010, S. Mohabe & G. K. Mishra, LWG-10-013352. – Orissa, Puri district, Khandgiri, near Bhubaneshwar, on rock, 27.02.1986, D. D. Awasthi, G. Awasthi, R. Mathur & P. Srivastava, LWG-LWU-86.017. - Rajasthan, Sirohi district, Mt Abu, Honeymoon Point, 10.01.1978, S. R. Singh, LWG-LWU-78.105. - Tamil Nadu, Kalkotti, Siruvani Hills, alt. 450 m, on rocks, 26.06.1997, G. N. Hariharan, MSSRF-CS1. - Uttar Pradesh, Mahoba district, Mahoba, Bukhra Pahar, on exposed sandstone, 05.12.2000, D. K. Upreti, Z. H. Khan & S. Dwivedi, LWG-20-104877, LWG-20-104878. - Uttarakhand, Bageshwar district, Pindari Glacier; Loharkhet, on rock, 09.05.2007, Y. Joshi & S. Joshi, LWG-07-010100; Pithoragarh district, Munsiyari to Lilam, Milam glacier, alt. 1,800–2,250 m, on rock, 16.10.2007, S. Joshi, LWG-07-010547.

*Caloplaca diphyodes* (Nyl.) Jatta\*, Syll. Lich. Ital., p. 259 (1900). – This species is distinguished by rimulose to effuse thallus, dark brown apothecia with entire margin, ovoid ascospores,  $15-18 \times 9-11 \mu m$  (Awasthi 1991). Chemistry: Thallus K+ purple, KC–, C–, Pd–: parietin present in TLC. Ecology and distribution: It grows on rock at an altitude of 2,700 m and has a restricted distribution in Jammu & Kashmir (Awasthi 1991). Taxonomic note:

<sup>\*</sup> It is currently shown that this species is a member of the genus Pyrenodesmia.

This is a member of the *Pyrenodesmia* branch of the phylogenetic tree of the Teloschistaceae.

*Caloplaca encephalarti* (Kremp.) Zahlbr., Cat. Lich. Univ. 7: 115 (1930) [1931]. – This species is distinct by the biatorine apothecia, yellow-brown to pale reddish apothecial disc, excluded margin and  $8-12 \times 4.5-6.5 \mu m$  ascospores (Awasthi 1991). Chemistry: Thallus K+ purple, KC–, C–, Pd–: parietin present in TLC. Ecology and distribution: Corticolous species from West Bengal (Awasthi 1991).

*Caloplaca festivella* (Nyl.) Kieff., Bull. Soc. Hist. Nat. Metz 19: 66 (1895). – This species is characterised by the dark grey to bluish grey thallus, black prothallus, partly ferrugineus to blackish apothecia, with irregularly black margin, 10–14 × 5–7 μm ascospores. The description and distribution of this species is based on published literature (Awasthi 1991). **Chemistry**: Thallus K+ purple, KC–, C–, Pd–: parietin present in TLC. **Ecology and distribution**: The species grows on rocks between altitudes of 500–840 m in Madhya Pradesh. **Taxonomic notes**: This is a member of the *Blastenia* branch of the phylogenetic tree of the Teloschistaceae. Current name of this species is *Blastenia festivella* (Nyl.) Vondrák, which was proposed by Vondrák *et al.* (2019).

*Caloplaca fraudans* (Th. Fr.) H. Olivier, Mém. Soc. natn. Sci. nat. Cherbourg 37: 138 (1909). – The species is characterised by pale yellowish thallus (when developed), numerous orange-brown apothecia with inflexed pale margin, oil globules in hypothecium and the narrow ascospores with thin septum (Joshi 2008). **Chemistry**: Thallus, apothecial disc and epihymenium K+ purple, C–, Pd–: parietin present in TLC. **Ecology and distribution**: Saxicolous species growing on siliceous rocks along with *Acarospora, Aspicilia, Buellia* and *Lecanora* spp. between elevations of 2,500–3,100 m in Himachal Pradesh and Uttarakhand.

**Representative specimens examined**: Himachal Pradesh, Kangra district, Mauali, E side of river, on rock, 08.07.1952, O. A. Höeg, LWG-LWU-1521. – Uttarakhand, Uttarkashi district, Gangotri, towards Kedartal, alt. 3,100 m, on rock, 08.09.2002, S. Chatterjee & P. K. Divakar, LWG-02-000407.

*Caloplaca fulvolutea* (Arnold) Jatta, Syll. Lich. Ital., p. 245 (1900). – This species is characterised by the white, granular to subgranular thallus and biatorine apothecia, ochraceous orange apothecial disc,  $14-21 \times 7-11 \mu m$  ascospores (Awasthi 1991). **Chemistry**: Thallus K+ purple, KC–, C–, Pd–: parietin present in TLC. **Ecology and distribution**: Reported from soil between altitudes of 950–2,150 m in Himachal Pradesh (Awasthi 1991).

*Caloplaca gyrophorica* Jagad. Ram, Y. Joshi et G. P. Sinha, Mycotaxon 122: 304 (2012). – It is characterised by an areolate to subsquamulose greyish brown thallus, brownish orange, lecanorine apothecia with concolorous mar-

gins, and gyrophoric acid and parietin as major chemical constituents (Joshi *et al.* 2012). **Chemistry**: Thallus K–, C+ red, KC+ red, Pd–; epihymenium K+ red, KC–, C–, Pd–: gyrophoric acid and parietin present in TLC. **Ecology and distribution**: Saxicolous species growing on exposed siliceous rocks at altitudes of *ca* 2,400 m in few localities of West Bengal. **Taxonomic notes**: This species probably belongs to the genus *Upretia*. However, this hypothesis should be checked with molecular data.

**Representative specimen examined**: West Bengal, Darjeeling district, Kalimpong subdivison, Neora Valley National Park, Aloobari, 27° 07′ 33.1″ N, 88° 42′ 55.2″ E, alt. 2,479 m, on exposed siliceous rocks, 17.05.2008, T. A. M. Jagadeesh Ram, BSA-4356 (holotype).

*Caloplaca haematites* (Chaub.) Zwackh, Flora 45: 487 (1862)\*. – This species is characterised by verruculose, orbicular thallus, grey to bluish prothallus, plane to convex, bright red apothecial disc, whitish grey, tumid, persistent margin, ovoid-elliptical, slightly curved, ascospores of  $6-9 \times 5 \mu m$  (Awasthi 1991). Chemistry: Thallus K+ purple, KC–, C–, Pd–: parietin present in TLC. Ecology and distribution: Corticolous species growing between altitudes of 1,000–2,150 m in Jammu & Kashmir (Awasthi 1991).

*Caloplaca handelii* (Zahlbr.) D. D. Awasthi, Bibl. Lichenol. 40: 2 (1991). – The species is characterised by biatorine apothecia, carneous brown disc, K+ violet epithecium, 9–15 × 6–8 µm ascospores (Singh 1981, Awasthi 1991). **Chemistry**: Thallus K+ purple, KC–, C–, Pd–: parietin present in TLC. **Ecology and distribution**: Saxicolous species reported from Manipur (Singh 1981, Awasthi 1991).

*Caloplaca heterospora* Poelt et Hinter., Bibl. Lichenol. 50: 138 (1993). – The species is characterised by yellow-orange squamulose thallus dissolved in concolorous soredia/blastidia, orange-brown apothecial disc less than or equal to 8 ascospores, which are very much variable in shape (Joshi 2008). **Chemistry**: Thallus, apothecial disc and epihymenium K+ purple, KC–, C–, Pd–: parietin present in TLC. **Ecology and distribution**: It grows on calcareous soil in Himachal Pradesh.

**Representative specimen examined**: Himachal Pradesh, Kangra district, Chandra valley, at Chatory, on soil, 18.07.1952, O. A. Höeg, LWG-AWAS-1543.

*Caloplaca himalayana* Y. Joshi et Upreti, Lichenologist 41(3): 250 (2009). – The species is characterised by yellowish thallus having ferrugineus apothecial disc (Joshi 2008). **Chemistry**: Thallus, apothecial disc and epihymenium K+ purple, KC–, C–, Pd–. Dull yellow-beige colour at Rf 7 and yellow spot between Rf 5 and 6 present in TLC. **Ecology and distribution**: It grows over dead wood between the altitude of 2,150–2,800 m in temperate regions of Himachal Pradesh and Jammu & Kashmir.

<sup>\*</sup> It is currently shown that this species is a member of the genus *Pyrenodesmia*.

**Representative specimens examined**: Himachal Pradesh, Shimla district, Narkanda, 3–4 km towards Hatu Peak, alt. 2,800 m, on dead wood, 14.05.2002, S. Nayaka & R. Srivastava, LWG-02-81522. – Jammu & Kashmir, Udhampur district, Patnitop, Tourist area, alt. 2,150 m, on dead wood, 09.12.2005, M. Sheikh, LWG-05-034675. – Uttarakhand, Champawat district, Vanlekh on the way to Champawat, alt. 1,600 m, on bark, 29.11.2010, G. K. Mishra, LWG-010-015645; Near Guest House Champawat, alt. 1,600 m, on bark, 26.11.2010, G. K. Mishra, LWG-10-015226; Nainital district, Bhotia field (near Budda Temple), alt. 2,100

*Caloplaca homologa* (Nyl.) Hellb., Bih. Kongl. Svenska Vetensk. Akad. Handl. Afd. 3 21(13): 68 (1896). – The species is characterised by white, rugulose thallus, lecanorine apothecia, entire margin, articulate paraphyses, and 22–25 × 11–12 μm ascospores (Awasthi 1991). **Chemistry**: Thallus K+ purple, KC–, C–, Pd–: parietin present in TLC. **Ecology and distribution**: Corticolous species with restricted distribution in Uttarakhand (Awasthi 1991).

m on bark, 11.12.2009, H. Kholia, LWG-09-014894.

*Caloplaca indica* Y. Joshi, Jagad. Ram et G. P. Sinha, Nat. Acad. Sci. Letters 37(6): 517 (2014). – The species is characterised by greyish, UV+ orange thallus, biatorine to lecanorine apothecia, bi- to trilocular ascospores, and an amphithecium with pale brown crystals confined in the upper region (Joshi *et al.* 2014). **Chemistry**: Thallus K–, C–, Pd–, UV+ yellow-orange; apothecial disc K–, C–, Pd–: parietin traces present in TLC. **Ecology and distribution**: Corticolous species reported from montane rainforests between altitudes of 2,306–2,344 m in Arunachal Pradesh and West Bengal. According to Joshi *et al.* (2014) the species is associated with *Arthopyrenia majuscula, Bacidia rubella, Cryptothecia stirtonii, Lecanora albella, Heterodermia diademata* and *Parmotrema thomsonii.* 

**Representative specimen examined**: Arunachal Pradesh, West Kameng district, 15 km to Sange, Doran Sange road, alt. 2,306–2,344 m, on bark, 05.03.2009, K. P. Singh & G. Swarnalatha, BSA-4979.

*Caloplaca insularis* Poelt, Planta 51: 300 (1958). – The species is characterised by indistinct thallus, sessile to  $\pm$  stipitate apothecia, thick, orange-ochraceous margin, plane apothecial disc, darker than the thallus, 11–14 × 5.5–8 µm ascospores (Awasthi 1991). **Chemistry**: Thallus K+ purple, KC–, C–, Pd–: parietin present in TLC. **Ecology and distribution**: Saxicolous species growing between altitudes of 755–1,650 m of temperate regions in Jammu & Kashmir and Uttarakhand, parasitic on *Aspicilia* spp. (Awasthi 1991).

*Caloplaca irrubescens* (Arnold) Zahlbr., Verh. zool.-bot. Ges. Wien 48: 365 (1898). – Thallus distinctly squamulose, adnate to mostly somewhat desisting, squamules yellow to reddish orange, up to 1 mm in diam., parathecium paraplectenchymatous, i.e. composed of roundish or angular cells, ascospores 10.5–15(–16) × 6–8 μm, septum 2.5–4 μm wide (Joshi 2008). **Chemistry**: Thallus K+ purple, KC–, C–, Pd–: parietin present in TLC. **Ecology and distribution**: It grows on extremely acidic siliceous rocks, temperate to warm temperate zones

of Himachal Pradesh and Uttarakhand. **Taxonomic notes**: Poelt and Hinteregger (1993) reporting this species from India mentioned that the conspecificity of the Himalayan and the European materials was not certain. This is a member of the *Squamulea* branch of the phylogenetic tree of the Teloschistaceae.

**Representative specimens examined**: Himachal Pradesh, Bilaspur district, Paniyala, alt. 500 m, on rock, 05.04.2003, D. K. Upreti, LWG-03-001920. – Madhya Pradesh, Anoopur district, Amarkantak, 3 km from Jwaleshwar, alt. 603 m, on rock, 23.03.2004, D. K. Upreti, S. Nayaka & Satya, LWG-04-002840, LWG-04-002851, LWG-04-002869. – Tamil Nadu, Palni Hills, Oothu area, alt. 1,050–1,200 m, 04.01.1970, D. D. Awasthi & K. P. Singh, LWG-LWU-70.361. – Uttarakhand, Almora district, Almora, Thapalia village, G. B. Tewari house, alt. 1,500 m, on rock, 03.05.1988, D. K. Upreti, LWG-L18397.

*Caloplaca jatolensis* Y. Joshi et Upreti, Lichenologist 40(6): 535 (2008). – This species is mainly characterised by a grey, membranous thallus, lecanorine apothecia, trilocular ascospores with a constriction in their centre, and an amphithecium with anthraquinone and hyaline crystals in the outer surface (Joshi 2008). **Chemistry**: Thallus K+ pale yellow, KC–, C–, Pd–, UV+ creamyellow; apothecial disc K–, C–, Pd–. Atranorin, grey spot at Rf 3 and UV+ ice blue spot at Rf 7 present in TLC. **Ecology and distribution**: Corticolous species growing on *Quercus semecarpifolia* bark between altitudes of 2,700–3,300 m along with *Lecanora* sp. in subalpine regions of Uttarakhand.

**Representative specimen examined**: Uttarakhand, Bageshwar district, en route to Sunderdunga Glacier, between Jatoli & Dhuniyadon, alt. 2,700–3,000 m, on bark of *Quercus*, 14.05.1995, D. K. Upreti & J. Tandon, LWG-213500 (holotype).

*Caloplaca kashmirensis* Y. Joshi et Upreti, Nova Hedwigia 86(1–2): 267 (2008). – This species is characterised by orange coralloid isidia, lecanorine apothecia and an inspersed hypothecium (Joshi 2008). **Chemistry**: Thallus, isidia, apothecial disc and epihymenium K+ purple, KC–, C–, Pd–: parietin present in TLC. **Ecology and distribution**: Corticolous species growing on mango bark at an elevation of 605 m in moist places of Jammu & Kashmir. **Taxonomic notes**: This species probably belongs to the genus *Laundonia*. However, this hypothesis should be checked with molecular data.

**Representative specimens examined**: Assam, Dima Hasao district, Dihangi, Thesiling Hower, near bus stops, 52 km from New Haflong, alt. 273 m, on bark, 01.04.2017, G. K. Mishra, LWG-17-029684; In and around circuit house, New Haflong, alt. 703 m, on bark, 02.04.2017, G. K. Mishra, LWG-17-029666. – Jammu & Kashmir, Jammu district, Surinsar, bank of Surinsar Lake, alt. 605 m, on bark of *Mangifera indica*, 04.06.2005, M. A. Sheikh & A. K. Raina, LWG-05-006607 (holotype).

*Caloplaca leptopisma* (Nyl.) Zahlbr., Cat. Lich. Univ. 7: 242 (1930). – This species is distinguished by the depressed, diffract-rimose, sublobulate thallus, and oblong ascospores, 11–13 × 4 μm (Awasthi 1991). **Chemistry**: Thallus K+ purple, KC–, C–, Pd–: parietin present in TLC. **Ecology and distribution**: Saxicolous species from the NW Himalaya region (Awasthi 1991).

*Caloplaca leptozona* (Nyl.) Zahlbr., Cat. Lich. Univ. 7: 154 (1930). – This species is distinguished by the rimose-areolate, squamulose thallus, plane, flat, brownish to reddish brown, epruinose apothecial disc, and 4–11 × 5.5 µm ascospores (Balaji and Hariharan 2005). **Chemistry**: Thallus K+ purple, KC–, C–, Pd–: parietin present in TLC. **Ecology and distribution**: The species occurs on rocks in inland areas between altitudes of 1,000–1,800 m in subtropical to temperate regions of Tamil Nadu (Balaji and Hariharan 2005).

*Caloplaca lithophila* H. Magn., Ark. Bot. 33A(1): 132 (1946). – The species is characterised by small, yellow to orange, convex apothecia with thin margins, inconspicuous yellow thallus, broad ascospores with wide septa and oil globules in top cells of the paraphyses (Joshi 2008). **Chemistry**: Thallus K–, KC–, C–, I–; apothecial disc and epihymenium K+ purple, margin K– (remaining aeruginose): parietin present in TLC. **Ecology and distribution**: Saxicolous species growing along with species of *Aspicilia, Caloplaca, Porpidia, Rusavskia, Staurothele* and *Verrucaria* in temperate to subalpine regions of Uttarakhand.

**Representative specimen examined**: Uttarakhand, Uttarkashi district, Govind Wildlife Sanctuary, en route to Devkyara, near bridge of Supin and Obra Ghat, alt. 2,065 m, on rock, 18.10.2016, S. Nayaka, LWG-16-030801.

*Caloplaca litoricola* Brodo, Bryologist 87(2): 98 (1984). – The species is characterised by whitish grey, continuous or areolate thallus, black proper margin and orange-yellow to dark orange apothecial discs, parathecium of radiating elongated hyphal cells, ascospores oval to ellipsoid,  $11-16 \times 6-9 \mu m$  and isthmus 5–6  $\mu m$ , ostiole black and is strictly a littoral species (Joshi 2008). **Chemistry**: Thallus K–, KC–, C–, I–; apothecial disc and epihymenium K+ purple, margin K– (remaining aeruginose): parietin present in TLC. **Ecology and distribution**: It grows on siliceous rocks in tropical regions of Andhra Pradesh.

**Representative specimen examined**: Andhra Pradesh, Vishakhapatnam, along sea coast, on rock, 07.03.1986, D. D. Awasthi, G. Awasthi, R. Mathur & P. Srivastava, LWG-LWU-86.272.

*Caloplaca lypera* Poelt et Hinter., Bibl. Lichenol. 50: 159 (1993). – It is mainly characterised by irregularly cracked areolate, greyish or ochraceous coloured thallus, yellow medulla and reddish brown to olivaceous black apothecial disc surrounded by a yellowish thalline margin (Joshi 2008). **Chemistry**: Thallus K– to K+ faint purple in some regions, KC–, C–, Pd–; apothecial disc and epihymenium K+ purple, C–, Pd–: parietin present in TLC. **Ecology and distribution**: Saxicolous species growing between altitudes of 2,200–2,700 m in temperate regions of Uttarakhand.

**Representative specimens examined**: Uttarakhand, Pithoragarh district, Munsiyari, alt. 2,200 m, on rock, 17.11.2006, Y. Joshi & R. Bajpai, LWG-06-007008, LWG-06-006276, LWG-06-006273.

*Caloplaca malaeensis* (Räsänen) D. D. Awasthi, Beih. Nova Hedwigia 17: 34 (1965). – This species is characterised by its smooth thallus when it is young, membranaceous, bright yellow, soon developing isidia-like, more or less branched blastidia, orange-brownish apothecia, their excipular margins finally also blastidiate. **Chemistry**: Thallus K–, KC–, C–, I–; apothecial disc and epihymenium K+ purple, margin K– (remaining aeruginose): parietin present in TLC. **Ecology and distribution**: Corticolous species growing in tropical to subtropical zone of Uttarakhand and Karnataka. **Taxonomic notes**: It is possibly a member of the genus *Oxneriopsis*, but molecular data for this species are still not available.

**Representative specimen examined**: Uttar Pradesh, Pilibhit district, Mala forest, alt. 800 ft, on bark, 14.12.1949, D. D. Awasthi, LWG-AWAS-540.

*Caloplaca maura* Poelt et Hinter., Bibl. Lichenol. 50: 161 (1993). – The species is characterised by indistinct to squamulose grey thallus, brownish to brownish black to black apothecial disc, which is ± covered by yellowish granules (Joshi 2008). **Chemistry**: Thallus K–, KC–, C–, Pd–; apothecial disc and epihymenium K+ purple, C–, Pd–: parietin present in TLC. **Ecology and distribution**: It grows in alpine region of Sikkim at higher altitude of 4,600 m.

**Representative specimen examined**: Sikkim, North Sikkim, Giagaon, above Thanngu, alt. 4,600 m, on detritus, 13.08.2004, D. K. Upreti, S. Chatterjee & P. K. Divakar, LWG-04-004004.

*Caloplaca ochroplaca* Poelt et Hinter., Bibl. Lichenol. 50: 165 (1993). – The species is characterised by an ochraceous grey areolate thallus with sunken orange apothecia (Joshi 2008). **Chemistry**: Thallus K–, KC–, C–, Pd–; apothecial disc and epihymenium K+ purple: parietin present in TLC. **Ecology and distribution**: Saxicolous species growing on siliceous rocks in association with *Acarospora* and other *Caloplaca* species between altitudes of 1,980–2,800 m in temperate regions of Himachal Pradesh, Jammu & Kashmir and Uttarakhand.

**Representative specimens examined**: Himachal Pradesh, Kullu district, Great Himalayan National Park, around Shilt, alt. 3,000 m, on exposed rocks in grasslands, 06.09.1999, D. K. Upreti, LWG-99-53621. – Jammu & Kashmir, Anantnag district, Pahalgam, E side, alt. 2,450 m, on rock, 31.07.2005, M. Sheikh, LWG-05-034678. – Uttarakhand, Bageshwar district, on the way to Khati from Dhakuri, alt. 2,210 m, on rock, 12.05.2007, Y. Joshi & S. Joshi, LWG-07-010091, LWG-07-010096.

*Caloplaca orissensis* (Räsänen) D. D. Awasthi, Bibl. Lichenol. 40: 2 (1991). – This species is characterised by the presence of rimose-areolate thallus that becomes yellow on application of K and having black apothecia (Joshi 2008). **Chemistry**: Thallus K+ yellow, KC–, C–, Pd–; apothecial disc K–, but epihymenium K+ purple: parietin and atranorin present in TLC. **Ecology and distribution**: Saxicolous species growing on both calcareous and non-calcareous rocks in Orissa.

**Representative specimen examined**: Orissa, Cheriakuda Islands, near Borkuda, in Chilka Lake, at sea level, on stone, 03.1948, D. D. Awasthi, LWG-AWAS-352.

*Caloplaca pachycheila* Poelt et Hinter., Bibl. Lichenol. 50: 168 (1993). – The species is characterised by indistinct yellow thallus, numerous orangebrown small apothecia, hypothecium with or without oil globules and anastomosed paraphyses (Joshi 2008). **Chemistry**: Thallus, apothecial disc and epihymenium K+ purple, KC–, C–, Pd–: parietin present in TLC. **Ecology and distribution**: Saxicolous species growing on calcareous and non-calcareous rocks between altitudes of 1,500–3,600 m in temperate and alpine regions of Jammu & Kashmir and Uttarakhand in association with *Acarospora fusca* and *Lecanora campestris*.

**Representative specimens examined**: Jammu & Kashmir, Pulwama district, Pinalgam, in residential area, alt. 1,584 m, on bricks of roof, 04.07.2004, M. Sheikh, LWG-04-004837, LWG-04-004839. – Uttarakhand, Bageshwar district, Phurkia-Pindari, alt. 3,450 m, on stones, 23.05.1950, D. D. Awasthi & A. M. Awasthi, LWG-AWAS-783.

*Caloplaca pellodella* (Nyl.) Hasse, Contr. US Natl. Herb. 17: 115 (1913). – This species is distinguished by the olivaceous green, squamulose thallus, apothecial disc concolorous with thallus, K+ purple epithecium, and 10–11 × 5–6 μm ascospores (Awasthi 1991). **Chemistry**: Thallus K+ purple, KC–, C–, Pd–: parietin present in TLC. **Ecology and distribution**: Saxicolous species growing at an altitude of 700 m having restricted distribution in Tamil Nadu (Awasthi 1991).

*Caloplaca phloginopsis* Poelt et Hinter., Bibl. Lichenol. 50: 174 (1993). – The species is mainly characterised by a thin, membranous, indistinct, pale yellow thallus with pale yellowish white soredia of medullary origin (Joshi 2008). **Chemistry**: Thallus and soredia K+ purple, KC–, C–, Pd–: parietin present in TLC. **Ecology and distribution**: Corticolous species growing on *Cedrus, Euphorbia* and *Quercus* bark between altitudes of 1,300–3,400 m in Himachal Pradesh.

**Representative specimen examined**: Himachal Pradesh, Kullu district, Great Himalayan National Park, ecodevelopmental zone, Sainj Valley, Lopah, alt. 2,240 m, on *Cedrus deodara* bark, 11.06.2004, S. Nayaka & R. Srivastava, LWG-04-003417.

*Caloplaca poliotera* (Nyl.) Steiner, Sitzungsber. Akad. Wiss. Wien, Math.-naturw. Kl., 106: 219 (1897). – This species is characterised by rimoseareolate thallus, which gives K+ yellow reaction and dark brown apothecial disc with black margin (Joshi 2008). **Chemistry**: Thallus K+ yellow, KC–, C–, Pd–; apothecial disc and epihymenium K+ purple: parietin and atranorin present in TLC. **Ecology and distribution**: Saxicolous species growing on both calcareous and non-calcareous rocks in Tamil Nadu.

**Representative specimens examined**: Madhya Pradesh, Katni district, Bahoriband, on exposed siliceous rock, 22.02.2009, G. K. Mishra & S. Mohabe, LWG-09-010627/C; Rewa district, Bahuti, Mauganj, on exposed siliceous rock, 17.02.2009, G. K. Mishra & S. Mohabe, LWG-09-009163/A; Satana district, Satianusuiya pahadi, Chitrakoot, on exposed rock, 05.12.2009, S. Mohabe & G. K. Mishra, LWG-09-012840/C. – Tamil Nadu, Chennai, Velliangiri, Siruvani Hills, alt. 600 m, on rock, 23.10.1999, G. N. Hariharan & Balaji, MSSRF-CS9.

*Caloplaca pseudisteroides* Y. Joshi et Upreti, Lichenologist 40(6): 537 (2008). – It is characterised by a vivid grey to greyish brown to vivid yellow, areolate to subsquamulose thallus, pale brown to brownish black apothecial disc and firmly conglutinated paraphyses (Joshi 2008). **Chemistry**: Thallus K– to K+ faint purple at yellowish regions, KC–, C–, Pd–, UV–; apothecial disc K+ purple, C–, Pd–: parietin in yellowish regions of thallus and apothecial disc, atranorin in thallus present in TLC. **Ecology and distribution**: Saxicolous species growing along with *Squamulea subsoluta* and *Upretia amarkantakana* and association with other lichen species (*Endocarpon, Staurothele* and *Verrucaria*) in Madhya Pradesh.

**Representative specimens examined**: Bihar, Singh Bhoom (East) district, around Jaduguda Uranium Mines, 16.08.1997, S. Chatterjee, LWG-L69774. – Madhya Pradesh, Katani district, Bahoriband, on exposed siliceous rock, 22.02.2009, G. K. Mishra & S. Mohabe, LWG-09-010618/A. Panna district, Badorshiha near diamond mine, on exposed rock, 06.12.2009, S. Mohabe & G. K. Mishra, LWG-09-012880, LWG-09-012856, LWG-09-012856/A; Rewa district, Bahuti, Mauganj, 35 km away from Rewa, on siliceous exposed rock, 17.02.2009, G. K. Mishra & S. Mohabe, LWG-09-009165. – Orissa, Ganjam district, on the way to Seranga, 03.03.1986, D. D. Awasthi, G. Awasthi, R. Mathur & P. Srivastava, LWG-LWU-86.148. – Tamil Nadu, Chennai, Vellianangiri base, Siruvani Hills, alt. 610 m, on rocks, 01.10.1999, G. N. Hariharan & P. Balaji, MSSRF-CS11a. – Uttar Pradesh, Mahoba district, Bukhra Pahar, on sandstone rocks in moist places, 05.12.2000, D. K. Upreti, Z. H. Khan & S. Dwivedi, LWG-20-104886.

# *Caloplaca rajasthanica* S. Y. Kondr., Upreti et G. P. Sinha, *spec. nova* (Figs 1, 5)

#### MycoBank No.: MB 832434

Similar to Caloplaca zeravshanica, but differs in having mainly regularly rounded or rosette-like thalli entirely developed in the centre, in having mainly areolate thallus with distinct peripheral zone, in having thalline areoles distinctly thinning towards the tips, and much thicker in the centre of thallus, as well as in having mainly an evenly coloured dull brownish yellow thallus.

Type: India, Rajasthan, Mt Abu, W. L. Forest, Honeymoon Point, lat.: 24° 36′ 00.1″ N, long.: 72° 41′ 51.6″ E, alt.: 1,142±10 m, on rock, 06.09.2012, G. P. Sinha & R. Kar, BSA-7806 (holotype).

Thallus to (1.5-)2-3(-4) cm across, rosette-like or regularly rounded, mostly compact, film-like, where areoles, lobes more or less closely attached to each other (not distant), with well-developed areolate to lobate peripheral zone to 1.5-2.5(-3.5) mm wide; areoles of peripheral zone 1-1.5(-2) mm across, with very narrow whitish tips, and upper surface dull brownish yellow, matt, without pruina, lobes of peripheral portion [if developed] to (1-)2-2.5(-3.5) mm long, more or less widened towards the tips to 1-1.5 mm wide, and with

characteristic lateral incisions, dissections (similarly to *Caloplaca anularis* or *C. zeravshanica*, see below), distinctly becoming thinner towards the tips (and seem to be closely attached to the substrate in peripheral zone while more lax or convex in the centre), rarely peripheral portion not developed. The centre of the thallus is compact to entire film-like or areolate, very thick, thalline areoles to (0.3–)0.8–1.5(–2) mm across and to 0.5–1(–2) mm thick, becoming somewhat wider and distinctly thickened in comparison with peripheral portions, very irregular, often densely packed and overlapping, forming much larger, somewhat irregular, convex 'pseudoareoles' to 1.5–2.5(–3) mm across (i.e. central portion verruculose or papillose to somewhat '*Toninia*-like'), or upper surface more or less entire; often with damaged portion where some areoles disappeared and naked white medulla well seen and well contrasting to upper surface of thallus;\*,\*\* upper surface smooth and matt or somewhat slightly shiny, dull yellow brownish. Vegetative propagules (isidia or sore-



*Fig. 1. Caloplaca rajasthanica* (holotype, BSA), habitat (A–C), enlarged thalline portion (D). Scale: 2 mm (B, D)

<sup>\*</sup> Owing to the presence of lateral incisions, which are also typical for *Caloplaca anularis* or *C. zeravshanica*, thalline lobes often seem to be shorter.

<sup>\*\*</sup> However, it should be emphasised that naked white medulla in some spots of central portions of thallus can occur as bright whitish irregular soralia. Specimen 07007414 (LWG) was probably mechanically damaged years before collecting and overgrowing fragments at the edges of damaged portions partly developed to blastidia or schizidia.

dia) usually absent. However, in the central areolate portion sometimes areole edges with rough or eroded surface to isidia- or soredia-like structures, while true soralia (i.e. small *Caloplaca cupulifera*-type soralia like in *Fulgogasparrea awasthii*), and soredia (i.e. uplifted soredious mass, like in *Fulgogasparrea awasthii*) absent. Apothecia and conidiomata not known, but apothecial primordia or conidiomata 0.2–0.25 mm diam. sometimes (BSA 7806) observed. **Chemistry**: Thallus K+ purple, KC–, C–, Pd–: parietin present in TLC (Fig. 5). **Etymology**: It is named after Rajasthan state of India, where type collection was made. **Ecology and distribution**: Saxicolous species growing along with *Caloplaca cupulifera*, *Fulgogasparrea awasthii*, *Peltula* sp. and *Staurothele* sp. between elevations of 560–1,357 m in Madhya Pradesh, Maharashtra, Jamma & Kashmir and Rajasthan.

**Taxonomic notes**: In having sometimes lobate areoles in the peripheral zone with typical lateral incisions *Caloplaca rajasthanica* is similar to *C. anularis* Clauzade et Poelt, the species mainly known from mountainous regions of Europe, but differs in having mainly regularly rounded or rosette-like thalli entirely developed in the centre (vs. thallus mainly of curved 'arcs' of peripheral zone usually without central portion of thallus), in having mainly areolate thallus with distinct peripheral zone, i.e. radially orientated areoles or lobes in the peripheral zone and much thicker areoles in the centre (vs. lobate thallus where only radially orientated lobes are present), in having thalline areoles distinctly thinning towards the tips, and much thicker in the centre of thallus (vs. the thickness of thalline lobes is the same everywhere while they are rather thick towards the tips), as well as in having mainly an evenly coloured dull brownish yellow thallus (vs. orange or orange-yellow thalline lobes in the peripheral portions and whitish portions towards the centre). In having sometimes lobate areoles in the peripheral zone Caloplaca rajasthanica is similar to C. zeravshanica Kudratov et S. Y. Kondr., a Central Asian species known only from Tajikistan and China from limestone at high altitudes, but differs in having mainly regularly rounded or rosette-like thalli entirely developed in the centre (vs. thallus mainly of curved 'arcs' of peripheral zone usually without central portion of thallus), in having mainly areolate thallus with distinct peripheral zone, i.e. radially orientated areoles or lobes in the peripheral zone and much thicker areoles in the centre (vs. lobate thallus where aggregations of radially orientated lobes are present), in having thalline areoles distinctly thinning towards the tips, and much thicker in the centre of thallus (vs. the thickness of thalline lobes is the same everywhere while they are rather thick towards the tips), as well as in having mainly evenly coloured dull brownish yellow thallus (vs. ochre yellow or ochre orange, rarely reddish orange thalline lobes in the peripheral portions and whitish portions towards the centre). Caloplaca rajasthanica is similar to the endemic species Fulgogasparrea awasthii to which material of this species was previously included, but differs in having much larger and rosette-like or regularly rounded thalli with well-developed peripheral zone (to 1.5–3(–4) cm vs. to 1 mm across, the same areolate throughout), in compact, film-like thallus (vs. consisting of distant areoles), in having areolate to lobate peripheral zone where areoles/lobes distinctly becoming thinner towards the tips, in having longer and wider thalline areoles/lobes in peripheral zone (to 3 mm long vs. to 2 mm long), in having much wider and distinctly thickened areoles in the central portion of thallus (to 1(-1.3) mm across and to 1(-2) mm thick vs. 0.3-0.5 mm wide and ca 0.2–0.3 mm thick), and in the lack of very small Caloplaca cupulifera-type soralia, and in the lack of uplifted soredious mass, while in having isidia-like or eroded surface along the areole edges sometimes, as well as in positioning in the Xanthorioideae after nrITS phylogeny while Fulgogasparrea is a member of the Teloschistoideae. In having somewhat dissected thalline lobes in peripheral portions as well as some dissected fragments *ca* 0.1 mm across along the thalline lobes Caloplaca rajasthanica is similar to the Australian endemic species Squamulea kiamae (S. Y. Kondr. et Kärnefelt) Arup, Søchting et Frödén, but differs in having larger thalline lobes in peripheral zone, in having somewhat verruculose areolate central portion of the thallus, as well as in the lack of soredia/blastidia. After having convex, densely aggregated, thick thalline areoles in the centre of the thallus, Caloplaca rajasthanica can be similar to C. scrobiculata H. Magn., but differs in having smooth (not eroded) and somewhat slightly shiny or matt upper surface of thalline areoles (vs. upper surface totally eroded). Status of material with thin thallus throughout (not being thickened in the centre), but having distinct peripheral zone and differing in the lack of C. cupulifera-type soralia and uplifted soredious mass is still unclear. It is included here in *C. rajasthanica* with some hesitation. It is highly likely that it is an additional, still undescribed species of C. rajasthanica complex. Hopefully future molecular study of the Fulgogasparrea awasthii and C.



Fig. 2. Fulgogasparrea awasthii (holotype, BSA) habitat

*rajasthanica* complexes will clarify the status of this material too. Based on our preliminary molecular data (based unfortunately only on a single voucher specimen), *Caloplaca rajasthanica* belongs to the complex of Asian taxa close to *C. anularis/C. zeravshanica*, which is positioned in a separate monophyletic branch of the Xanthorioideae on the basis of nrITS phylogeny. Unfortunately, nrITS data of the recently described species *Caloplaca zeorina* B. G. Lee et Hur from China (as well as on *Calogaya qinghaiensis* B. G. Lee et Hur) (Lee *et al.* 2018) are very partial, and for the final conclusion additional voucher specimens of *Caloplaca anularis, C. zeravshanica* and *C. zeorina* should be included in the molecular analysis. Furthermore, the final conclusion about the status of this species group will be drawn when data on nrLSU and mtSSU (as well as other genes, i.e. RPB2, RPB1, etc.) will be available for the taxa mentioned. It is positioned in the Xanthorioideae based on nrITS phylogeny.

**Representative specimens examined**: Madhya Pradesh, Dhar district, Mandav, on plaster, 20.01.2007, Joshi & R. Bajpai, LWG-07-007409, LWG-07-007411, LWG-07-007414; Bhopal district, Mahaveer Giri, 18.02.2011, S. Mohabe & K. K. Ingle, LWG-011-015323. – Maharashtra, Pune district, Pune City, on hill opposite NCLY, alt. 560 m, on rock, 27.03.2005, S. Nayaka, LWG-05-001871; Chatushragi Hill, alt. 560 m, on rock, 30.03.2005, Nayaka, LWG-05-001886. – Jamma & Kashmir, Srinagar district, Shankaracharya Hill, 05.1961, G. C. Rath, LWG-68.4. – Rajasthan, Kota district, Gapernath, 24° 35′ 7.3″ N, 72° 47′ 52″ E, on rock, 05.2013, S. Yadav, LWG-13-027219; Sirohi district, Mt Abu, Trevor's Tank, 14° 38′ 11.19″ N, 72° 45′ 29.85″ E, alt. 1,357 m, on rock, 22.05.2013, S. Yadav, LWG-13-026404, Delwara Pond area, on exposed rocks, 23.05.2013, S. Yadav, LWG-13-022490, Sunrise Valley, 1,050 m, on rock, 12.01.1973, A. Singh, LWG-101437; Chittorgeuch Fort top, 24° 52′ 25.4″ N, 74° 38′ 58.1″ E, alt. 554 m, on rock, G. P. Sinha & R. Kar, BSA-7959; Sikar, Harsh Mts, 27° 29′ 58.4″ N, 75° 10′ 10.29″ E, alt. 1,100 m, 02.01.2016, R. Kar, BSA-10173, BSA-10162.

*Caloplaca rinodinopsis* Poelt et Hinter., Bibl. Lichenol. 50: 189 (1993). – The species is characterised by indistinct, greyish violet thallus; very small, 0.2–0.3 mm diam., lecanorine, *Lecanora subfusca*-type, dark brown to black apothecia; grey or greyish violet thalline margin with black disc;  $12-19 \times 7-10 \mu m$  ascospores, and 4–6.5  $\mu m$  wide septum (Joshi 2008). **Chemistry**: Thallus and apothecial disc K–, KC–, C–, Pd–: epihymenium K+ purple: lichen substances not studied by TLC. **Ecology and distribution**: Corticolous species growing in association with *Opeltia flavorubescens* at an altitude of 1,800 m in temperate regions of Uttarakhand.

**Representative specimen examined**: Uttarakhand, Dehra Dun district, Mussoorie/Chakrata Hills, on the way to Bunkteshwar temple, alt. *ca* 1,800 m, on bark of tree, 24.10.1975, M. Joshi, LWG-LWU-75-219.

*Caloplaca ruderum* (Malbr.) J. R. Laundon, Lichenologist 8(2): 139 (1976). – Thallus pale yellow, areolate, areoles angular to roundish, somewhat constricted at the base, apothecia dispersed, about 1 mm diam., ascospores 14–20 × 6–8  $\mu$ m and septum very narrow, 1–2  $\mu$ m wide, often not completely closed. **Chemistry**: Thallus and apothecial disc K–, KC–, C–, Pd–; epihymenium K+

purple: parietin present in TLC. **Ecology and distribution**: Saxicolous species growing on calcium containing siliceous rock along with *Squamulea subsoluta*, between altitudes of 1,900–2,100 m in temperate regions of Uttarakhand and Jammu & Kashmir. **Taxonomic notes**: This species may belong to the genus *Xanthocarpia*, but molecular data are still missing.

**Representative specimen examined**: Uttarakhand, Pauri district, Srinagar, Government Inter College, on rocks, 18.06.2005, V. Shukla & Y. Joshi, LWG-05-005248.

*Caloplaca stillicidiorum* (Vahl) Lynge, Skr. Vidensk Selsk. Christiania, Kl. I, Math.-Natur. 15: 4 (1921). = *Caloplaca cerina* var. *chloroleuca* (Sm.) Th. Fr., Lich. Scand. 1: 174 (1871). – The species is characterised by round to wavy (angular, owing to mutual pressure) apothecia and 0.3-1.0(-2.2) mm in diam.,  $\pm$  pruinose, yellow to olivaceous green, concave to flat disc, proper margin absent, thalline margin thick, smooth to wavy, raised above the level of disc, concolorous with thallus, densely pruinose (Joshi 2008). **Chemistry**: Thallus K–, KC–, C–, Pd–; apothecial disc and epihymenium K+ purple: parietin present in TLC. **Ecology and distribution**: It grows over mosses at an altitude of 4,500 m in Himachal Pradesh.

**Representative specimen examined**: Himachal Pradesh, Lahul Spiti district, Spiti valley, Kunzum Pass, alt. 4,500 m, on soil, 03.08.2002, D. K. Upreti & P. K. Divakar, LWG-02-000081/C.

**Caloplaca subbassiae** Y. Joshi et Upreti, Nova Hedwigia 86(1–2): 270 (2008). – This species is characterised by a continuous to ± areolate yellow thallus with branched to coralloid isidia, inspersed hypothecium, and an amphithecium with algal cells (Joshi 2008). **Chemistry**: Thallus, isidia, apothecial disc, thalline margin and epihymenium K+ purple, KC–, C–, Pd–: parietin, and an additional pale yellow spot at Rf 5 and olive-green spot between Rf 2–3 present in TLC. **Ecology and distribution**: The species grows on non-calcareous rocks between altitudes of 600–900 m in tropical to subtemperate regions of Madhya Pradesh and Uttarakhand. **Taxonomic notes**: This species may belong to the genus *Oxneriopsis*, but molecular data should be obtained for confirmation of its position.

**Representative specimens examined**: Madhya Pradesh, Dindori district, Near Kabir, alt. 1,400 m, on rock, 08.07.2005, D. K. Upreti, S. Nayaka & Satya, LWG-05-005810. – Uttarakhand, Champawat district, Chalthi on the way to Tankpur, alt. 750 m, on rock, 29.11.2010, G. K. Mishra, LWG-10-015242; Pati on the way to Dunaghat, alt. 1,700 m, on rock, 28.11.2010, G. K. Mishra, LWG-10-015393, LWG-10-015382.

*Caloplaca subdolosa* (Nyl.) Zahlbr., Cat. Lich. Univ. 7: 184 (1931). – This species is distinguished by the lecanorine apothecia (with thalline margin), pale brown apothecial disc, K–epithecium, and 10–14 × 7–8 μm ascospores (Awasthi 1991). **Chemistry**: Thallus and soredia K+ purple, KC–, C–, Pd–: parietin present in TLC. **Ecology and distribution**: Saxicolous species having a restricted distribution in Karnataka and Uttarakhand.

**Representative specimens examined**: Uttarakhand, Almora district, Takula, alt. 1,950 m, on rock, 13.05.1950, D. D. Awasthi & A. M. Awasthi, LWG-AWAS-555; Pithoragarh district, Gori-Ganga Catchment, East Ghandhura, alt. 1,300–1,700 m, on rock, 02.10.2002, V. Pant, LWG-02000827, LWG-02000831.

*Caloplaca subleptozona* Y. Joshi et Upreti, Lichenologist 40(6): 538 (2008). – This species is generally characterised by UV+, cracked-areolate to rimose-areolate cream to yellowish white to beige-greyish thallus, surrounded by a black prothallus and ± pruinose constricted apothecia (Joshi 2008). **Chemistry**: Thallus K+ yellow, KC–, C–, Pd–, UV+ yellow; apothecial disc and epihymenium K+ purple, C–, Pd–: atranorin, triterpenes at Rf class 3 and 7 along with UV+ yellow spots developed after charring between Rf 3 to 7 in solvent system A, while, parietin and triterpenes at Rf 2, 3 and 6 occurs in solvent system B. Likewise solvent system A, UV+ yellow spots are noticed between Rf 3 to 7 after charring in solvent system B (Joshi 2008). **Ecology and distribution**: Saxicolous species, it occurs in inland areas between altitudes of 1,000–1,800 m in tropical to temperate regions of Himachal Pradesh, Rajasthan and Uttarakhand.

**Representative specimens examined**: Himachal Pradesh, Kangra district, Macleodganj, alt. 1,600–1,800 m, on rock, 13.05.2001, D. K. Upreti & S. Nayaka, LWG-0175249. – Rajasthan, Sirohi district, Mt Abu, alt. 1,200–1,350 m, on rock, 16.09.1985, D. D. Awasthi & G. Awasthi, LWG-LWU-85.58. – Uttarakhand, Nainital district, Jim Corbett Tiger Reserve, near Mohan, on vertical side of rock at road, 18.03.1999, D. K. Upreti, LWG-L65006 (holotype: LWG; isotype: CAL); Pithoragarh district, Gori-Ganga Catchment, Bangapani, alt. 1,000–1,300 m, on rock, 01.10.2002, V. Pant, LWG-02-000750.

*Caloplaca transcaspica* (Nyl.) Zahlbr.\*, Cat. Lich. Univ. 7: 189 (1931). – The species is mainly characterised by dirty whitish, areolate to squamulose thallus with distinct black, immersed to sessile apothecia and K+ violet epihymenium (Joshi 2008). **Chemistry**: Thallus and apothecial disc K–, KC–, C–, Pd–; epihymenium K+ brinjal (eggplant) coloured (bluish black/dark purple) or slightly K+ purple, C–, Pd–, I+ blue: no chemicals present in TLC. **Ecology and distribution**: Saxicolous species growing on more or less calcareous rock in semiarid mountains, widely distributed in Himachal Pradesh. **Taxonomic note**: This is a member of the *Pyrenodesmia* branch of the phylogenetic tree of the Teloschistaceae.

**Representative specimen examined**: Himachal Pradesh, Kangra district, Karchu (= Chota Shigri), 13.08.1952, O. A. Höeg, LWG-AWAS-1704.

*Caloplaca triloculans* Zahlbr., in Hand.-Mazz., Symb. Sin. 3: 219 (1930). – This species is characterised by continuous, thin, smooth, glossy, whitish grey thallus, black prothallus, reddish brown to brown apothecial disc, smooth to wavy thalline margin, parathecium of radiating elongated hyphal cells, amphithecium with algae, outer surface with hyaline crystals, ascospores trilocu-

\* It is currently shown that this species is a member of the genus Pyrenodesmia.

lar, middle locule elongated and bigger than polar locules (Joshi 2008). **Chem-istry**: Thallus and apothecial disc and epihymenium K–, KC–, C–, Pd–, UV+ orange: lichen substances not studied by TLC. **Ecology and distribution**: It grows on *Quercus incana* bark at an elevation of 1,950 m in Uttarakhand.

**Representative specimen examined**: Uttarakhand, Dehra Dun district, Mussoorie Hills, on the way to Bunkteshwar temple, alt. *ca* 1,950 m, on *Quercus* bark, 24.10.1975, M. Joshi, LWG-LWU-75-249.

*Caloplaca tropica* Y. Joshi et Upreti, Lichenologist 39(6): 505 (2007). – This species is characterised by an indistinct grey thallus, orange to orange brown apothecial discs with prominent black proper margin and narrowly ellipsoid ascospores with very narrow septa (Joshi 2008). **Chemistry**: Thallus K–, KC–, Pd–; apothecial disc and epihymenium K+ purple, C–, Pd–: parietin and olive spot at Rf 4 present in TLC. **Ecology and distribution**: It grows on sun exposed quartzite rocks in association with *Buellia* sp., *Caloplaca poliotera*, *C. orissensis* and *Neobrownliella cinnabarina*, between altitudes of 500–600 m in more or less dry tropical regions of Madhya Pradesh, Maharashtra and Uttar Pradesh.

**Representative specimens examined**: Madhya Pradesh, Katni district, Khitauli, on exposed siliceous rock, 20.02.2009, G. K. Mishra & S. Mohabe, LWG-09-009983/D; Panna district, Badorshiha, near diamond mine, on exposed rock, 06.12.2009, S. Mohabe & G. K. Mishra, LWG-09-012856/B; Rewa district, Bahuti, Mauganj, on exposed siliceous rock, 17.02.2009, G. K. Mishra & S. Mohabe, LWG-09-009163/B, LWG-09-009161. – Maharashtra, Pune city, Taljai, Parvati Paschgaon, alt. 580 m, on rock, 31.01.2006, S. Nayaka, LWG-06-005066. – Uttar Pradesh, Mirzapur district, Shivpur Hills, 6 km from Mirzapur city, alt. *ca* 500–600 m, on rocks of open area, 03.02.1980, D. K. Upreti & U. C. Misra, LWG-LWU-80.604, LWG-LWU-80.605.

# Flavoplaca Arup, Søchting et Frödén

Type: Flavoplaca citrina (Hoffm.) Arup, Frödén et Søchting

The genus *Flavoplaca* comprises 28 species from the world (Arup *et al.* 2013), while three species occur in India.

- 1 Thallus distinctly lobate in peripheral portion *F. granulosa*
- Thallus areolate or squamulose
- 2 Thallus areolate, somewhat squamulose or with some flat lobes, surface usually flat, soralia covering 10–50% of thallus, marginal, often on slightly lifted margin *F. flavocitrina*
- Thallus areoles flat to convex, sometimes squamulose or lobe-like, soredia irregular, sometimes initiating at margin but spreading irregularly, partly to completely covering the thallus
   *F. citrina*

2

*Flavoplaca citrina* (Hoffm.) Arup, Frödén et Søchting, Nordic J. Bot. 31(1): 44 (2013). – This species is characterised by its orange colour, completely sorediate or unlobed flat areoles with soredia arising marginally, which sooner cover most or all of the thallus (Joshi 2008). **Chemistry**: Thallus and soredia K+ purple, KC–, C–, Pd–, I–: parietin present in TLC. **Ecology and distribution**: Saxicolous species growing in temperate to subalpine regions of Jammu & Kashmir, Madhya Pradesh, Maharashtra, Tamil Nadu and Uttara-khand between altitudes of 1,350–2,900 m.

**Representative specimens examined**: Uttarakhand, Bageshwar district, Pindari Glacier; on the way to Phurkia from Dwali, on rock, Y. Joshi & S. Joshi, LWG-07-10098; Nainital district, Bhimtal, alt. 1,350 m, on rock, 06.11.1967, A. Singh, LWG-91147; Pithoragarh district, Sandev Botanical Hot Spot, alt. 1,700–2,050 m, on rock, 28.09.2002, V. Pant, LWG-02-000955; Gori-Ganga Catchment, East Ghandhura, alt. 1,600–2,000 m, on rock, 03.10.2002, V. Pant, LWG-02-000847.

*Flavoplaca flavocitrina* (Nyl.) Arup, Frödén et Søchting, Nordic J. Bot. 31(1): 45 (2013). – The species is characterised by a yellowish orange areolate thallus, pale soredia arising marginally, zeorine apothecia, with a yellowish orange to orange disc, inspersed hypothecium and presence of oil in paraphyses (Joshi 2008). **Chemistry**: Thallus and apothecial disc K+ purple, KC–, C–, Pd–: parietin and olive-green spot at Rf 4 present in TLC. **Ecology and distribution**: Saxicolous species growing on exposed rocks at elevations of 2,000–3,200 m in temperate regions of Himachal Pradesh, Jammu & Kashmir and Uttarakhand.

**Representative specimen examined**: Jammu & Kashmir, Anantnag district, Pahalgam, W side near Hotel Heevan, alt. 2,000 m, on rocks, 30.07.2005, M. Sheikh, LWG-05-034679.

*Flavoplaca granulosa* (Nyl.) Arup, Frödén et Søchting, Nordic J. Bot. 31(1): 45 (2013). – This species is characterised by a very thin, continuous, grey thallus, black prothallus, discrete, orange mounding up soralia of 0.1–0.2 mm diam., yellowish to orange-yellow soredia (Joshi 2008). **Chemistry**: Thallus K± purple (in yellowish regions), KC–, C–, Pd–; soredia K+ purple: lichen substances not studied by TLC. **Ecology and distribution**: Corticolous species occurring in temperate region of Uttarakhand between altitudes of 2,400–2,550 m.

**Representative specimen examined**: Uttarakhand, Dehra Dun district, Mussoorie/ Chakrata Hills, on the way to Deoban, alt. 2,400–2,550 m, on bark, D. D. Awasthi & M. Joshi, LWG-LWU-76-54.

# *Fulgogasparrea* S. Y. Kondr., M.-H. Jeong, Kärnefelt, Elix, A. Thell et J.-S. Hur

Type: *Fulgogasparrea decipioides* (Arup) S. Y. Kondr., M.-H. Jeong, Kärnefelt, Elix, A. Thell et J.-S. Hur

The genus *Fulgogasparrea* comprises three species in the world (Kondratyuk *et al.* 2013*a*) and one species occurs in India.

Fulgogasparrea awasthii (Y. Joshi et Upreti) S. Y. Kondr., Upreti et A. Thell, comb. nova (Figs 2, 7) - MycoBank No.: MB 832435 - Basionym: Caloplaca awasthii Y. Joshi et Upreti, Bot. J. Linn. Soc. 155: 149 (2007). Type: India, Madhya Pradesh, Raisen district, Bhimbetika, Rang Mahal, alt. 500 m, on rock, 02.11.2004, Joshi 04-004539 (holotype: LWG; isotype: CAL). - The species is characterised by effigurate to ± subsquamulose, central portion lobed to ± areolate thallus, yellow-orange to orange-red, plane to subconvex lobes, fine to coarse blastidia concolorous with thallus, apothecia and pycnidia are lacking. Chemistry: Thallus K+ purple, KC-, C-, Pd-: parietin and pale greenish blue spot at Rf 4 present in TLC. Ecology and distribution: Saxicolous species growing on vertical surfaces of sandstones (non-calcareous rocks) in tropical to subtropical regions of Madhya Pradesh and Rajasthan between altitudes of 500–1,050 m in association with Caloplaca cupulifera, C. rajasthanica and Squa*mulea* in Rajasthan, whereas in Madhya Pradesh the species is associated with Dimelaena thysanota, Megaspora subpoliotera, Peltula euploca, Squamulea subsoluta and *Staurothele* spp. Taxonomic notes: Isotype and paratypes of *Fulgogaspar*rea decipioides (Arup) S. Y. Kondr., M. H. Jeong, Kärnefelt, Elix, A. Thell et Hur have been found to be more or less homogeneous, while within the specimens collected after 2004 a new species Caloplaca rajasthanica S. Y. Kondr., Upreti et G. P. Sinha was segregated.

**Representative specimens examined**: Madhya Pradesh, Raisen district, Bhimbetka, Mane Cave area, on rock, 10.10.2004, D. K. Upreti & Y. Joshi, LWG-04-004456, Rang Mahal area, on rock, 11.2004, Y. Joshi, LWG-04-004539, Rang Mahal area, on rock, 11.07.2004, D. K. Upreti, LWG-04-003517; Jabalpur district, Bedinagar Hills, 11 km away from Jabalpur city, alt. *ca* 500 m, on rock in open area, 25.01.1980, D. K. Upreti & S. Mishra, LWU-LWG-80-318. – Rajasthan, Sirohi district, Mt Abu, Sunset Point, 24° 35′ 31.95″ N, 72° 42′ 00.36″ E, alt. 1,266 m, on rock, 22.05.2013, S. Yadav, LWG-13-026408; Near Delwara Pond, 24° 36′ 40.17″ N, 72° 44′ 04.26″ E, alt. 1,165 m, on rock, 23.05.2013, S. Yadav LWG-13-026404/B; Trevor's Tank, 24° 38′ 11.19″ N, 72° 45′ 29.85″ E, alt. 1,357 m, on rock, 22.05.2013, S. Yadav, LWG-13-026404.

# *Gallowayella* S. Y. Kondr., Fedorenko, S. Stenroos, Kärnefelt, Elix et A. Thell

Type: *Gallowayella gallowayi* (S. Y. Kondr. et Kärnefelt) S. Y. Kondr., Fedorenko, S. Stenroos, Kärnefelt, Elix, J.-S. Hur et A. Thell

About 16 species of the genus are known in the world (Fedorenko *et al.* 2012), two species are known from India.

- 1 Rhizines usually distinct, clearly seen, lobes strip-like, horizontal oriented, narrower than 0.3 mm wide, soralia micro-*huculica* type *G. awasthiana*
- Rhizines usually absent, lobes vertically oriented or ascending erect, 0.5– 1 mm wide, soralia marginal ± crescent shape
   G. fulva

*Gallowayella awasthiana* S. Y. Kondr. et Upreti, Acta Bot. Hung. 60(1–2): 141 (2018). – This species is characterised by the small thallus, rather long and narrow, and mostly horizontally orientated thalline lobes, very long and easily distinct rhizines, micro-*huculica* type soralia, small soredia, large apothecia, and narrow ascospores septum (Kondratyuk *et al.* 2018*b*). **Chemistry**: Thallus K+ purple, KC–, C–, Pd–, I–: parietin, fallacinal, emodin, teloschistin and parietinic acid present in TLC. **Ecology and distribution**: Corticolous species growing in association with *Caloplaca* aff. *cerina* aggr., *Candelaria* cf. *concolor*, *Lecidella, Phaeophyscia*, and *Physcia* spp. between elevations of 2,000–3,301 m in Jammu & Kashmir and Uttarakhand. **Taxonomic notes**: Previous records of *Oxneria ulophyllodes* may belong to this species. This is why all specimens of *O. ulophyllodes* should be verified especially from this point of view.

**Representative specimens examined**: Uttarakhand, Chamoli district, Badrinath, Mana village, on twigs, 21.06.2005, V. Shukla & Y. Joshi, LWG-05-005210/B, LWG-05-005210; on *Juglans regia* bark, 21.06.2005, V. Shukla & Y. Joshi, LWG-05-005309, LWG-05-005428; on rocks, 21.06.2005, V. Shukla & Y. Joshi, LWG-05-004970, LWG-05-004974, LWG-05-005371, LWG-05-005381, LWG-05-005959.

*Gallowayella fulva* (Hoffm.) S. Y. Kondr., Fedorenko, S. Stenroos, Kärnefelt, Elix, J.-S. Hur et A. Thell, Bibl. Lichenol. 108: 57 (2012). – The species is characterised by marginal ± crescent-shaped soralia occurring at the tips of slightly raised lobes and paraphyses with oil globules (Joshi 2008). **Chemistry**: Upper surface K+ purple, C–, Pd–, I–: parietin, fallacinal, emodin, teloschistin and parietinic acid present in TLC. **Ecology and distribution**: It grows in open to semi-open habitats, but also in ± shady areas on bark, rarely on rocks in Jammu & Kashmir.

**Representative specimens examined**: Jammu & Kashmir, Anantnag district, Baltal, alt. 2,700 m, on bark, 13.09.1982, A. Singh & D. K. Upreti, LWG-11674; Baramulla district, Gulmarg, alt. 2,700 m, on bark, 12.09.1982, A. Singh & D. K. Upreti, LWG-11668; W side, alt. 2,570 m, on trunk of *Cedrus deodara*, 24.07.2005, M. Sheikh, LWG-05-006695.

#### Golubkovaea S. Y. Kondr., Kärnefelt, Elix, A. Thell et J.-S. Hur

Type: *Golubkovaea trachyphylla* (Tuck.) S. Y. Kondr., Kärnefelt, Elix, A. Thell, J. Kim, M.-H. Jeong, N.-N. Yu, A. S. Kondratiuk et J.-S. Hur

A single species of the genus *Golubkovaea* is reported in the world (Kondratyuk *et al.* 2014*a*), present also in India. Originally it was described as *Golubkovia* (Kondratyuk *et al.* 2014*a*), but later was corrected to *Golubkovaea* (Ahti *et al.* 2015), because it was named after a female researcher, Nina Golubkova (LE, Russia).

*Golubkovaea trachyphylla* (Tuck.) S. Y. Kondr., Kärnefelt, Elix, A. Thell, J. Kim, M.-H. Jeong, N.-N. Yu, A. S. Kondr. et J.-S. Hur, Acta Bot. Hung. 56(1–2): 164 (2014). – The species is mainly characterised by closely adnate dark orange thallus composed of verruculose rather rough convex lobes, anticlinally

arranged hyphae in the cortex and lacking lower cortical layer (Joshi 2008). **Chemistry**: Thallus, apothecial disc and epihymenium K+ purple, KC–, C–, Pd–: parietin present in TLC. **Ecology and distribution**: Saxicolous species growing on calcareous rocks at an altitude of 3,600 m in Himachal Pradesh.

**Representative specimen examined**: Himachal Pradesh, Kangra district, Kaze, alt. 3,600 m, on calcareous rocks and boulders, 09.08.1952, O. A. Höeg, LWG-AWAS-1650.

Huneckia S. Y. Kondr., Elix, Kärnefelt, A. Thell et J.-S. Hur

Type: *Huneckia pollinii* (A. Massal.) S. Y. Kondr., Elix, Kärnefelt, A. Thell, J. Kim, A. S. Kondratiuk et J.-S. Hur

The genus *Huneckia* is represented by two species in the world (Kondratyuk *et al.* 2014*a*) and one of them is present in India.

*Huneckia pollinii* (A. Massal.) S. Y. Kondr., Elix, Kärnefelt, A. Thell, J. Kim, A. S. Kondratiuk et J.-S. Hur, Acta Bot. Hung. 56(1–2): 111 (2014). – This species is characterised by a thin continuous to areolate, grey to grey-green thallus, brown to rust-brown to black apothecial disc, parathecium of radiating thick-walled hyphae, amphithecium without algae and ascospores with thickened end walls (Joshi 2008). **Chemistry**: Thallus K–, KC–, C–, Pd–; apothecial disc and epihymenium K+ purple: parietin present in TLC. **Ecology and distribution**: Corticolous species growing along with *Lecanora* spp., *Lecidea* spp. and *Graphis* spp. at an altitude of 800 m in Karnataka and Orissa.

**Representative specimens examined**: Karnataka, Banglore district, Lalbagh garden, on *Plumeria alba* bark, 28.04.1979, D. D. Awasthi, D. K. Upreti & U. C. Misra, LWG-LWU-79.102. – Orissa, Ganjam district, Berhampur University Campus, near guest house, on spiny shrub, 01.03.1986, D. D. Awasthi, G. Awasthi, R. Mathur & P. Srivastava, LWG-LWU-86.030.

## Huriella S. Y. Kondr. et Upreti

Type: Huriella loekoesiana S. Y. Kondr. et Upreti

Three species of the genus *Huriella* are hitherto reported in the world (Ekanayaka *et al.* 2019, Kondratyuk *et al.* 2017*a*, 2018*b*). An additional species new to science is described from India.

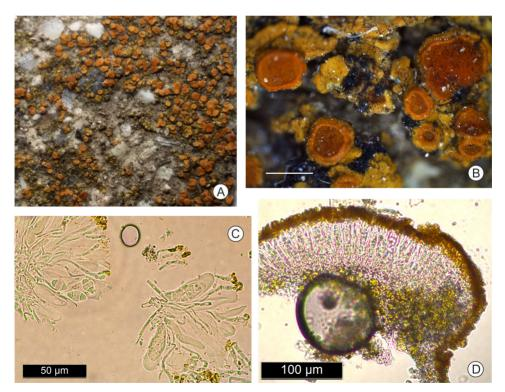
# *Huriella upretiana* S. Y. Kondr., G. K. Mishra, Nayaka et A. Thell, *spec. nova* (Figs 3–5)

MycoBank No.: MB 832436

*Similar to* Huriella loekoesiana, but differs in having thicker apothecia (in section), higher hymenium, thicker subhymenium, longer and especially wider ascospores.

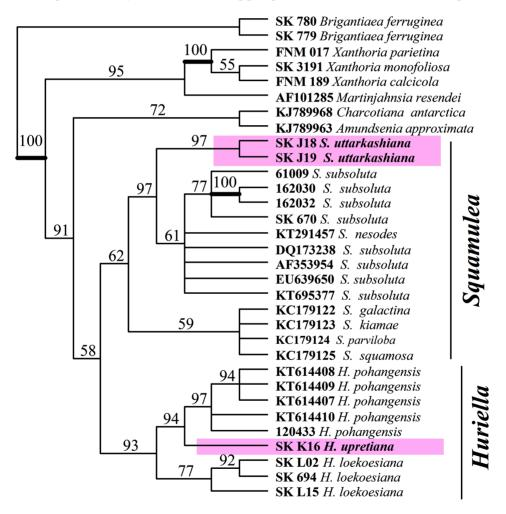
Type: India, Jammu & Kashmir, Jammu district, Natta Top, lat.: 33° 05′ 33.6″ N, long.: 75° 16′ 29.5″ E, alt. 2,440 m, on bark, 20.11.2017, S. Nayaka, S. Joseph, J. Raval & P. Randive, LWG-17-030874 (holotype).

Thallus rather small, crustose, distinct of numerous more or less aggregated apothecia or seen as irregularly developed areoles or thalline portions to 0.15-0.25(-0.4) mm long/across around apothecia, sometimes somewhat elongated to  $0.35 \times 0.15$  mm, rarely somewhat radiating (seen at the highest magnification (*ca* 120×) of stereo microscope), dull brownish yellow. In section thallus to (64–)80–112(–128) µm thick (while in rock cracks or rock undulations or if overlapping thalline portions, up to 240(–400) µm thick); cortical layer (10–)24–32 µm thick, paraplectenchymatous, algal layer to 32–40 µm thick, algal cells 8–19.2 µm diam.; medullary layer more or less compact, with hyphae to 11–13 µm thick in places observed. Apothecia 0.2–0.3(–0.45)[–0.54] mm diam., and to 0.2–0.27 mm thick in section; immersed into the thalline areoles at first, biatorine, to sessile, very often disc is plane, dull brownish, own margin 0.05–0.07(–0.1) mm wide, dull yellow, usually brighter than the thallus (dull brownish yellow) and the disc of apothecia. In section lecanorine



*Fig. 3. Huriella upretiana* (holotype, LWG): habitat (upper left), enlarged portion with apothecia (scale 1 mm), section of apothecium (scale 100 μm), asci and ascospores (scale 50 μm)

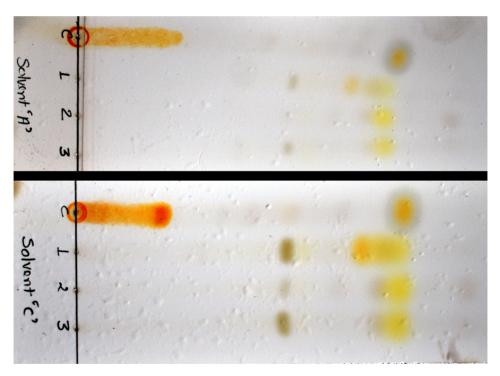
or zeorine, thalline exciple to 65–90(–128)  $\mu$ m thick, with very thin (9.6–)11–12  $\mu$ m thick cortical layer and densely packed by algal cells, algal cell to 20–24  $\mu$ m diam.; true exciple well developed only in uppermost lateral portion, 40–80(–96)  $\mu$ m thick, cells rounded to 5–7  $\mu$ m across, more or less rounded or vertically elongated, while in lower lateral and basal portion very indistinct, if present 12–16(–32)  $\mu$ m thick, *Blastenia*-type (Kondratyuk *et al.* 2014*a*); hymenium to 80–96  $\mu$ m high, paraphysis tips to 4.0–4.8  $\mu$ m diam.; subhymenium 80–112(–144)  $\mu$ m thick, paraplectenchymatous sensu Wetmore, sometimes with oil droplets to 1.6  $\mu$ m diam. in the upper portions; asci often with ascospores



*Fig. 4.* Position of *Huriella upretiana* and *Squamulea uttarkashiana* in phylogenetic tree of the subfamily Xanthorioideae of the Teloschistaceae based on nrITS sequences

of various size, ascospores widely ellipsoid (10.4–)12.8–14.4 × (6.4–)7.2–8(–9.6)  $\mu$ m in water and (9.6–)11.2–12.8(–14.4) × (6.4–)8.0–8.8(–9.6)  $\mu$ m in K; ascospore septum well developed, (2.4–)3.2–4.0(–4.8)  $\mu$ m wide in water and (3.2–)4.0–4.8(–5.6)  $\mu$ m in K. **Chemistry**: Thallus, outermost portions of apothecium section K+ purple; true exciple in outermost portions and epihymenium more or less blackish purple in places. Chemistry not studied further by TLC (Fig. 5). **Etymology**: It is named after the well-known Indian lichenologist Dr Dalip Kumar Upreti (LWG, Lucknow, India) for his numerous contributions to Indian lichenology. **Ecology and distribution**: It is rather common in various parts of the Indian subcontinent growing on siliceous rock between altitudes of 1,500–2,145 m in regions of Manipur, Jammu & Kashmir, Madhya Pradesh and Uttarakhand.

**Taxonomic notes**: *Huriella upretiana*, recognised as dull brownish yellow spots owing to numerous more or less aggregated apothecia, is similar to *H. loekoesiana* S. Y. Kondr. et Upreti, but differs in having much thicker cortical layer of the thallus (24–32  $\mu$ m vs. 10–15  $\mu$ m thick), while thickness of the thallus is almost the same [(64–)80–112(–128)  $\mu$ m vs. (60–)70–100(–120)  $\mu$ m thick],



*Fig. 5.* TLC plate run in solvent systems 'A' and 'C': 1 = *Caloplaca rajasthanica,* 2 = *Squamulea uttarkashiana,* 3 = *Huriella upretiana* 

Acta Bot. Hung. 62, 2020

354

in having thicker apothecia (0.32 mm vs. 0.2 mm thick in section), in having higher hymenium (80 µm vs. 50–60 µm high), in having thicker subhymenium (80–112 µm vs. 20–30 µm), and in having longer and especially wider ascospores [(10.4-)12.8-14.4 × (6.4-)7.2-8(-9.6) µm vs. (8-)10-12(-13) × (4.5-)5-6 µm]. From two other recently described East Asian species of the genus Huriella, i.e. H. pohangensis S. Y. Kondr., L. Lőkös et J.-S. Hur and H. salyangiana S. Y. Kondr. et J.-S. Hur (Kondratyuk et al. 2018b), which are characterised by much smaller ascospores, *H. upretiana* differs in having much longer ascospores, as well as in having larger apothecia. Huriella upretiana is similar to Squamulea subsoluta (Nyl.) Arup, Søchting et Frödén, but differs in having smaller thalline areoles (0.15–0.25(–0.4) mm vs. 0.4–2.5 mm wide), in having lecanorine or zeorine apothecia (vs. biatorine), and in having longer and wider ascospores (10.4–)12.8–14.4 × (6.4–)7.2–8(–9.6) µm vs. 9.5–12.5(–14) × 5.5–7 µm) (Kondratyuk et al. 2017a, 2018b). Huriella upretiana is similar to Squamulea squamosa (B. de Lesd.) Arup, Søchting et Frödén, but differs in having smaller thalline areoles (0.15–0.25(–0.4) mm vs. 0.4–2.5 mm wide), and in having longer and wider ascospores (10.4–)12.8–14.4 × (6.4–)7.2–8(–9.6) µm vs. (9.5–)11–12.5(–14)  $\times$  5.5–7 µm). Sometimes old overgrowing apothecia to 0.55 mm diam. of *Huri*ella upretiana are observed with somewhat uplifted edges. They may resemble squamulose thallus, while thalline areoles are very small and closely attached to the substrate (not uplifted at the edges and not squamulose). It is interesting that Huriella upretiana is characterised by rather long ascospores in water, which become somewhat shorter in K. This is observed for a member of the Teloschistaceae for the first time. Usually ascospores are more or less longer and wider in K in comparison with measurements in water.

**Representative specimens examined**: Jammu & Kashmir, Jammu district, Kud Dogra, 15 km before Patani Top, alt. 1,939 m, on rock, 21.11.2017, S. Nayaka, S. Joseph, J. Raval & P. Randive LWG-17-030653, LWG-17-030626. – Madhya Pradesh, Dindori district, Khurkhuridadee, alt. 1,500 m, on rock, 07.07.2005, D. K. Upreti, S. Nayaka & Satya, LWG-05-005766. – Manipur, Ukhrul district, Lunghar village, alt. 1,853 m, on rock, 14.06.2017, K. K. Ingle LWG-17-031114. – Uttarakhand, Uttarakashi district, Govind Wildlife Sanctuary, on the way from Sankari to Taluka, alt. 2,145 m, on rocks, 13.05.2011, D. K. Upreti, S. Nayaka & R. Bajpai LWG-11-016094.

#### Ioplaca Poelt

#### Type: Ioplaca sphalera Poelt

Two species of genus *Ioplaca* were hitherto known in the world, i.e. *Ioplaca sphalera* Poelt, (Poelt 1977) and *I. pindarensis* (Räsänen) Poelt et Hinter. (Poelt and Hinteregger 1993), which however were accepted as conspecific (Poelt and Hinteregger 1993). These two species have been known from India

and are presented below. One more species of this genus was recently described from India (Kondratyuk *et al.* 2020*a*).

1 Thallus and apothecia grey, K–, growing on both thalli of crustose lichens and on rock surface; ascospores narrowly ellipsoid, 13–19 × 8–9.5 μm

I. rinodinoides

- Thallus yellowish orange, K+ purple, growing on rock surface; ascospores various, usually very wide
   2
- 2 Ascospores 8–18 × 11–22 μm

I. sphalera I. pindarensis

Ascospores 4–14 × 4–8 μm

*Ioplaca pindarensis* (Räsänen) Poelt et Hinter., Bibl. Lichenol. 50: 235 (1993). – Thallus dark yellowish orange, rimose-areolate, overlying on dark undersurface, apothecia cryptolecanorine. **Chemistry**: Thallus, apothecial disc and epihymenium K+ purple, C–, Pd–, I–: parietin in TLC. **Ecology and distribution**: The species grows on both calcareous and non-calcareous rocks in association with *Aspicilia* and *Staurothele* spp. in different localities of Arunachal Pradesh, Himachal Pradesh, Jammu & Kashmir, Sikkim, Uttarakhand and West Bengal. **Taxonomic notes**: From our molecular data the genus *Ioplaca* includes at least three species, and probably both taxa (i.e. *I. pindarensis* and *I. sphalera*) are present in India. Furthermore, after our molecular data the genus *Ioplaca* includes at least one more species in the genus.

**Representative specimens examined**: Himachal Pradesh, Kangra district, Bir tea garden area, Billing Hills, alt. 2,000–2,500 m, 02.06.1994, D. K. Upreti, LWG-213612; Palampur, Bagh Nalla, alt. 1,400–2,000 m, 03.06.1994, D. K. Upreti, LWG-213645; Shimla district, Narkanda, 3–4 km towards Hatu Peak, alt. 2,800 m, on rock, 14.05.2002, S. Nayaka & R. Srivastava, LWG-02-67155; Shimla district, Rohodu, Larote, Chanshal Pass, HSP-2, on rock, alt. 4,150 m, 25.08.2016, R. Bajpai, LWG-16-030316. – Jammu & Kashmir, Anantnag district, Pahalgam, E side, alt. 2,450 m, on rock, 31.07.2005, M. Sheikh, LWG-05-034680. – Sikkim, East Sikkim, Tsango Lake, alt. 3,780 m, 06.09.2000, S. Chatterjee & P. K. Divakar, LWG-20-77122. – Uttarakhand, Almora district, Johar Ratpani, alt. 2,100 m, on rock, 01.10.1950, D. D. Awasthi, LWG-AWAS-813. Bageshwar district, Pindari Glacier; Loharkhet to Dhakuri, alt. 2,400 m, 18.05.1950, D. D. Awasthi & A. M. Awasthi, LWG-AWAS-609, LWG-AWAS-619, LWG-AWAS-620; On the way to Khati from Dhakuri, on rock, 11.05.2007, Y. Joshi & S. Joshi, LWG-07-010096, LWG-07-010095; Pithoragarh district, Munsiyari Khuliya Top, alt. 2,700–3,000 m, on rock, 16.11.2006, Y. Joshi & R. Bajpai, LWG-06-006230, LWG-06-006228, LWG-06-006229.

*Ioplaca rinodinoides* S. Y. Kondr., K. K. Ingle, D. K. Upreti et S. Nayaka, Acta Bot. Hung. 62(1–2): 77 (2020). – This species is similar to *Caloplaca diphyes* (Nyl.) H. Olivier, but differs in having smaller apothecia and in having greyish thalline margin, in having larger and especially wider ascospores and in having much wider septum, as well as in having different host (Kondratyuk

356

*et al.* 2020*a*). **Chemistry**: Thallus, apothecial disc and epihymenium K– or + dull yellow-brown, almost the same as in water, C–, Pd–, I–: chemistry not studied further by TLC. **Ecology and distribution**: It grows on rock surface and/or crustose lichens as *Upretia* sp., *Diploschistes* sp., *Ioplaca pindarensis*, etc. in single locality of Nagaland.

**Representative specimens examined**: Nagaland, Kopima district, Vaisema to Dzukou valley, on rocks, growing together with *Diploschistes* sp. and *Upretia* sp. Lat.: 25° 32′ 20.3″ N, Long.: 94° 05′ 53.8″ E; Alt.: 2,397 m a.s.l. Coll.: Ingle, K. K., 22.06.2017 (LWG-L 17-031119 – holotype); the same locality (LWG-L 17-031118 – isotype).

*Ioplaca sphalera* Poelt, Khumbu Himal 6(3): 443 (1977). – The species is characterised by the subumbilicate areolate thallus, pale orange, 1 mm areoles; immersed cryptolecanorine apothecia, and 8–18 × 11–22 μm ascospores (Poelt 1977). **Chemistry**: Thallus, apothecial disc and epihymenium K+ purple, KC–, C–, Pd–, I–: parietin present in TLC. **Ecology and distribution**: It occurs at high elevations in the Eastern Himalayas (Poelt 1977). **Taxonomic notes**: After the molecular studies *Ioplaca sphalera* is separated from *I. pindarensis*, earlier *I. sphalera* was considered under *Ioplaca pindarensis*.

# Klauderuiella S. Y. Kondr. et J.-S. Hur

Type: Klauderuiella thallincola (Wedd.) S. Y. Kondr. et J.-S. Hur

About three species of the genus *Klauderuiella* are known in the world (Kondratyuk *et al.* 2017*b*), whereas two saxicolous species are reported from India.

- 1 Thallus white to pale yellow-orange, ascospores citriform, crystals absent *K. aurantia*
- Thallus orange yellow to pale yellow, ascospores lemon-shaped slightly narrower and longer with more pointed apices, hyaline crystals are present
   *K. flavescens*

*Klauderuiella aurantia* (Pers.) S. Y. Kondr. et J.-S. Hur, Acta Bot. Hung. 59(1–2): 121 (2017). – This species is characterised by a whitish variegated, centrally rugose-squamulose thallus, orange to yellowish apothecia, convex disc, ovoid ascospores,  $12-16 \times 6-8 \mu m$  (Awasthi 1991). **Chemistry**: Thallus, apothecial disc and epihymenium K+ purple, C–, Pd–: parietin present in TLC. **Ecology and distribution**: Saxicolous species from the Western Himalayas (Awasthi 1991).

*Klauderuiella flavescens* (Huds.) S. Y. Kondr. et J.-S. Hur, Acta Bot. Hung. 59(1–2): 121 (2017). – Thallus smooth, upper surface single coloured,

orange to orange-yellow to pale yellow never zonate; central parts of thallus white due to absence of anthraquinone pigments, or the centre dies off with age; ascospores lemon-shaped, slightly narrower and longer with more pointed apices,  $9-15 \times 6-11 \mu m$ . **Chemistry**: Thallus, apothecial disc and epihymenium K+ purple, C–, Pd–: parietin present in TLC. **Ecology and distribution**: Saxicolous species distributed between elevations of *ca* 2,600–4,400 m at several localities of Jammu & Kashmir and Himachal Pradesh.

**Representative specimens examined**: Jammu & Kashmir, Srinagar district, Sankaracharya Hill, on rock, 03.11.1954, D. D. Awasthi, LWG-AWAS-2648. – Himachal Pradesh, Kinnaur district, Gara Glacier area, alt. 4,333 m, on limestone rock, D. N. Bhattacharya, LWG-AWAS.

#### Laundonia S. Y. Kondr., L. Lőkös et J.-S. Hur

Type: Laundonia flavovirescens (Wulfen) S. Y. Kondr., L. Lőkös et J.-S. Hur

Two species of *Laundonia* are known in the world (Kondratyuk *et al.* 2017*b*), one of which is found in India.

*Laundonia flavovirescens* (Wulfen) S. Y. Kondr., L. Lőkös et J.-S. Hur, Acta Bot. Hung. 59(1–2): 121 (2017). – This species is mainly characterised by greenish yellow, rimose to areolate thallus, with orange-brown convex apothecial disc surrounded by yellowish orange margin (Joshi 2008). **Chemistry**: Thallus, apothecial disc and epihymenium K+ purple, KC–, C–, Pd–: parietin present in TLC. **Ecology and distribution**: The species is common on ± calcareous rocks, rarely occurs on pure limestones, chiefly in upland areas in each phytogeographical region of Himachal Pradesh, Jammu & Kashmir, Nagaland, Tamil Nadu and Uttarakhand.

**Representative specimens examined**: Himachal Pradesh, Chamba district, Brahmaur, Hadsar, Mani Mahesh, Doonch, alt. 1,600–2,100 m, on rock, 16.05.2001, D. K. Upreti & S. Nayaka, LWG-01-75488. – Jammu & Kashmir, Doda district, Kistwar, Sarthal, Forest area, on exposed rock, 03.11.2005, R. Rana, LWG-05-006068. – Tamil Nadu, Nilgiri hills, Love date, on stones, 01.12.1973, K. P. Singh, LWG-73-510, LWG-73-524. – Uttarakhand, Champawat district, Marodkhan on the way to Ghat, alt. 1,600 m, on rock, 27.11.2010, G. K. Mishra, LWG-10-015378.

#### Lazarenkoiopsis S. Y. Kondr., Lőkös et J.-S. Hur

Type: Lazarenkoiopsis ussuriensis (Oxner, S. Y. Kondr. et Elix) S. Y. Kondr., L. Lőkös et J.-S. Hur

The genus *Lazarenkoiopsis* is known in the world with a single species, occurring also in India (Kondratyuk *et al.* 2017*b*).

*Lazarenkoiopsis ussuriensis* (Oxner, S. Y. Kondr. et Elix) S. Y. Kondr., L. Lőkös et J.-S. Hur, Acta Bot. Hung. 59(1–2): 121 (2017). – This species is char-

acterised by greenish-yellowish continuous or film-like crustose thallus and brighter yellow soralia with semiconvex to convex soredious mass; apothecia dull orange to dull brownish orange (Kondratyuk *et al.* 2011). **Chemistry**: Thallus, apothecial disc and epihymenium K+ purple, C–, Pd–: parietin present in TLC. **Ecology and distribution**: The species grows on *Acacia nilotica* bark between elevations of 640–2,200 m in the regions of Himachal Pradesh and Madhya Pradesh.

**Representative specimens examined**: Himachal Pradesh, Kullu district, Great Himalayan National Park, alt. *ca* 2,200 m, on bark, 06.04.2004, R. Srivastava, LWG-04-003319. – Madhya Pradesh, Dindori district, 13 km, before Kabir from Chauradader, alt. 640 m, on *Acacia nilotica* tree bark, 05.07.2005, D. K. Upreti, S. Nayaka & Satya, LWG-05-005519/B.

# Leproplaca (Nyl.) Hue

Type: Leproplaca xantholyta (Nyl.) Hue

In total six species of the genus *Leproplaca* are known from the world (Arup *et al.* 2013, Laundon 1974), three of them are known from India.

- 1 Thallus corticolous, brownish to orange, prothallus and apothecia absent *L. chrysodeta*
- Thallus saxicolous, ochraceous yellow to orange, prothallus present or absent, apothecia present
   2
- 2 Thallus with irregularly crowded, rounded to elongate lobules, rounded to diffused soralia with citrine-yellow soredia, apothecial disc, yellow-orange, flat to subconvex, ascospores long to ellipsoid to almost globular, 10–12 × 5–7 μm
  L. obliterans
- Thallus verruculose and efflorescent, well-developed marginal lobes that are ± paler at the tips, soredia yellow, apothecial disc orange, plane to convex, ascospores oblong, 13–18 × 5–6 μm
   L. cirrochroa

*Leproplaca chrysodeta* (Vain.) J. R. Laundon ex Ahti, Graphis Scripta 27(1–2): 39 (2015). – This species is characterised by a brownish orange, entirely leprose thallus with a white cotton-like hypothallus and soredia forming consoredia, apothecia are not seen (Joshi 2008). **Chemistry**: Thallus K+ purple, C–, KC–, Pd–, I–: parietin present in TLC. **Ecology and distribution**: It grows on bark between altitudes of 600–2,100 m in Himachal Pradesh and West Bengal.

**Representative specimens examined**: Himachal Pradesh, Kullu district, Great Himalayan National Park, alt. 2,000–2,100 m, on bark, 03.11.2002, S. Nayaka & R. Srivastava, LWG-02-001054. – West Bengal, Darjeeling district, Darjeeling-Pashok road, 3–6 miles from Darjeeling, alt. 1,950 m, on bark, 06.03.1967, D. D. Awasthi & M. R. Agarwal, LWG-LWU-67-128.

*Leproplaca cirrochroa* (Ach.) Arup, Frödén et Søchting, Nordic J. Bot. 31(1): 72 (2013). – It is characterised by centrally verruculose and efflorescent, yellow sorediate thallus, minutely laciniate, radiating, orange, margin rarely white pruinose, apothecial disc orange, ascospores oblong, 13–18 × 5–6 μm (Upreti *et al.* 2005). **Chemistry**: Thallus K+ purple, C–, KC–, Pd–, I–: parietin present in TLC. **Ecology and distribution**: Saxicolous species growing at different altitudes of Jammu & Kashmir and Madhya Pradesh (Upreti *et al.* 2005).

*Leproplaca obliterans* (Nyl.) Arup, Frödén et Søchting, Nordic J. Bot. 31(1): 72 (2013). – The species is characterised by non-radiate, ochraceous yellow to orange thallus with irregularly crowded, rounded to elongate lobules, rounded to diffuse soralia with citrine-yellow soredia (Joshi 2008). **Chemistry**: Thallus, soredia, apothecial disc and epihymenium K+ purple, KC–, C–, Pd–: parietin present in TLC. **Ecology and distribution**: Saxicolous species growing on siliceous rocks in temperate regions of the Himalayas between elevations of 1,800–3,300 m in Jammu & Kashmir, Rajasthan and Uttarakhand.

**Representative specimens examined**: Jammu & Kashmir, Srinagar district, Harwan, Dachigam National Park, alt. 2,230 m, on unexposed rocks, 02.08.2005, M. Sheikh, LWG-05-034681. – Uttarakhand, Bageshwar district, near Phurkia Dakbunglow, alt. 3,300 m, on rock, 10.06.1970, D. D. Awasthi, LWG-AWAS-7569, LWG-AWAS-7660; On the way to Dwali from Khati, on rock, 21.07.2007, Y. Joshi & S. Joshi, LWG-07-010097.

# *Massjukiella* S. Y. Kondr., Fedorenko, S. Stenroos, Kärnefelt, Elix, J.-S. Hur et A. Thell

Type: *Massjukiella polycarpa* (Hoffm.) S. Y. Kondr., Fedorenko, S. Stenroos, Kärnefelt, Elix, J.-S. Hur et A. Thell

The genus is represented by five species in the world (Fedorenko *et al.* 2012), of which two species are known from India.

1	Thallus fruticose to foliose, sorediate	M. candelaria
_	Thallus foliose and without soredia	M. polycarpa

*Massjukiella candelaria* (L.) S. Y. Kondr., Fedorenko, S. Stenroos, Kärnefelt, Elix, J.-S. Hur et A. Thell, Bibl. Lichenol. 108: 60 (2012). – This species is clearly delimited from other sorediate species of the genus by having ellipsoid conidia and dimorphic thallus (Joshi 2008). **Chemistry**: Thallus K+ purple, KC–, C–, Pd–, I–: parietin (major), fallacinal, emodin, teloschistin and parietinic acid present in TLC. **Ecology and distribution**: It is restricted to areas from temperate to alpine in Himachal Pradesh, Jammu & Kashmir and Uttarakhand.

360

**Representative specimens examined**: Himachal Pradesh, Lahul Spiti district, Keylong, Gemaru, alt. 3,000–3,500 m, on cultivated *Salix* trees along the roadside, 14.09.2001, D. K. Upreti, LWG-01-26542. – Jammu & Kashmir, Anantnag district, Baltal, alt. 2,700 m, on bark, 13.09.1982, A. Singh & D. K. Upreti, LWG-11674; Budgam district, Yusmarg, near Nilnag road, alt. 2,200 m, on *Cedrus deodara* bark, 12.07.2004, M. Sheikh, LWG-04-004804.

*Massjukiella polycarpa* (Hoffm.) S. Y. Kondr., Fedorenko, S. Stenroos, Kärnefelt, Elix, J.-S. Hur et A. Thell, Bibl. Lichenol. 108: 60 (2012). – The species is mainly characterised by very small, richly apotheciate, ± cushion like, yellowish thalli with short and narrow convex lobes. **Chemistry**: Upper surface K+ purple, C–, Pd–, I–: parietin (major), fallacinal, emodin, teloschistin and parietinic acid present in TLC. **Ecology and distribution**: Corticolous species growing along with *Athallia pyracea* in temperate regions of Jammu & Kashmir at an elevation of 1,650 m.

**Representative specimen examined**: Jammu & Kashmir, Srinagar district, Prang Garden, alt. 1,650 m, on bark, 10.06.1970, P. N. Mujoo, LWG-LWU-70.101.

## Mikhtomia S. Y. Kondr., Kärnefelt, Elix, A. Thell et J.-S. Hur

Type: *Mikhtomia gordejevii* (Tomin) S. Y. Kondr., Kärnefelt, Elix, A. Thell, J. Kim, A. S. Kondratiuk et J.-S. Hur

Originally the genus *Gyalolechia* A. Massal. was represented by 56 species from the world (Arup *et al.* 2013). However, later it was shown that the genus *Gyalolechia* is polyphyletic (Kondratyuk *et al.* 2014*a*, 2017*a*). It was therefore split into several genera, i.e. *Elenkiniana, Laundonia, Mikhtomia, Opeltia, Oxneriopsis,* etc. Three species are known from the former *Gyalolechia* s. l. in India, now belonging to the genera *Mikhtomia, Opeltia* and *Oxneriopsis* (Kondratyuk *et al.* 2014*a*, 2017*a*).

*Mikhtomia gordejevii* (Tomin) S. Y. Kondr., Kärnefelt, Elix, A. Thell, J. Kim, A. S. Kondratiuk et J.-S. Hur, Acta Bot. Hung. 56(1–2): 112 (2014). – Thallus crustose, continuous to areolate, upper surface greenish grey to dark greenish or grey, or bright yellow or orange, cortical layer palisade paraplectenchymatous; apothecia biatorine, subhymenium and lower portion of hymenium richly inspersed with oil droplets; true exciple of *Blastenia*-type; ascospores polarilocular, asci 8-spored; conidia bacilliform to narrowly bacilliform. **Chemistry**: Thallus K– or K+ purple, epihymenium K+ purple, C–, Pd–: parietin, anthraquinones of fragilin and parietin chemosyndromes, as well as gyrophoric acid in some species present in TLC. **Ecology and distribution**: It grows on bark between elevations of 1,500–3,065 m in Assam and Uttarakhand. **Taxonomic notes**: This species has been considered as a synonym of *Mikhtomia flavorubescens* for a long period. However, the latest revision of Eastern Asian material shows that *M. gordejevii* is a very distinct species both

from morphological, and from chemical and molecular points of view (Kond-ratyuk *et al.* 2014*a*). It is recorded from India for the first time.

**Representative specimens examined**: Assam, Dima Hasao district, Dihangi, Thesiling House, near bus stand, alt. 273 m, on bark, 02.04.2017, G. K. Mishra, LWG-17-029675, LWG-17-029679. – Uttarakhand, Champawat district, near Guest House Champawat, on bark, 26.11.2010, G. K. Mishra, LWG-10-015377; Rudraprayag district, en route to Tungnath, alt. 3,065 m, on twig of *Quercus*, 16.05.2011, H. Rai, R. Khare & P. Shukla, LWG-11-234356.

#### Neobrownliella S. Y. Kondr., Elix, Kärnefelt et A. Thell

Type: *Neobrownliella brownlieae* (S. Y. Kondr., Elix et Kärnefelt) S. Y. Kondr., Elix, Kärnefelt et A. Thell

The genus *Neobrownliella* included two species in the world (Kondratyuk *et al.* 2015*d*), two additional species are added to this genus in this paper (cf. new combinations below). Two species have been reported from India under various names (Awasthi 1965, Singh and Sinha 2010, and see synonyms below).

- 1 Thallus areolate to subeffigurate, cinnabarine coloured, ascospores 8–10 μm long *N. cinnabarina*
- Thallus closely attached to substrate, but distinctly effigurate; brownish orange, ascospores to 14 μm long N. holochracea

Neobrownliella cinnabarina (Ach.) S. Y. Kondr., Upreti et A. Thell, comb. nova – MycoBank No.: MB 832437 – Basionym: Lecanora cinnabarina Ach., Lich. Univ., p. 402 (1810). ≡ *Caloplaca cinnabarina* (Ach.) Zahlbr., Nat. Pflanzenfam. 1(1), p. 228 (1908); Zahlbr., Cat. Lich. Univ. 7: 101 (1930). ≡ Brownliella cinnabarina (Ach.) S. Y. Kondr., Kärnefelt, A. Thell, Elix, J. Kim, A. S. Kondr. et J.-S. Hur, Acta Bot. Hung. 55(3-4): 271 (2013). - The species is characterised by areolate to subeffigurate, cinnabarine coloured thallus with small, sunken to ± sessile apothecia mostly obscuring the thallus (Joshi 2008). Chemistry: Thallus, apothecial disc and epihymenium K+ purple, C-, Pd-, I-: parietin (major), emodin, teloschistin, fallacinal, xanthorin, parietinic acid present in TLC. Ecology and distribution: The species is common on granitic, calcareous rocks and sandstones in tropical and temperate regions in Himachal Pradesh, Karnataka, Madhya Pradesh, Meghalaya Orissa, Rajasthan, Tamil Nadu and Uttarakhand. Taxonomic notes: The Indian material of the Neobrownliella cinnabarina complex is not conspecific with N. cinnabarina s. str. as it is seen from the molecular data. All Indian specimens previously recorded as 'Caloplaca' cinnabarina therefore must be revised possibly as belonging to N. holochracea. The same status of 'Neobrownliella' cinnabarina itself is waiting for confirmation by molecular data, too.

**Representative specimens examined**: Himachal Pradesh, Shimla-Tibet road (Kundara), alt. 2,700 m, 05.1949, H. C. Raghubir, LWG-AWAS-430; Kullu district, Great Himalayan National Park, Sairopa, alt. 1,440 m, on rock, 10.11.2002, S. Nayaka & R. Srivastava, LWG-02-001208. – Karnataka, Bangalore district, Bannergatta-Hazam-Kalu, alt. 980 m, 30.04.1979, D. D. Awasthi, D. K. Upreti & U. C. Misra, LWG-LWU-79-212, LWG-LWU-79-213, LWG-LWU-79-231. – Madhya Pradesh, Hoshangabad district, Pachmarhi Rang Mahal area, on rock, 26.11.2004, Y. Joshi, LWG-04-004542. – Orissa, Koraput district, Raisili village, 17.09.1993, V. Pande, LWG. – Rajasthan, Sirohi district, Mt Abu, Guru Shikher, alt. 1,680 m, 15.01.1973, A. Singh, LWG-101472. – Tamil Nadu, Chennai district, Pulmedu, Siruvani Hills, alt. 950 m, on rock, 14.11.1996, G. N. Hariharan, MSSRF-CS4. – Uttarakhand, Almora district, Kasardevi, alt. 1,800 m, 12.06.1956, D. D. Awasthi, LWG-AWAS-3464; Pithoragarh district, Gori Ganga Catchment, Jhali, alt. 2,300 m, 06.06.2000, V. Pant, LWG-20-67548.

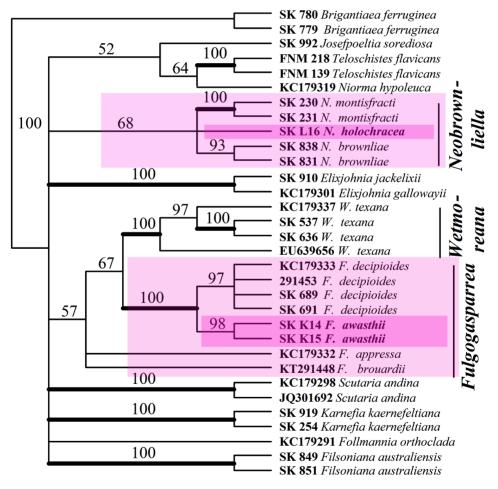
*Neobrownliella holochracea* (Nyl.) S. Y. Kondr., Upreti et A. Thell, *comb. nova* (Figs 6, 7) – MycoBank No.: MB 832438 – Basionym: *Lecanora holochracea* Nyl. in Cromb., J. Linn. Soc., Bot. 15: 171 (1876). = *Caloplaca holochracea* (Nyl.) Zahlbr., Cat. Lich. Univ. 7: 144 (1930); D. D. Awasthi, Beih. Nova Hedwigia 17: 34 (1965). Type: India, Uttarakhand, Almora, Awasthi (holotype: H; isotype: LWG-Awasthi). – Syn.: *Callopisma almorense* Räsänen, Arch. Soc. Zool. Bot. Fenn. Vanamo 6(2): 83 (1952). = *Caloplaca almorensis* (Räsänen) D. D. Awasthi, Beih. Nova Hedwigia 17: 33 (1965). – Thallus is very thin, as if "glued" to the substrate, areolate in the centre and distinctly effigurate at the margin, but flat in all parts, brownish orange, apothecia remaining immersed, disc often irregular in outline, 8.5–14 × 4.0–5.5 µm ascospores, septa 2–4 µm wide. **Chemistry**: Thallus, apothecial disc and epihymenium K+ purple, C–, Pd–,



Fig. 6. Neobrownliella holochracea (holotype, LWG), habitat

I-: parietin (major), emodin, teloschistin, fallacinal, xanthorin, parietinic acid present in TLC. **Ecology and distribution**: It occurs on plane to slightly sloping surface of quartz, tropical to warm temperate regions of Uttarakhand and West Bengal. **Taxonomic note**: The species is not conspecific with *Neobrown-liella cinnabarina* according to molecular data.

**Representative specimens examined**: Uttarakhand, Almora district, Kasardevi, alt. 1,800 m, 12.06.1956, D. D. Awasthi, LWG-AWAS-3464; Bageshwar district, Loharkhet-Dhakuri (en route to Pindari glacier), alt. 2,400 m, 18.05.1950, D. D. Awasthi & A. M. Awasthi, LWG-AWAS-620; Tehri Garhwal district, River Aglior valley, 13.10.1951, D. D. Awasthi, LWG-AWAS-855; Pithoragarh district, Berinag, near *Pinus* forest, alt. 5,000 ft, on stones, 26.09.1950, D. D. Awasthi, LWG-AWAS-804.



*Fig. 7.* Position of *Neobrownliella holochracea* and *Fulgogasparrea awasthii* in phylogenetic tree of the subfamily Teloschistoideae of the Teloschistaceae based on nrITS sequences

364

# Olegblumia S. Y. Kondr., S.-O. Oh et J.-S. Hur

Type: Olegblumia demissa (Flot.) S. Y. Kondr., L. Lőkös, J. Kim, A. S. Kondratiuk, S.-O. Oh et J.-S. Hur

Monotypic genus of the Caloplacoideae of the Teloschistaceae (Kondratyuk *et al.* 2015*c*). Its distribution encloses India.

Olegblumia demissa (Flot.) S. Y. Kondr., L. Lőkös, J. Kim, A. S. Kondratiuk, S.-O. Oh et J.-S. Hur, comb. nova - MycoBank No.: MB 832441 - Basionym: Placodium demissum Flot. ex Körb., Parerga lichenol. (Breslau) 1: 55 (1859). Lectotype UPS, Exs. Zw. L. 187 (designated by Arup and Grube, Lichenologist 31(5): 428 (1999). ≡ *Imbricaria demissa* Flot., [ber. Schles. Ges. Vaterl. Kultur 28: 133 (1850) (nom. inval., Art. 36.1b (Melbourne)). = Lecanora demissa Flot. ex Körb.) Zahlbr., Cat. Lich. Univ. 7: 509 (1931). ≡ Caloplaca demissa (Flot.) Arup et Grube, Lichenologist 31: 428 (1999). ≡ Olegblumia demissa (Flot.) S. Y. Kondr., L. Lőkös, J. Kim, A. S. Kondratiuk, S.-O. Oh et J.-S. Hur, Mycobiology 43(3): 200 (2015). (nom. inval., Art. 40.1 (Melbourne)). - Thallus rounded, rosette-like at first, then forming irregular aggregations, dull brownish yellow with ± numerous darker orange apothecia in centre and widely gaping helmet-shaped soralia throughout with somewhat greenish yellow soredious mass. Chemistry: Thallus, apothecial disc and epihymenium K+ purple, C-, Pd-: parietin (major), fallacinal (major), emodin, teloschistin (major) and parietinic acid present in TLC. Ecology and distribution: Saxicolous species found in Himachal Pradesh at an altitude of 3,632 m.

**Representative specimen examined**: Himachal Pradesh, Shimla district, Roholu, Larate, Chanshal pass, HSP-I, 31° 13′ 11.7″ N, 77° 58′ 51.0″ E, alt. 3,632 m, on rock, 24.08.2016, R. Bajpai, LWG-16-030321.

#### Opeltia S. Y. Kondr. et L. Lőkös

Type: Opeltia neobaltistanica S. Y. Kondr., L. Lőkös et J.-S. Hur

Originally the genus *Opeltia* S. Y. Kondr. et L. Lőkös represented three species from the world (Kondratyuk *et al.* 2017*a*). One more species of the genus *Opeltia*, i.e. *O. flavorubescens*, which has also been reported from India is recombined here and an additional new combination as a member of the genus *Opeltia* will be proposed in a forthcoming paper.

*Opeltia flavorubescens* (Huds.) S. Y. Kondr. et J.-S. Hur, *comb. nova* – MycoBank No.: MB 832442 – Basionym: *Lichen flavorubescens* Huds., Fl. Angl., p. 443 (1762). ≡ *Caloplaca flavorubescens* (Huds.) J. R. Laundon, Lichenologist 8: 147 (1976); D. D. Awasthi, Bibl. Lichenol. 40: 88 (1991). ≡ *Gyalolechia flavorubescens* (Huds.) Søchting, Frödén et Arup, Nordic J. Bot. 31(1): 70 (2013). – Syn.: *Lecanora aurantiacus* Leight., Flora Scotica 2: 810 (1777). ≡ *Caloplaca aurantiaca* 

(Leight.) Th. Fr., Nova Acta Regiae Soc. Sci. Upsal., ser. 3, 3: 219 (1861); Zahlbr., Cat. Lich. Univ. 7: 69 (1930); D. D. Awasthi, Beih. Nova Hedwigia 17: 33 (1965). – This species is mainly characterised by the orange apothecia on a greenish yellow tinged continuous thallus (Joshi 2008). **Chemistry**: Thallus, apothecial disc and epihymenium K+ purple, KC–, C–, Pd–: parietin present in TLC. **Ecology and distribution**: Widely distributed corticolous species growing along with parmelioid lichens and *Lecanora*, *Lecidea*, *Xanthoria* and members of lichen family Physciaceae and other *Caloplaca* species in tropical to temperate regions at different altitudes of Assam, Himachal Pradesh, Karnataka, Maharashtra, Manipur, Nagaland and Uttarakhand. **Taxonomic notes**: This species is positioned between the *Mikhtomia* and *Laundonia* branches based on molecular genetic analysis. However, its position is still not clarified.

**Representative specimens examined**: Assam, Dima Hasao district, Dihangi, Thesiling Hower, near bus stop, 52 km from New Haflong, alt. 273 m, on bark, 01.04.2017, G. K. Mishra, LWG-17-029690. – Himachal Pradesh, Bilaspur district, Namhol, Tepra, Bahadurpur, alt. 1,500–2,000 m, on tree trunk, 04.04.2003, D. K. Upreti, LWG-03-001339; Arki, Sakni forest, alt. 1,250 m, on bark, 04.12.2000, S. Nayaka, LWG-20-86731/B. – Maharashtra, Pune city, Thamini, alt. 600 m, on *Allophylus* bark in scrub forest, 25.09.1999, S. Nayaka, LWG-99-86210.

## Oxneria S. Y. Kondr. et Kärnefelt

Type: Oxneria alfredii (S. Y. Kondr. et Poelt) S. Y. Kondr. et Kärnefelt

*Oxneria* is represented with six species in the world (Fedorenko *et al.* 2009, 2012, Kondratyuk and Kärnefelt 2003), two of which are known from India.

- 1 Soralia of marginal crescent-shaped slit to widely gaping helmet-like *O. huculica*
- Soralia with soredious/blastidious mass on underside of the thallus
   *O. ulophyllodes*

**Oxneria huculica** S. Y. Kondr., Flora Lish. Ukr. (Kiev) 2(3): 435 (2010). – Thallus rounded, rosette-like at first, then forming irregular aggregations, dull brownish yellow with ± numerous darker orange apothecia in centre and widely gaping helmet-shaped soralia throughout with somewhat greenish yellow soredious mass (Kondratyuk *et al.* 2010). **Chemistry**: Thallus, apothecial disc and epihymenium K+ purple, C–, Pd–: parietin (major), fallacinal (major), emodin, teloschistin (major) and parietinic acid present in TLC. **Ecology and distribution**: It grows on bark between altitudes of 1,662–3,500 m in Jammu & Kashmir and Himachal Pradesh.

**Representative specimens examined**: Jammu & Kashmir, Anantnag district, Achabal Mt, alt. 2,267 m, on bark of pine tree, 20.03.1970, P. N. Mujoo, LWG-LWU-70.24, LWG-LWU-70.29; Srinagar district, Sankaracharya Hill, alt. 1,734 m, on bark of tree, 20.04.1970, P.

366

N. Mujoo, LWG-LWU-70.63; Garden of the drug lab, alt. 1,667 m, on bark of tree, 30.10.1953, D. D. Awasthi, LWG-AWAS-2619. – Himachal Pradesh, Kinnaur district, Rikong Pev., alt. 2,700 m, on bark, 24.10.1978, A. Singh & D. K. Upreti, LWG-L18278, Racksham-Chitkul, alt. 3,500 m, on *Acer* tree, 05.11.2003, D. K. Upreti, R. Srivastava & Prakash, LWG-03-002758; Shimla district, Theog, 3 km towards Chaulla, on peach bark, 09.05.2002, S. Nayaka & R. Srivastava, LWG-02-79034.

*Oxneria ulophyllodes* (Räsänen) S. Y. Kondr. et Kärnefelt, Ukr. bot. Zh. 60(4): 432 (2003). – The species is characterised by loosely adnate thallus producing marginal blastidia and numerous *Oxneria*-type rhizines projecting beyond the thallus (Joshi 2008). **Chemistry**: Upper surface K+ purple, C–, Pd–, I–: parietin, fallacinal, emodin, teloschistin and parietinic acid present in TLC. **Ecology and distribution**: A common and widespread species growing on bark or rocks in open to semi-open habitats, but also in ± shady areas in temperate regions of Himachal Pradesh, Jammu & Kashmir and Uttarakhand. **Taxonomic note**: Part of previous records of *Oxneria ulophyllodes* may belong to the newly described species *Gallowayella awasthiana* (Kondratyuk *et al.* 2018*b*).

**Representative specimens examined**: Himachal Pradesh, Shimla district, Rohodu, Larote, Chanshal Pass, HSP-2, on rock, alt. 4,150 m, 25.08.2016, R. Bajpai, LWG-16-030286. Parbati river valley, Bhaudag Thaj, alt. 3,300 m, on tree trunk, 25.06.1975, D. D. Awasthi & K. Dange, LWG-LWU-75.357. – Jammu & Kashmir, Anantnag district, Achbal Mountain, alt. 2,040–2,100 m, on *Pinus* bark, 20.03.1970, P. N. Mujoo, LWG-LWU-70.24, LWG-LWU-70.29. – Uttarakhand, Chamoli district, Badrinath, alt. 3,150 m, on rocks, 28.09.1976, K. Dange, LWG-LWU-76.791; Uttarkashi district, Govind Wildlife Sanctuary, en route to Devkyara, Bencha, near Obra Devi temple, alt. 2,334 m, on rock, 16.10.2016, S. Nayaka, LWG-16-030808; Near bridge of Supin and Obra Ghat, alt. 2,065 m, on rock, 15.10.2016, S. Nayaka, LWG-16-030813.

## Oxneriopsis S. Y. Kondr., Upreti et J.-S. Hur

Type: Oxneriopsis oxneri (S. Y. Kondr. et Søchting) S. Y. Kondr., Upreti et J.-S. Hur

The genus *Oxneriopsis* is represented by two species in the world (Kondratyuk *et al.* 2017*a*), only one of them is found in India.

**Oxneriopsis bassiae** (Ach.) S. Y. Kondr., Upreti et J.-S. Hur, **comb. nova** – MycoBank No.: MB 832443 – Basionym: *Lepraria bassiae* Willd. ex Ach., Meth. Lich., p. 5 (1803).  $\equiv$  Caloplaca bassiae (Willd. ex Ach.) Zahlbr., Cat. Lich. Univ. 7: 78 (1930); Wetmore, Bryologist 107(3): 289 (2004).  $\equiv$  Gyalolechia bassiae (Ach.) Søchting, Frödén et Arup ex Ahti, Nordic J. Bot. 31(1): 70 (2013). – This species is characterised by a light yellow-orange to yellowish grey thallus surrounded by a black prothallus, orange coralloid isidia, biatorine apothecia and an inspersed hypothecium (Joshi 2008). **Chemistry**: Thallus, apothecial disc and epihymenium K+ purple, C–, Pd–, I–: parietin, fragilin present in TLC. **Ecology and distribution**: It is a common species in India and widely distributed

in tropical, subtropical and temperate regions of Andaman & Nicobar Islands, Arunachal Pradesh, Assam, Bihar, Himachal Pradesh, Jammu & Kashmir, Jharkhand, Madhya Pradesh, Orissa, Rajasthan, Sikkim, Tamil Nadu, Uttarakhand and Uttar Pradesh.

Representative specimens examined: Andaman Islands, Middle Andaman, Long Island, 27.03.1961, A. Singh, 89404 (LWG). - Assam, Dima Hasao district, Umrangso, from 8 miles towards Kopili, near Power Hose, alt. 652 m, on bark, 07.05.2017, D. K. Upreti, LWG-17-029688. North Cachar Hills district, Haflong, 01.08.2005, D. K. Upreti & J. Rout, LWG-05-034682. - Bihar, Paschim Champaran district, Don Hills, SW Gadhi Campart, 20.02.1995, D. K. Upreti & J. Tandon, LWG-213256. - Himachal Pradesh, Solan district, Nalagarh Baddi Dasora fort, alt. 500 m, 08.12.2000, S. Nayaka, LWG-2085649. - Jammu & Kashmir, Jammu district, Jammu University Botanical Garden, alt. 305 m, 06.10.2004, M. A. Sheikh & A. K. Raina, LWG-04-004571. – Jharkhand, Ranchi district, I. L. R. L. Namkum, 13.08.1997, S. Chatterjee, LWG-L 69766. – Madhya Pradesh, Anoopur district, Amarkantak, Mai ki Bagia, alt. 603 m, on Shorea robusta trunk, 23.03.2004, D. K. Upreti, S. Nayaka & Satya, LWG-04-002434, LWG-04-002435, LWG-04-002439/C. - Orissa, Berhampur district, Taptapani, alt. 900 m, 03.1948, D. D. Awasthi, LWG-AWAS-392. - Rajasthan, Sirohi district, Mt Abu, alt. 1,200–1,350 m, 16.09.1985, D. D. Awasthi & G. Awasthi, LWG-LWU-85.65, LWG-LWU-85.68. - Sikkim, South Sikkim, Namchi, 15 km towards Jorthang, alt. 1,000 m, 01.04.2001, D. K. Upreti & S. Chatterjee, LWG-219562, LWG-219572. - Tamil Nadu, Kambam district, Meghamalai Wildlife Sanctuary, Mattuthulu, alt. 1,000 m, 21.03.1999, S. Nayaka, LWG-99-75930. – Uttarakhand, Dehra Dun district, Dholi Ghat, on the way to Lansdown, alt. 1,650 m, 12.10.1964, A. Singh, LWG-68007; Mussoorie/Chakrata Hills, on the way to Municipal garden, Joshi, LWG-LWU-75134. - Uttar Pradesh, Balrampur district, Rampur Dam, near water body, 27° 51.514' N, 82° 04.255' E, alt. 406 ft, on bark, 18.05.2018, K. K. Ingle, LWG-18-034605; Gandhela Nala, 27° 49.533' N, 82° 08.996' E, alt. 531 ft, on bark, 20.05.2018, K. K. Ingle, LWG-18-034606; Sonpathri, 27° 51.661' N, 82° 09.284' E, alt. 382 ft, on bark, 19.05.2018, K. K. Ingle, LWG-18-034607.

# Pachypeltis Søchting, Arup et Frödén

Type: Pachypeltis invadens Søchting, Frödén et Arup in Arup et al.

Four species of the genus *Pachypeltis* were proposed (Arup *et al.* 2013), while combinations for three of them were proposed only on the basis of nrITS phylogeny results. A single species is found in India.

**Pachypeltis intrudens** (H. Magn.) Søchting, Frödén et Arup, Nordic J. Bot. 31(1): 48 (2013). – It is characterised by convex deeply reddish orange thalline areoles and concolorous immersed apothecia (Kondratyuk *et al.* 2004). **Chemistry**: Thallus, apothecial disc and epihymenium K+ purple, C–, Pd–: parietin present in TLC. **Ecology and distribution**: The species is known from mountainous areas of Middle Asian countries. It is new to India, growing on rocks at an altitude of 4,000 m in Himachal Pradesh.

**Representative specimen examined**: NW Himalayas, Kangra district, Mulh, alt. 14,000 ft, 03.08.1952, O. A. Höeg, LWG-LWU-1600.

# Polycauliona Hue

## Type: Polycauliona coralloides (Tuck.) Hue

According to the modern concept of Arup and colleagues (Arup *et al.* 2013), 43 species have been proposed to belong to the genus *Polycauliona*. However, later it was shown that the *Polycauliona* clade is rather polyphyletic (Kondratyuk *et al.* 2014*b*, 2017*a*). A single species of this genus is present in the Indian Himalayan region.

*Polycauliona inconspecta* (Arup) Arup, Frödén et Søchting, Nordic J. Bot. 31(1): 52 (2013). – It is characterised by the often abundant orange-yellow apothecia dominating over the thallus, which usually consists of yellow, convex, scattered to contiguous areoles. In addition, the apothecia are, in specimens with thallus, characteristically initiated in convex to subglobular areoles (Arup 1995*a*, *b*). **Chemistry**: Thallus and apothecia K+ purple, KC–, C–, Pd–, I–: parietin (major) and small amounts of emodin, teloschistin, parietinic acid, and maybe traces of fallacinal present in TLC. **Ecology and distribution**: The species is reported from temperate region of Maharashtra.

**Representative specimens examined**: Maharashtra, Amravati district, Gavilgad, 14.10.2007, U. V. Makhija & B. C. Behra, AMH-07.126; Kolhapur district, Panhala, 09.09.1988, P. G. Patwardhan & M. B. Nagarkar, AMH-88.101; Nashik district, Trimbakeshar Brahmagiri, 03.08.1974, M. B. Nagarkar & A. V. Prabhu, AMH-74.247; Pune district, Durgwadi, 17.09.2004, U. V. Makhija, AMH-04.153.

# Pyrenodesmia A. Massal.

Type: Pyrenodesmia chalybaea (Fr.) A. Massal.

The genus *Pyrenodesmia* s. str. is represented by six species in the world (Arup *et al.* 2013). Two species are known from India.\*

- 1 Thallus blue-grey or greyish, areolate, fimbriate hypothallus, apothecia small, numerous, immersed in the thallus and without white pruinose thalline margin *P. chalybaea*
- Thallus grey areolate, hypothallus is lacking, apothecia are large with often white pruinose thalline margin
   *P. variabilis*

*Pyrenodesmia chalybaea* (Fr.) A. Massal., Atti Inst. Veneto Sci., Lett. ed Arti, Sér. 2, 3(3): 123 (1852). – This species is characterised by crustose, areolate to coarsely rimose-areolate greyish thallus with fimbriate black prothallus, numerous small apothecia, brownish red to blackish apothecial disc with concolorous proper margin, thalline margin ± present, parathecium of oval to indistinct cells, algal cells absent in amphithecium, 6–14 × 3–6 µm ascospores, \* See also four more species, under *Caloplaca* (i.e. *C. aractina, C. diphyodes, C. haematites*, and *C. trascaspica*).

pycnidia numerous, ostiole brownish black to black (Joshi 2008). **Chemistry**: Thallus K+ yellow, KC–, C–, Pd–, I–; apothecial disc K+ purple or K–. Epihymenium K+ faint purple: atranorin present in TLC. **Ecology and distribution**: It grows along with *Squamulea subsoluta* over boulders in the tropical regions of Madhya Pradesh and Tamil Nadu.

**Representative specimens examined**: Madhya Pradesh, Anuppur district, Amarkantak, 10 km before Kabir Chabutra (Attaria), alt. 510 m, on quartz rocks, 22.03.2004, D. K. Upreti, S. Nayaka & Satya, LWG-04-002372, LWG-04-002359/B; Hoshangabad district, Pachmarhi, on the way to a little fall, alt. 1,050 m, on rock, 24.01.1973, S. R. Singh, LWG-73-135. – Tamil Nadu, Chennai, Pulboli, LHS, alt. 1,030 m, on rock, 25.07.2000, G. Hariharan & Balaji, MSSRF-CS12a.

*Pyrenodesmia variabilis* (Pers.) A. Massal., Atti Inst. Veneto Sci., Lett. ed Arti, Sér. 2, 3(3): 125 (1852). – This species is characterised by grey-areolate thallus, black apothecia with often white pruinose thalline margin, stout paraphyses and large ascospores (Joshi 2008). **Chemistry**: Thallus and apothecial disc K– to K+ weak purple, KC–, C–, Pd–; epihymenium K+ weakly purple, I+ blue: no lichen substance is present in TLC. **Ecology and distribution**: The species grows over calcareous rocks in alpine regions of Himachal Pradesh, Jammu & Kashmir and Uttarakhand.

**Representative specimens examined**: Himachal Pradesh, Kangra district, Khybar, on rock, 10.08.1952, O. A. Höeg, LWG-AWAS-1661, LWG-AWAS-1669; Lahul Spiti district, Spiti valley, Lithang, alt. 3,400 m, on exposed rocks, 05.08.2002, D. K. Upreti & P. K. Divakar, LWG-02-000116/B. – Jammu & Kashmir, Leh district, Ganglas area, alt. 4,000 m, on exposed rocks, 08.08.2003, D. K. Upreti & S. Chatterjee, LWG-03-001814/B. – Uttarakhand, Chamoli district, Malari, on rocks, 24.09.2006, S. Rawat, LWG-06-006776.

# Rufoplaca Arup, Søchting et Frödén

Type: Rufoplaca subpallida (H. Magn.) Arup, Søchting et Frödén

A total of seven species of the genus *Rufoplaca* has been reported in the world at first (Arup *et al.* 2013) and three more species were described from Eastern Asia (Kondratyuk *et al.* 2017*b*, 2018*b*, 2019*a*), two of them are known from India.

- 1 Thallus greyish to black, minutely areolate, apothecial disc dark ferrugineus *R. scotoplaca*
- Thallus indistinct whitish grey, apothecial disc rust red **R.** arenaria

*Rufoplaca arenaria* (Pers.) Arup, Søchting et Frödén, Nordic J. Bot. 31(1): 74 (2013). – This species is mainly characterised by indistinct whitish grey thallus, numerous apothecia with ellipsoid to sickle shaped ascospores having narrow isthmus (Joshi 2008). **Chemistry**: Thallus K–, KC–, C–, Pd–; apothecial disc and epihymenium K+ purple: parietin present in TLC. **Ecology and distribution**: Saxicolous species growing on exposed rocks in association with *Acarospora, Aspicilia, Buellia, Porpidia* and *Rhizocarpon* between elevations of 2,750–4,700 m in Himachal Pradesh, Jammu & Kashmir and Uttarakhand.

**Representative specimens examined**: Himachal Pradesh, Lahul Spiti district, Baralacha La Pass, top area, alt. 4,700 m, on exposed rocks, 04.08.2003, D. K. Upreti & S. Chatterjee, LWG-03-001772. – Jammu & Kashmir, Baramullah district, Gulmarg, on the way to Khalinmarg, alt. 2,750 m, on rocks, 23.08.2005, M. Sheikh, LWG-05-034682; Leh district, Ladak, Khardungla Pass area, alt. 4,700 m, on exposed rocks, 08.08.2003, D. K. Upreti & S. Chatterjee, LWG-03-001810. – Uttarakhand, Chamoli district, before Malari, on the way to Niti, alt. 3,086 m, on exposed rocks, 19.08.2007, D. K. Upreti & S. Nayaka, LWG-07-011223.

**Rufoplaca** scotoplaca (Nyl.) Arup, Søchting et Frödén, Nordic J. Bot. 31(1): 74 (2013). – The species is characterised by the minutely areolate greyish black thallus and ferrugineus to ferrugineus brown apothecial disc, 0.2–0.4 mm diam. apothecia, thin, persistent, thalline margin, concolorous with disc,  $10-12 \times 7-9 \mu m$  ascospores, and 4.5  $\mu m$  thick septum (Singh 1981). **Chemistry**: Thallus K–, KC–, C–, Pd–; apothecial disc and epihymenium K+ purple: parietin present in TLC. **Ecology and distribution**: The species is reported from Manipur and Sikkim (Singh 1981).

# Rusavskia S. Y. Kondr. et Kärnefelt

Type: Rusavskia elegans (Link) S. Y. Kondr. et Kärnefelt

A total of 19 species of the genus *Rusavskia* are known in the world (Kondratyuk and Kärnefelt 2003, Kondratyuk *et al.* 2017*a*, 2020*a*) and six species are known from India.

1	Thallus with soredia or isidia	2
_	Thallus without soredia or isidia	5
2	Thallus sorediate, soredia granular, apothecia rare	R. sorediata
_	Thallus isidiate, isidia cylindrical to globose, apothecia are sent	present or ab- 3
3	Thallus reddish orange, isidia granular to prolonged	R. granulifera
_	Thallus greenish to yellowish or different colour, isidia lobule-like	finger-like or 4
4	Thallus saxicolous, lobes shorter and narrower, isidiar hizines simple if present, apothecia present	a funnel-like, <b>R. indica</b>

Thallus corticolous, distinctly widened towards the peripheral portion, finger- or lobule-like isidia and uplifted gall-like aggregations, holdfast-like rhizines, and apothecia absent
 *R. upretii*

- 5 Thallus reddish orange, pseudocyphellae absent, apothecia usually present *R. elegans*
- Thallus dull yellowish orange, pseudocyphellae present, apothecia rarely observed
   *R. indochinensis*

*Rusavskia elegans* (Link) S. Y. Kondr. et Kärnefelt, Ukr. Bot. Zh. 60(4): 434 (2003). – It is mainly characterised by reddish orange, effigurate thallus attached to the substratum by means of small hapters and presence of lower cortex (Joshi 2008). **Chemistry**: Thallus K+ purple, KC–, C–, Pd–, I–: parietin (major), fallacinal, emodin, teloschistin and parietinic acid present in TLC. **Ecology and distribution**: It occurs in temperate and alpine regions of Himachal Pradesh, Jammu & Kashmir, Sikkim and Uttarakhand.

**Representative specimens examined**: Himachal Pradesh, Kangra district, one mile S of Sangam, on boulders, 06.08.1952, O. A. Höeg, LWG-AWAS-1625; Shimla district, Rohodu, Larote, Chanshal Pass, HSP-2, alt. 3,632 m, on rock, 24.08.2016, R. Bajpai, LWG-16-030318. – Jammu & Kashmir, Anantnag district, Pahalgam, on the way to Chandanwari, alt. *ca* 2,700 m, on boulders, 29.06.1977, K. Dange, LWG-LWU-77.275, LWG-LWU-77.296, LWG-LWU-77.309, LWG-LWU-77.313, LWG-LWU-77.324, LWG-LWU-77.333; Khardungla Pass area, alt. 4,700–5,000 m, on rocks, 08.08.2003, D. K. Upreti & S. Chatterjee, LWG-03-001800, LWG-03-001808. – Uttarakhand, Bageshwar district, Pindari Glacier; Phuria to Mirtoli, alt. 3,450 m, on stones and rocks, 11.06.1970, D. D. Awasthi, LWG-AWAS-7734; Phurkia to Zero Point, alt. 3,210–3,660 m, on rock, 14.05.2007, S. Joshi & Y. Joshi, LWG-07-008901, LWG-07-008926; Pithoragarh district, Beiju Milam Glacier, alt. 3,420 m, on rock, 20.10.2007, S. Joshi, LWG-07-010541.

*Rusavskia granulifera* (Giralt, Nimis et Poelt) S. Y. Kondr., Ukr. Bot. Zh. 60(4): 434 (2003). – The species is mainly characterised by granular to somewhat prolonged isidiate reddish orange foliose thallus having numerous apothecia (Joshi 2008). **Chemistry**: Upper surface K+ purple, KC–, C–, Pd–, I–: parietin (major), fallacinal, emodin, teloschistin and parietinic acid present in TLC. **Ecology and distribution**: Saxicolous species growing between altitudes of 3,700–4,000 m in Uttarakhand.

**Representative specimens examined**: Uttarakhand, Uttarakashi district, Govind Wildlife Sanctuary, en route to Devkyara, 3 km from Jaire, alt. 3,733 m, on rock, 17.10.2016, S. Nayaka, LWG-16-030807; Devkyara, grassland, alt. 4,040 m, on rock, 18.10.2016, S. Nayaka, LWG-16-030812.

*Rusavskia indica* S. Y. Kondr. et Upreti, Acta Bot. Hung. 59(1–2): 197 (2017). – It is characterised by narrower thalline lobes, narrower marginal zone without isidia or soredia, isidiate/schizidiate, which are very unstable in early stages and can be easily damaged/broken, and leaving characteristic spots (funnel-like deepening in cortical layer), wider ascospores, septum, and in growing on different substrate (Kondratyuk *et al.* 2017*a*). **Chemistry**: Thallus and epihymenium K+ crimson purple, sometime blackish purple in places, K–, C–, Pd–: chemistry was not studied further by TLC. **Ecology and** 

**distribution**: The species grows on bark of coniferous trees, as well as on rock in Andaman Islands, Jammu & Kashmir, Himachal Pradesh and Uttarakhand.

**Representative specimens examined**: Andaman Islands, Middle Andaman, Long Island, sea level, on rock, 27.03.1961, A. Singh, LWG-89405. – Himachal Pradesh, Lahul Spiti district, Spiti Valley, 7 km before Pagma, from Kaza side, on rock, alt. 3,700 m, 05.08.2002, D. K. Upreti & P. K. Divakar, LWG-02-00104. – Jammu & Kashmir: Anantnag district, Baltal, on rock, alt. 2,700 m, 29.08.1982, A. Singh, LWG-13917; Pahalgam, on the way to Chandanwari, on rock, alt. 2,700 m, 29.06.1977, K. Dange, LWG-LWU-77.324, LWG-LWU-77.333, LWG-LWU-77.313, LWG-LWU-77.396, LWG-LWU-77.275. – Uttarakhand, Bageshwar district, near Pindari Glacier, Mirtoli to ridge of moraine, on rock, alt. 4,000 m, 11.06.1970, D. D. Awasthi, LWG-AWAS-7704; Chamoli district, Badrinath, Mana village, on rocks, 21.06.2005, V. Shukla & Y. Joshi, LWG-05-005371.

*Rusavskia indochinensis* S. Y. Kondr., G. K. Mishra, S. Nayaka et D. K. Upreti, Acta Bot. Hung. 62(1–2): 94 (2020). – This species is similar to *Zeroviella* species (i.e. *Z. digitata, Z. domogledensis* and *Z. papillifera*), especially after having dull yellow-orange thallus with pseudocyphellae, but differs in the lack of isidia-like formations (Kondratyuk *et al.* 2020*a*). In having somewhat palmate terminal portions of the thalline lobes (sometimes they are divided in terminal portions into 5–7 sublobules in *R. indochinensis*) it is similar to *Zeroviella digitata* (S. Y. Kondr.) S. Y. Kondr. et Hur, endemic species of southeastern Europe (Ukrainian Crimea), but differs in having much larger measurements of lobes and secondary sublobules, as well as in the lack of isidia-like formations (Kondratyuk *et al.* 2020*a*). **Chemistry**: Thallus and epihymenium K+ crimson purple, C–, Pd–: chemistry was not studied further by TLC. **Ecology and distribution**: It grows on siliceous rock outcrops. It is known from scattered and distant localities in southern part of Asia (India and China) so far.

**Representative specimens examined**: Himachal Pradesh, Kullu district, Kasol village, on the way to Manikaran, on a rock with mosses. Lat.: 32° 0.795′ N; Long.: 77° 19.319′ E; Alt.: 1,777 m a.s.l. Coll.: Bajpai, R., 01.06.2013 (LWG-13-019788, paratype). – Uttarakhand, Chamoli district, 17 km before Malari, on the way to Niti, alt. 2,462 m, on exposed rock. Coll.: Upreti, D. K. & Nayaka, S., 19.08.2007 (LWG-07-011210, holotype).

*Rusavskia sorediata* (Vain.) S. Y. Kondr. et Kärnefelt, Ukr. Bot. Zh. 60(4): 434 (2003). – The species is mainly characterised by horizontal, foliose thallus having laminal isidia breaking into soredia (Joshi 2008). **Chemistry**: Upper surface K+ purple, KC–, C–, Pd–, I–: parietin (major), fallacinal, emodin, teloschistin and parietinic acid present in TLC. **Ecology and distribution**: Saxicolous species growing in temperate and alpine regions of Andaman Islands, Himachal Pradesh, Jammu & Kashmir and Uttarakhand.

**Representative specimens examined**: Himachal Pradesh, Kinnaur district, Recong Peo, in and around Kalpa, alt. 2,950 m, on rock, 03.11.2003, D. K. Upreti, R. Srivastava & Prakash, LWG-03-002642. – Jammu & Kashmir, Anantnag district, Pahalgam, Baltal, alt. 2,700 m, on rock, 29.08.1982, A. Singh & D. K. Upreti, LWG-13917. – Uttarakhand, Bageshwar district, Martoli plain, near Pindari, alt. 3,750 m, on rock, 27.05.1972, A. Singh, LWG-

91982; Chamoli district, Bhimpul, on rock, 21.06.2005, V. Shukla & Y. Joshi, LWG-05-004996, LWG-05-005244, LWG-05-005246, LWG-05-005346.

*Rusavskia upretii* S. Y. Kondr., G. K. Mishra et S. Nayaka, Acta Bot. Hung. 59(1–2): 202 (2017). – The species is characterised by dispersed, scattered, and lax thalline lobes attached to the substrate, distinctly widened towards the peripheral portion, not forming regular rosette-like thalli, finger-like or lobule-like isidia forming spherical, uplifted gall-like aggregations, as well as rhizine-like holdfast (Kondratyuk *et al.* 2017*a*). **Chemistry**: Not studied. **Ecology and distribution**: The species grows on siliceous rocks in Uttarakhand at an altitude of 3,300 m.

**Representative specimens examined**: Uttarakhand, Chamoli district, 10 km before Gamsali, on the way to Niti, alt. 3,300 m, on rocks under *Cedrus deodara* forest, 20.08.2007, D. K. Upreti & S. Nayaka, LWG-07-011218, LWG-07-011218/B.

Scythioria S. Y. Kondr., Kärnefelt, Elix, A. Thell et J.-S. Hur

Type: Scythioria phlogina (Ach.) S. Y. Kondr., Kärnefelt, Elix, Thell et J.-S. Hur

Three species of the genus are known in the world (Kondratyuk *et al.* 2014*b*), one of them is reported from India.

*Scythioria phlogina* (Ach.) S. Y. Kondr., Kärnefelt, Elix, A. Thell et J.-S. Hur, Acta Bot. Hung. 56(1–2): 164 (2014). – The species is characterised by a yellow to yellowish orange areolate thallus, convex areoles, round to irregular soredia arising marginally spreading over the surface (Joshi 2008). **Chemistry**: Thallus and soredia K+ purple, KC–, C–, Pd–: parietin present in TLC. **Ecology and distribution**: Corticolous species growing on bark of *Cedrus deodara* and *Acacia nilotica* between elevations of 1,300–1,750 m in Madhya Pradesh and Uttarakhand.

**Representative specimens examined**: Madhya Pradesh, Dindori district, 7 km before Karangia from Gorakhpur, alt. 1,300 m, on *Acacia nilotica* tree trunk, 05.07.2005, D. K. Upreti, S. Nayaka & Satya, LWG-05-005519/B. – Uttarakhand, Chamoli district, Juma area, alt. 3,200 m, on wood, 24.09.2006, S. Rawat, LWG-06-006241; Pauri district, Pauri, Kandoliya, on bark of *Cedrus deodara*, 19.06.2005, V. Shukla & Y. Joshi, LWG-05-005137.

## Squamulea Arup, Søchting et Frödén

Type: Squamulea subsoluta (Nyl.) Arup, Søchting et Frödén

Seven species of the cosmopolitan genus *Squamulea* are known in the world (Arup *et al.* 2013), three of them have been reported from India, as well as one species described here as new.

- 1 Prothallus present, black, ascospores narrowly ellipsoid, 7–15 × 4–7 μm *S. subsoluta*
- Prothallus absent, ascospores ellipsoid, 8–14 × 4.8–7 μm
- 2 Thallus areolate to subsquamulose, with short marginal lobes, cortex without necral layer *S. parviloba*
- Thallus squamulose, ascending, often subimbricate, cortex with necral layer
   3
- 3 Ascospores wide, 5.5–7 µm wide
- Ascospores narrower, 4.5–6 μm wide

*Squamulea parviloba* (Wetmore) Arup, Søchting et Frödén, Nordic J. Bot. 31(1): 56 (2013). – This species is characterised by areolate to subsquamulose thallus with short marginal lobes and margins of areoles having numerous short lobules. **Chemistry**: Thallus, apothecial disc and epihymenium K+ purple, C–, Pd–: parietin present in TLC. **Ecology and distribution**: It grows along with *Rinodina* and *Endocarpon* spp. between elevations of 1,305–2,800 m in Himachal Pradesh, Tamil Nadu and Uttarakhand.

**Representative specimens examined**: Himachal Pradesh, Shimla district, Narkanda, 3–4 km towards Hatu Peak, alt. 2,800 m, on rock, 14.05.2002, S. Nayaka & R. Srivastava, LWG-02-67173. – Tamil Nadu, Palni Hills, Hill view, below Perumal Malai, alt. 1,305 m, on stones, 05.01.1970, D. D. Awasthi & K. P. Singh, LWG-LWU-70-443. – Uttarakhand, Pithoragarh district, Gori Ganga Catchment, East Ghandhura, alt. 1,600–2,000 m, on rock, 03.10.2002, V. Pant, LWG-02-000872.

*Squamulea squamosa* (B. de Lesd.) Arup, Søchting et Frödén, Nordic J. Bot. 31(1): 56 (2013). – This species is characterised by yellow-orange, squamulose thallus with uplifted margins, occasionally with 0.2–0.6 mm wide lobes, cortex with necral layer, apothecia with persistent, smooth to  $\pm$  crenulate thalline margin concolorous with thallus, hypothecium and parathecium paraplectenchymatous, paraphyses with 2–3 slightly swollen tip cells, ascospores 8.0–12.0 × 4.8–6.0 µm, isthmus 2.8–3.0 µm (Joshi 2008). **Chemistry**: Thallus K+ purple, KC–, C–, Pd–: apothecial disc and epihymenium K+ purple: parietin present in TLC. **Ecology and distribution**: The species grows on siliceous rocks at an altitude of 3,000 m in Uttarakhand.

**Representative specimens examined**: Uttarakhand, Uttarkashi district, Govind Wildlife Sanctuary, en route to Devkyara, towards Bencha, alt. 2,042 m, on rock, 15.10.2016, S. Nayaka, LWG-16-030810.

*Squamulea subsoluta* (Nyl.) Arup, Søchting et Frödén, Nordic J. Bot. 31(1): 56 (2013). – The species is characterised by yellowish orange, areolate to subsquamulose or squamulose thallus with slightly uplifted margins and the paraplectenchymatous hypothecium and medulla (Joshi 2008). **Chemistry**: Thallus,

2

S. squamosa

S. uttarkashiana

apothecial disc and epihymenium K+ purple, C–, Pd–: parietin present in TLC. **Ecology and distribution**: It is one of the most common species growing over non-calcareous rocks, but sometimes it grows on calcareous rocks and rarely on barks in Himachal Pradesh, Madhya Pradesh, Tamil Nadu and Uttarakhand.

**Representative specimens examined**: Himachal Pradesh, Shimla district, Rohodu, Larote, Chanshal Pass, HSP-2, alt. 3,632 m, on rock, 24.08.2016, R. Bajpai, LWG-16-030321. – Madhya Pradesh, Anoopur district, Amarkantak, 3 km from Jwaleshwar, alt. 603 m, on rock, 23.03.2004, D. K. Upreti, S. Nayaka & Satya, LWG-04-002840, LWG-04-002851. – Tamil Nadu, Palni Hills, Oothu area, alt. 1,050–1,200 m, 04.01.1970, D. D. Awasthi & K. P. Singh, LWG-LWU-70.361; Chennai, Kevalankadu, Thonimalai, alt. 1,000 m, on rock, 18.02.2002, G. N. Hariharan & P. Balaji, MSSRF-TH37. – Uttarakhand, Almora district, Almora, Thapalia village, G. B. Tewaris house, alt. 1,500 m, on lime plaster, 03.05.1988, D. K. Upreti, LWG-L18397; Chamoli district, Joshimath, Jogifall, on rock, 22.06.2005, V. Shukla & Y. Joshi, LWG-05-005266.

# Squamulea uttarkashiana S. Y. Kondr., Upreti, Nayaka & A. Thell, spec. nova (Figs 4, 5, 8)


MycoBank No.: MB 832444

Similar to Huriella loekoesiana, but differs in having narrower ascospore septum as well as in forming separate branch within the Squamulea clade of the subfamily Xanthorioideae after nrITS1/ITS2 sequences (Fig. 4).

Type: India, Uttarakhand, Uttarkashi district, Govind Wildlife Sanctuary, en route to Devkyara, 5 km from Obradevi Temple, alt. 2,768 m, 16.10.2016, S. Nayaka, LWG-16-020398 (holotype); the same locality, LWG-16-020397, LWG-16-020399 (isotypes).

Thallus from (5–)7–12 mm across to much larger aggregations to several cm across, crustose, areolate-squamulose, dull yellowish brown or dull brownish orange-yellow, mostly numerous apothecia, very indistinctly concolorous with thallus. Areoles from very small, 0.1–0.2 mm across and very thin to 0.5–1.0(–1.5) mm across, often somewhat flattened and elongated along the thallus margin, giving an impression of a lobate thallus, to 0.7–1.0 mm long with somewhat lighter, dull yellowish edge; areole edges mostly closely attached to the substrate (not ascending!). In section thalline areoles to (100–) 170–250 µm thick, cortical layer paraplectenchymatous to 30–40(–70) µm thick, cell lumina 7–12(–17) µm long/across slightly vertically elongated; medulla throughout paraplectenchymatous; algal cells 12–19(–21) µm diam./ across, trebouxioid. Apothecia (0.15–)0.2–0.4(–0.6) mm diam., and to 0.3 mm thick in section, mostly very indistinct, 1–2 per areole, very small and concolorous with thallus, dull yellowish brown or brownish yellow, more or less immersed at

first, biatorine or lecanorine to zeorine within the same thallus; thalline margin to 0.1 mm wide if apothecia lecanorine, dull yellowish brown or brownish vellow; own margin to 0.02–0.04 mm wide slightly lighter dull vellowish orange if apothecia zeorine, and disc somewhat darker, brownish orange to pale brown, sometimes to dull brownish yellow or somewhat dull pink brownish, plane and usually distinctly uplifted above the level of thalline areoles; in section lecanorine, thalline exciple to 120-150 µm wide, especially in the lower lateral portion, cortical layer to 20-30 µm thick well developed, paraplectenchymatous, cell lumina angular to 8–10 µm diam./across; true exciple to 70–80 µm thick in the uppermost lateral portion, to 15–20 µm thick in lower lateral portion, of textura globosa/paraplectenchymatous with rounded cell lumina, in basal portion to 20-30(-40) µm thick, paraplectenchymatous with rounded cell lumina to 10-13 µm diam./across; hymenium 60-70 µm high, epihymenium to 5–10 µm thick, paraphyses slightly swollen towards the tips to 3.5–4.5 μm diam.; subhymenium to 100–150 μm thick, hyaline, without oil droplets; algal zone to 100 µm thick in lateral portion, algal cells to (8–)12–21 µm diam.; asci 8-spored, to 52  $\times$  17  $\mu$ m, often with ascospores of various size within the same ascus (better seen in K); ascospores widely ellipsoid, sometimes one cell



*Fig. 8. Squamulea uttarkashiana* (holotype, LWG), enlarged portion with apothecia (lower left), section of apothecium. Scale: 50 μm

Acta Bot. Hung. 62, 2020

is larger than the other,  $(8-)10-10.5 \times 4.5-6 \mu m$  in water, and  $(9-)10-13(-14) \times (5-)5.5-7(-8) \mu m$  in K, ascospores septum  $(1.5-)1.75-2.5(-3) \mu m$  in water and becoming much wider to  $(2.5-)3-6 \mu m$  in K. Conidiomata with darkish orange/reddish portion at the ostiole/tips, to 100  $\mu m$  diam. and to 170  $\mu m$  high; conidia widely ellipsoid or widely bacilliform  $(2.5-)3.2-4.0 \times 1.2-1.5(-1.8) \mu m$ . **Chemistry**: Cortical layer of thallus and thalline exciple, epihymenium and outermost portion of true exciple K+ purple, sometimes blackish purple in places (Fig. 5). **Etymology**: It is named after type locality of this species, i.e. Uttarkashi district, of Uttarakhand, India, South Asia. **Ecology and distribution**: Saxicolous species growing on siliceous rocks between elevations of 200–1,980 m in tropical to temperate regions of Himachal Pradesh, Rajasthan, Tamil Nadu, Uttar Pradesh, Uttaranchal and Uttarakhand.

Taxonomic notes: Squamulea uttarkashiana is similar to Huriella loekoesiana S. Y. Kondr. et D. K. Upreti in having somewhat areolate thallus, and in having biatorine and lecanorine apothecia within the same thallus, but differs in having narrower as cospore septum  $(1.5-)1.75-2.5(-3) \mu m$  (vs. (3.5-)4-5(-6)) µm wide), as well as in forming separate branch within the Squamulea clade of the subfamily Xanthorioideae, while apothecia (0.2-)0.3-0.4(-0.6) mm (vs. 0.2-0.4(-0.5) mm diam.), and ascospores (8-)10-10.5 × 4.5-6 μm vs. (8.5-)9-11(-12)  $\times$  (4.5)5–6 µm) are almost the same (Kondratyuk *et al.* 2017*a*). Squamulea uttarkashiana is similar to S. squamosa, but differs in having narrower ascospores (8–)10–10.5 × 4.5–6 μm (vs. (9.5–)11–12.5 × 5.5–7 μm) (Wetmore 2003). Squa*mulea uttarkashiana* is similar to *S. subsoluta*, but differs in having narrower ascospores (8–)10–10.5 × 4.5–6 µm (vs. 9.5–12.5 × 5.5–7 µm) (after Wetmore 2003). Squamulea uttarkashiana is similar to Huriella pohangensis S. Y. Kondr., L. Lőkös et J.-S. Hur, but differs in having a smaller number of apothecia per thalline areole (1–4 per areole) (vs. usually 1–7(–12) per areole), and in having lecanorine apothecia with dull brownish disc (vs. zeorine apothecia with reddish orange disc), and in having smaller ascospores (8-) 10–10.5 × 4.5–6  $\mu$ m (vs (9–) 12–14(–15) × (5.8–) 6–7  $\mu$ m) (Kondratyuk *et al.* 2018*b*). Squamulea uttarkashiana is positioned in the outermost position to all known Squamulea species in molecular analysis of nrITS of voucher specimens (SK J18 and SK J19). Its status will be clarified more precisely, when nrLSU and mtSSU data will be available for this material.

**Representative specimens examined**: Himachal Pradesh, Parbati River valley, *ca* 1,950 m, 18.06.1975, D. D. Awasthi & K. Dange, LWG-75109; Kangra district., Palampur Banchal, alt. 1,200 m, 12.05.2001, D. K. Upreti & S. Nayaka LWG-0175202. – Rajasthan, Sirohi district, Mt Abu, Crumukh, 24° 34′ 30.8″ N, 72° 43′ 10.3″ E, 1,164 m a.s.l., on rock growing together with *Caloplaca abuensis* and *Megaspora subpoliotera*, 21.03.2015, Upreti & R. Bajpai, LWG-15-025996; on rock, 15.09.1985, D. D. Awasthi & G. Awasthi, LWG-85.22, 10.06.1978, S. R. Singh, LWG-78.79. – Tamil Nadu, Salem district, Palamalai Hills, Sidheswas Mardir 11° 41′ 33.4″ N, 77° 44′ 8.5″ E, 1,480 m a.s.l., on rock, 24.07.2012, J. Aacharya,

LWG-12-028139. – Uttarakhand, Dehradun district, Mussoorie Hills, alt. 7,500 ft, 26.10.1975, M. Joshi, LWG-75.336; Mohalla-Thaplia, on tin sheet of roof, 05.06.1992, D. K. Upreti, LWG-L-13212, LWG-L-13212, Uttarkashi district, Govind Wildlife Sanctuary, en route to Ruinana, 3 km from Oola, 31° 06′ 41.9″ N, 78° 19′ 44.25″ E, 268 m, 04.06.2013, R. Bajpai, LWG-13-019808, 12.10.2015, K. K. Ingle, LWG-15-019808; Chamoli district, Joshimath, Jogifall, 22.06.2005, V. Shukla & Y. Joshi, LWG-05-005947.

# Teloschistes Norm.

## Type: Teloschistes flavicans (Sw.) Norman

The genus *Teloschistes* comprises about 151 species in the world (Søchting and Frödén 2002), however, genera *Niorma* A. Massal. and *Teloschistopsis* Frödén, Søchting et Arup were recently segregated from this genus (Arup *et al.* 2013, Kondratyuk *et al.* 2013*a*). One single species has been reported from India (Awasthi 1988, Singh and Sinha 2010).

*Teloschistes flavicans* (Swartz) Norman, Nytt Mag. Naturvidensk. 7: 229 (1853). – Thallus fruticose to subfruticose to appressed and spreading, corticolous, fairly large, 2.0–7.0(–10.0) cm in diameter, pale yellow to orange to reddish orange or more rarely pale grey; sorediate, soredia basically farinose to granular, yellow to whitish, soralia orbicular to elongated apothecia not seen. **Chemistry**: Thallus K+ purple, KC–, C–, Pd–, I–: anthraquinones: parietin (major), teloschistin, fallacinal, parietinic acid, erythroglaucin and emodin; depsidones: caloploicin (major), vicanicin, isofulgidin present in TLC. **Ecology and distribution**: It is widely distributed in warm subtropical to temperate regions of Karnataka, Kerala and Tamil Nadu.

**Representative specimens examined**: Karnataka, Shimoga district, Sagar Hosagunda Sacred Grove, alt. 624 m, on bark, 29.01.2019, D. K. Upreti, G. K. Mishra & S. Dudani, LWG-19-029319; Mysore, 15.10.1956, D. D. Awasthi, LWG-AWAS-3590. – Kerala, Idukki district, Thenmallay, Tea-Estate area, near Munnar, along roadside, alt. 1,800 m, 26.03.1985, D. D. Awasthi, R. Tewari & R. Mathur, LWG-LWU-85.344. – Tamil Nadu, Madurai district, Shembaganur-Kodaikanal, alt. 1,950 m, 22.12.1959, G. Foreau & D. D. Awasthi, LWG-AWAS-4288; Kodaikanal, alt. 2,100 m, on trees and shrubs, 20.12.1959, D. D. Awasthi, LWG-AWAS-4413.

## Upretia S. Y. Kondr., A. Thell et J.-S. Hur

Type: Upretia amarkantakana (Joshi et Upreti) S. Y. Kondr. et A. Thell

Genus *Upretia* is so far known only from India and is represented by two species (Kondratyuk *et al.* 2018*a*), while it may include more members from the Himalayan region. *Caloplaca cupreorufa* Zahlbr., known from China (Zahlbruckner 1930), and *C. cupreobrunnea* Poelt et Hinter., known from Nepal (Poelt and Hinteregger 1993), may belong to *Upretia* after having distinctly brownish thallus, as well as brownish pigment in walls of outer cortical cells too. Unfortunately, these two taxa are imperfectly known and no molecular data are available for these species so far.

1 Thallus rather thick, distinctly lobate in peripheral zone

U. amarkantakana

- Thallus thinner, more or less squamulose or areolate *U. hueana* 

**Upretia amarkantakana** (Y. Joshi et Upreti) S. Y. Kondr. et A. Thell, Crypt. Biodiv. Assessm. (Spec. Vol.), p. 30 (2018). – Thallus lobate to subsquamulose, olivaceous grey to olivaceous brown,  $\pm$  pruinose, lacking necral layer, ascospores 8.5–10 × 4–5 µm, conidia 1–3 × 0.5–1 µm (for more description see Joshi 2008, Kondratyuk *et al.* 2018*a*). **Chemistry**: Thallus and thalline margin K–, KC–, C–, Pd–; apothecial disc and epihymenium K+ purple, C–, Pd–: parietin present in apothecial disc and an olive-green spot at Rf class 4 present in TLC. **Ecology and distribution**: Saxicolous species growing on exposed bauxite rocks between altitudes of 500–600 m in Madhya Pradesh.

**Representative specimens examined**: Madhya Pradesh, Anuppur district, Amarkantak, Kapildhara area, alt. 603 m, on rock, 23.03.2004, D. K. Upreti, S. Nayaka & Satya, LWG-04-002808, LWG-04-002870; Dindori district, Khurkhuridader, alt. 500 m, on rock, 07.07.2005, D. K. Upreti, S. Nayaka & Satya, LWG-05-005750; Shahdol district, Amarkantak, Kapildhara, on rock, 27.09.1987, D. K. Upreti, LWG-201722.

**Upretia hueana** (B. de Lesd.) S. Y. Kondr. et Upreti, *comb. nova* – Myco-Bank No.: MB 832451 – Basionym: *Caloplaca hueana* B. de Lesd., Lich. Mexique, p. 12 (1914). – This species is characterised by squamulose to lobed glossy thallus with brown external necral layer, brown apothecial disc margins concolorous with thallus, hypothecium with oil globules, parathecium of irregularly rounded to elongated cells, algae in upper amphithecium, paraphyses not branched, tips with 1–3 swollen cells, ascospores 8.5–11.0(–12.0) × 5.1–8.5 µm, isthmus 1.5–2.5 µm, ostiole brownish black, conidia 3–4 × 1 µm (Joshi 2008). **Chemistry**: Thallus and apothecial disc K–, KC–, C–, Pd–, epihymenium K+ purple: parietin in apothecial disc present in TLC. **Ecology and distribution**: Saxicolous species growing at an altitude of 1,050 m in Madhya Pradesh.

**Representative specimen examined**: Madhya Pradesh, Hoshangabad district, Pachmarhi, on the way to Pancy pool, alt. *ca* 1,050 m, on rock, 23.01.1973, S. R. Singh, LWG-LWU-73.4.

## Wetmoreana Arup, Søchting et Frödén

Type: Wetmoreana texana (Wetmore et Kärnefelt) Arup, Frödén et Søchting

The genus *Wetmoreana* is represented by four species in the world (Arup *et al.* 2013, Kondratyuk *et al.* 2013*a*), of which one is reported from India.

*Wetmoreana appressa* (Wetmore et Kärnefelt) Arup, Frödén et Søchting, Nordic J. Bot. 31(1): 66 (2013). – This species is characterised by tightly appressed, orange to yellowish orange, effigurate thallus having convex areoles in central portion (Joshi 2008). **Chemistry**: Thallus, apothecial disc and epihymenium K+ red, C–, Pd–: parietin present in TLC. **Ecology and distribution**: Saxicolous species growing on non-calcareous rocks at an altitude of 2,000 m in temperate regions of the Western Himalayas in exposed habitats in Jammu & Kashmir.

**Representative specimen examined**: Jammu & Kashmir, Anantnag district, Pahalgam, S side, alt. 2,000 m, on exposed rocks, 31.07.2005, M. Sheikh, LWG-05-006691.

## Xanthaptychia S. Y. Kondr. et Ravera

Type: Xanthaptychia orientalis (Frödén) S. Y. Kondr. et Ravera

Four species of the genus *Xanthaptychia* are known in the world (Kondratyuk *et al.* 2017*b*). A single species is known from India.

*Xanthaptychia contortuplicata* (Ach.) S. Y. Kondr. et Ravera, Acta Bot. Hung. 59(1–2): 123 (2017). – The species is characterised by foliose to subfruticose thallus, isidia-like structures (blastidia), yellow to deep orange, often largely grey upper surface; pale grey to white or yellow at the lobe tips on lower surface; apothecial disc darker than the thallus often becoming reddish orange, ascospores hyaline, oblong to narrowly ellipsoid, 13–17 × 7–9 µm. **Chemistry**: Thallus, apothecial disc and epihymenium K+ purple, C–, Pd–: parietin (major), fallacinal, teloschistin, and parietinic acid (all minor), and emodin (minor) present in TLC. **Ecology and distribution**: Corticolous species growing in temperate and subtemperate regions of Himachal Pradesh, Jammu & Kashmir & Uttarakhand.

**Representative specimens examined**: Himachal Pradesh, Lahul Spiti district, Spiti Vally, Po village, close to village, on boulders, 24.07.1952, O. A. Höeg, LWG-AWAS1558; Kangra district, Po village, on rock, 24.07.1952, O. A. Höeg, LWG-AWAS-1556. – Jammu & Kashmir, Leh district, Dihar Leh, alt. 3,886 m, on rock, 15.08.2010, J. Kumar, LWG-10-014384. – Uttarakhand, Chamoli district, Malari, on rock, 24.09.2006, S. Rawat, LWG-06-00677.

## Xanthoria (Fr.) Th. Fr.

Type: Xanthoria parietina (L.) Th. Fr.

The genus *Xanthoria* has a diversity between 6 and 12 species in the world (Arup *et al.* 2013, Kondratyuk *et al.* 2013*b*, 2014*b*, 2017*a*). One species is known from India.

*Xanthoria parietina* (L.) Th. Fr., Lich. Arctoi 3: 69 (1860). – It is easily recognised by large esorediate thallus, ± firmly (but not tightly) attached with

short hapters, wide and ± concave wrinkled lobes and ellipsoid conidia (Joshi 2008). **Chemistry**: Upper surface K+ purple, KC–, C–, Pd–, I–: parietin (major), fallacinal, emodin, teloschistin and parietinic acid present in TLC. **Ecology and distribution**: It grows generally on various phorophytes as well as on rocks in Himachal Pradesh, Jammu & Kashmir, Tamil Nadu and Uttarakhand.

**Representative specimens examined**: Jammu & Kashmir, Anantnag district, Pahalgam, alt. 2,000 m, on bark of tree, 01.11.1953, D. D. Awasthi, LWG-AWAS-2623; on the way to Aru, alt. *ca* 2,400 m, on bark of tree trunk, 28.06.1977, K. Dange, LWG-LWU-77.184A; Pulwama district, Pingalgam, alt. 1,584 m, on moss, 07.2004, M. Sheikh, LWG-04-004853. – Uttarakhand, Pithoragarh district, between Milam and Martoli, alt. 3,000 m, on rock, 01.07.1973, A. Singh, LWG-102845.

#### Zeroviella S. Y. Kondr. et J.-S. Hur

Type: Zeroviella papillifera (Vain.) S. Y. Kondr. et J.-S. Hur

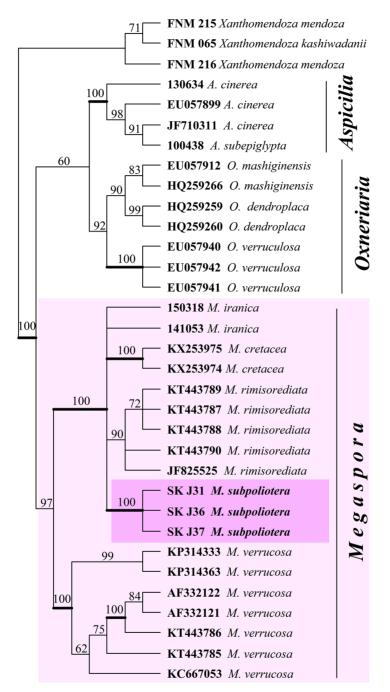
About eight species of genus *Zeroviella* are known in the world (Kondraryuk *et al.* 2015*e*), of which a single species is reported from India.

**Zeroviella esfahanensis** S. Y. Kondr., B. Zarei-Darki et J.-S. Hur, Ukr. Bot. J. 72(6): 579 (2015). – Thallus foliose, often distinctly rosette-like, lobes 3–5(–7) mm long, (0.5–)0.7–1.5 mm wide, lower surface often undulating, in section resembling hapter-like formations; upper surface uneven owing to numerous pseudocyphellae, apothecia 1.0–1.5 mm diam., lecanorine, disc more or less slightly convex, ascospores 1-septate, mainly ellipsoid with rounded ends and rounded cell lumina, (8–)9.5–13.5 × (4–)6.5–8.5 µm. **Chemistry**: Thallus, apothecial disc and epihymenium K+ red, C–, Pd–: parietin (major), teloschistin, fallacinal, parietinic acid and emodin (traces) present in TLC. **Ecology and distribution**: The species is distributed in different states of Himachal Pradesh, Jammu & Kashmir and Uttarakhand.

**Representative specimens examined**: Himachal Pradesh, Lahul Spiti district, Lahul valley, 11 km before Kunzum Pass, alt. 4,000 m, on rock, 06.08.2002, D. K. Upreti & P. K. Divakar, LWG-02-000134. – Jammu & Kashmir, Anantnag district, Pahalgam, on the way to Chandanwari, alt. 2,700 m, on boulders, 29.06.1977, K. Dange, LWG-LWU-77.296, Udhampur district, Patnitop, Sanasar area, 16 km from Patnitop, alt. 2,500 m, on rock, 10.12.2005, M. Sheikh, LWG-10-029655. – Uttarakhand, Chamoli district, Badrinath, Mana village, on rock, 21.06.2005, V. Shukla & Y. Joshi, LWG-05-005253, LWG-05-005383; Malari, on the way to Niti, alt. 3,086 m, on rock, 19.8.2007, D. K. Upreti & S. Nayaka, LWG-07-011225; Malari, on rock, 24.06.2007, S. Rawat, LWG-07-008620, LWG-07-008609.

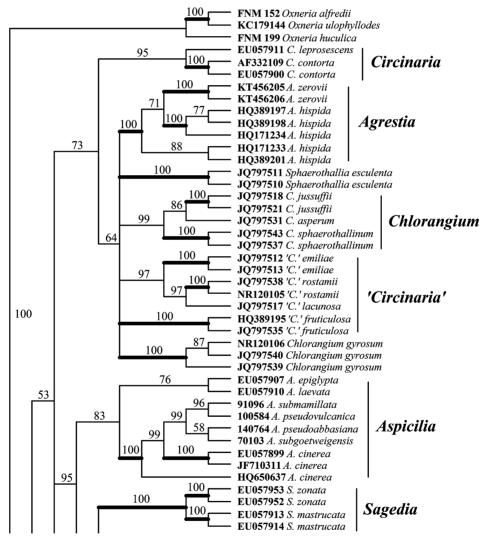
# **Excluded species**

*Megaspora subpoliotera* (Y. Joshi et Upreti) S. Y. Kondr., Upreti et A. Thell, *comb. nova* (Figs 9–11) – MycoBank No.: MB 832445 – Basionym: *Caloplaca subpoliotera* Y. Joshi et Upreti, Nova Hedwigia 86(1–2): 269 (2008). Type:



*Fig. 9.* Position of *Megaspora subpoliotera* in phylogenetic tree of the Megasporaceae based on nrITS sequences

India, Madhya Pradesh, Raisen district, Bhimbetka Main Cave area, alt. *ca* 522 m, 10.10.2004, Upreti & Joshi 04-4432/B (holotype: LWG; isotype: CAL). – According to the original description of Joshi and Upreti (2008) this species is characterised by a rimose-areolate grey thallus with whitish soredia, orange-red apothecial disc and a black proper margin. However, the sorediate thallus belongs to *Megaspora* species, while apothecia may belong to *Caloplaca poliotera* group based on molecular analysis. **Chemistry**: Thallus K+ yellow, KC–, C–, Pd–; apothecial disc and epihymenium K+ purple: atranorin and ol-



*Fig. 10.* Position of *Megaspora subpoliotera* in combined phylogenetic tree of the Megaspora raceae based on nrITS, nrLSU and mtSSU sequences

Acta Bot. Hung. 62, 2020



ive spot at Rf 4 present in TLC. and Ecology distribution: Saxicolous species growing on exposed quartzite, granite and non-calcareous rocks in association with Peltula euploca. Caloplaca cupulifera and Squamulea subsoluta at an elevation of 600 m, in dry tropical regions of Madhya Pradesh, Maharashtra. Orissa and Uttar Pradesh. Taxonomic notes: Based on molecular analysis, i.e. nrITS phylogenetic study (Fig. 9) and

*Fig. 11. Megaspora subpoliotera* (holotype, LWG) habitat. Scale bar = 2 mm

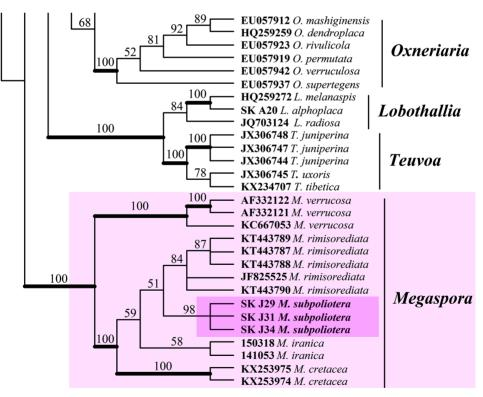


Fig. 10 (continued)

combined phylogenetic tree based on nrITS, nrLSU and mtSSU sequences (Fig. 10), this species belongs to the Megasporaceae Lumbsch, i.e. to the *Megaspora rimisorediata* branch including *M. iranica* Haji Moniri et S. Y. Kondr., in Haji Moniri, Gromakova, Lőkös et Kondratyuk, *M. rimisorediata* Valadb. et A. Nordin, in Valadbeigi, Nordin et Tibell, *M. cretacea* Gasparyan, Zakeri et Aptroot, in Zakeri, Gasparyan et Aptroot of the genus *Megaspora* (Clauzade et Cl. Roux) Hafellner et V. Wirth.

**Representative specimens examined**: Madhya Pradesh, Raisen district, Bhimbetka, Rang Mahal area, D. K. Upreti, LWG-04-003515; Bhimbetka Main Cave area, D. K. Upreti & Y. Joshi, LWG-04-004415. – Maharashtra, Pune city, Taljai, Parvati Paschgaon, alt. 580 m, on rock, 31.02.2006, S. Nayaka, LWG-06-005066. – Orissa, Puri district, Bhubaneshwar, Kotiturth temple, A. Singh, S. Chatterjee & M. Rastogi, LWG-93.13. – Tamil Nadu, Kalkotti, Siruvani Hills, alt. 450 m, on rocks, 26.06.1997, G. N. Hariharan, MSSRF-CS1. – Uttar Pradesh, Mahoba district, Bukhra Pahar, D. K. Upreti, Z. H. Khan & S. Dwivedi, LWG-20-104877.

### CONCLUSIONS

The present revisionary study treated and reported 115 species from India. The teloschistoid lichens are forming a unique group of taxa, due to living among various environmental conditions, representing a wide range of growth forms, habitats and distribution patterns. Thus, the species occur from arid regions to the Eastern Himalayas and from the coastal region up to the alpine zone. Among the different genera in the family, *Caloplaca* species are present in all the phytogeographical regions of India, whereas *Oxneria*, *Rusavskia* and *Xanthoria* are found in the subalpine region in the country. Among the 115 species known from India, 23 species are supposedly endemic to the country. Furthermore, several species complexes in the genera *Caloplaca*, *Rusavskia*, *Xanthoria*, *Zeroviella* of Indian lichen biota still are waiting for special revision. Including the same molecular markers for the further revision of taxa which were included here under the genus *Caloplaca* will allow to clarify species diversity of the genera *Mikhtomia*, *Oxneriopsis*, *Upretia*, as well as some others.

*Acknowledgements* – We are thankful to the Director, CSIR-National Botanical Research Institute, Lucknow for providing facilities and Department of Science and Technology, New Delhi (INT/UKR/P-19/2015) to DKU and SN; for their kind help, to Dr M.-H. Jeong, Ms S.-H. Jang and Mr D. Liu (KoLRI, Sunchon, South Korea), Mr P.-E. Persson, and Prof. M. Hansson (Lund, Sweden) for their kind help with providing molecular data on some voucher specimens, and to Dr E. Farkas (Vácrátót, Hungary) for the kind possibility to make photos. The project was also supported in parts by the Ministry of Education and Science of Ukraine (M/90-2015-285, M/34-2016-285, M/172-2017-287, M/53-2019-298 and M/30-2020-298), and by the Korean National Research Foundation (NRF-2018K1A3A1A13087249).

\*

### REFERENCES

- Ahti, T., Kondratyuk, S. Y., Kärnefelt, I. and Thell, A. (2015): Nomenclatural corrections and notes on some taxa in the Teloschistaceae (lichenised Ascomycetes). – *Graphis Scripta* 27(1–2): 37–41.
- Alon, G. and Galun, M. (1971): The genus Caloplaca in Israel. Israel J. Bot. 20: 273-292.
- Arup, U. (1995a): Littoral species of the lichen genus Caloplaca in North America. PhD thesis, Lund University, Lund.
- Arup, U. (1995b): Eight species of Caloplaca in coastal western North America. Bryologist 98: 92–111. https://doi.org/10.2307/3243645
- Arup, U., Søchting, U. and Frödén, P. (2013): A new taxonomy of the family Teloschistaceae. – Nordic J. Bot. 31(1): 16–83. https://doi.org/10.1111/j.1756-1051.2013.00062.x
- Awasthi, D. D. (1965): Catalogue of lichens from India, Nepal, Pakistan, and Ceylon. *Beih. Nova Hedwigia* **17**: 1–137.
- Awasthi, D. D. (1988): A key to the macrolichens of India and Nepal. *J. Hattori Bot. Lab.* **65**: 207–302.
- Awasthi, D. D. (1991): A key to the microlichens of India, Nepal and Sri Lanka. *Bibl. Lichenol.* **40**: 1–337.
- Balaji, P. and Hariharan, G. N. (2005): Annotated checklist of the lichens of Chennai, Tamil Nadu, India. – *Phytotaxonomy* 5: 1–7.
- Ekanayaka, A. H., Hyde, K. D., Jones, E. B. G., Zhao, Q. and Bulgakov, T. S. (2019): New and known discolichens from Asia and eastern Europe. – Asian J. Mycol. 2(1): 48–86. https://doi.org/10.5943/ajom/2/1/2
- Ekman, S. (1999): PCR optimisation and troubleshooting, with special reference to the amplification of ribosomal DNA in lichenized fungi. *Lichenologist* **31**(5): 517–531. https://doi.org/10.1017/s0024282999000675
- Fedorenko, N. M., Stenroos, S., Thell, A., Kärnefelt, I. and Kondratyuk, S. Y. (2009): A phylogenetic analysis of xanthorioid lichens (Teloschistaceae, Ascomycota) based on ITS and mtSSU sequences. – *Bibl. Lichenol.* 100: 49–84.
- Fedorenko, N. M., Stenroos, S., Thell, A., Kärnefelt, I., Elix, J. A., Hur, J.-S. and Kondratyuk, S. Y. (2012): Molecular phylogeny of xanthorioid lichens (Teloschistaceae, Ascomycota), with notes on their morphology. – *Bibl. Lichenol.* 108: 45–64.
- Gardes, M. and Bruns, T. D. (1993): ITS primers with enhanced specificity for basidiomycetes – application to the identification of mycorrhizae and rusts. – *Mol. Ecol.* **2**: 113– 118. https://doi.org/10.1111/j.1365-294x.1993.tb00005.x
- Gaya, E., Högnabba, F., Holguin, Á., Molnár, K., Fernández-Brime, S., Stenroos, S., Arup, U., Søchting, U., van den Boom, P., Lücking, R., Sipman, H. J. M. and Lutzoni, F. (2012): Implementing a cumulative supermatrix approach for a comprehensive phylogenetic study of the Teloschistales (Pezizomycotina, Ascomycota). *Mol. Phyl. Evol.* 63: 374–387. https://doi.org/10.1016/j.ympev.2012.01.012
- Joshi, Y. (2008): *Morphotaxonomic studies on lichen family Teloschistaceae from India.* PhD thesis, Kumaon University, Nainital.
- Joshi, Y. and Upreti, D. K. (2007a): New species and new records of the lichen genus Caloplaca from India. – *Lichenologist* 39(6): 505–508. https://doi.org/10.1017/ S0024282907006834
- Joshi, Y. and Upreti, D. K. (2007b): Caloplaca awasthii, a new lichen species from India. Bot. J. Linn. Soc. 155(1): 149–152. https://doi.org/10.1111/j.1095-8339.2007.00683.x

- Joshi, Y. and Upreti, D. K. (2008): Sorediate and isidiate species of the lichen genus Caloplaca (Ascomycetes, Teloschistaceae) from India. – *Nova Hedwigia* 86(1–2): 259–272. https://doi.org/10.1127/0029-5035/2008/0086-0259
- Joshi, Y., Jagadeesh Ram, T. A. M. and Sinha, G. P. (2012): Caloplaca gyrophorica (lichenized Ascomycota), a new saxicolous species from India. *Mycotaxon* **122**: 303–306. https://doi.org/10.5248/122.303
- Joshi, Y., Jagadeesh Ram, T. A. M., Singh, P. and Sinha, G. P. (2014): Caloplaca indica, new lichenized Ascomycetes (Teloschistaceae) from Eastern Himalaya, India. – Nat. Acad. Sci. Letters 37(6): 517–519. https://doi.org/10.1007/s40009-014-0270-3
- Kärnefelt, I. (1989): Morphology and phylogeny in the Teloschistales. *Crypt. Botany* 1: 147–203.
- Kholia, H., Mishra, G. K., Upreti, D. K. and Tiwari, L. (2012): Diversity and distribution of lichen in and around Nainital city, Nainital District, Uttarakhand. *The Indian Forester* **138**(5): 443–448.
- Kondratyuk, S. Y. and Kärnefelt, I. (1997): Josefpoeltia and Xanthomendoza, two new genera in the family Teloschistaceae (Ascomycotina). *Bibl. Lichenol.* **68**: 19–44.
- Kondratyuk, S. Y. and Kärnefelt, I. (2003): Revision of three natural groups of xanthorioid lichens (Teloschistaceae, Ascomycota). – Ukr. Bot. Zh. 60(4): 427–437.
- Kondratyuk, S. and Poelt, J. (1997): Two new Asian Xanthoria species (Teloschistaceae, lichenized Ascomycotina). – Lichenologist 29: 173–190. https://doi.org/10.1017/ S0024282997000200
- Kondratyuk, S. Y., Oxner, A. N. and Khodosovtsev, A. Y. (2004): Caloplaca. In: Khodosovtsev, A. Y., Kondratyuk, S. Y., Makarova, I. I. and Oxner, A. N. (eds): Handbook of the lichens of Russia. 9. Fuscideaceae, Teloschistaceae. Nauka, Sankt-Petersburg, pp. 38–236.
- Kondratyuk, S. Y., Kärnefelt, I., Goward, T., Galloway, D., Kudratov, I. et al. (2010): Addendum 1. Diagnoses of new taxa. – In: Oxner, A. M.: Flora of the lichens of Ukraine. Vol. 2(3). Naukova Dumka, Kyiv, pp. 435–445.
- Kondratyuk, S. Y., Zarei-Darki, B. and Khajeddin, S. J. (2011): Two new Zwackhiomyces (Xanthopyreniaceae, Ascomycota) species of lichenicolous fungi from Esfahan Province. – *Ukr. Bot. J.* **68**(5): 833–842.
- Kondratyuk, S. Y., Jeong, M.-H., Yu, N.-H., Karnefelt, I., Thell, A., Elix, J., Kim, J., Kondratiuk, A. S. and Hur, J.-S. (2013a): Four new genera of teloschistoid lichens (Teloschistaceae, Ascomycota) based on molecular phylogeny. – Acta Bot. Hung. 55(3–4): 251–274. https://doi.org/10.1556/ABot.55.2013.3-4.8
- Kondratyuk, S. Y., Yatsyna, A. P., Lőkös, L., Galanina, I., Haji Moniri, M. and Hur, J.-S. (2013b): Three new Xanthoria and Rusavskia species (Teloschistaceae, Ascomycota) from Europe. – Acta Bot. Hung. 55(3–4): 351–365. https://doi.org/10.1556/ ABot.55.2013.3-4.10
- Kondratyuk, S. Y., Jeong, M.-H., Yu, N.-N., Kärnefelt, I., Thell, A., Elix, J. A., Kim, J., Kondratiuk, A. S. and Hur, J.-S. (2014a): A revised taxonomy for the subfamily Caloplacoideae (Teloschistaceae, Ascomycota), based on molecular phylogeny. Acta Bot. Hung. 56(1–2): 93–123. https://doi.org/10.1556/ABot.56.2014.1-2.10
- Kondratyuk, S. Y., Kärnefelt, I., Thell, A., Elix, J. A., Kim, J., Jeong, M.-H., Yu, N.-N., Kondratiuk, A. S. and Hur, J.-S. (2014b): A revised taxonomy for the subfamily Xanthorioideae (Teloschistaceae, Ascomycota), based on molecular phylogeny. Acta Bot. Hung. 56(1–2): 141–178. https://doi.org/10.1556/abot.56.2014.1-2.12

- Kondratyuk, S. Y., Jeong, M.-H., Galanina, I. A., Yakovchenko, L. S., Yatsyna, A. P. and Hur, J.-S. (2014c): Molecular phylogeny of placodioid lichen-forming fungi reveal a new genus, Sedelnikovaea. – *Mycotaxon* 129(2): 269–282. https://doi.org/10.5248/129.269
- Kondratyuk, S. Y., Kärnefelt, I., Thell, A., Elix, J. A., Kim, J., Kondratiuk, A. S. and Hur, J.-S. (2015a): Tassiloa, a new genus in the Teloschistaceae (lichenized Ascomycetes). – *Graphis Scripta* 27(1–2): 22–26.
- Kondratyuk, S. Y., Lőkös, L., Farkas, E., Oh, S.-O. and Hur, J.-S. (2015b): New and noteworthy lichen-forming and lichenicolous fungi 2. – Acta Bot. Hung. 57(1–2): 77–141. https://doi.org/10.1556/ABot.57.2015.1-2.10
- Kondratyuk, S. Y., Lőkös, L., Kim, J. A., Kondratiuk, A. S., Jeong, M.-H. Jang, S. H., Oh, S.-O. and Hur, J.-S. (2015c): Three new monotypic genera of the caloplacoid lichens (Teloschistaceae, lichen-forming Ascomycetes). – *Mycobiology* 43(3): 195–202. https:// doi.org/10.5941/myco.2015.43.3.195
- Kondratyuk, S. Y., Kärnefelt, I., Thell, A., Elix, J. A., Kim, J., Kondratiuk, A. S. and Hur, J.-S. (2015d): Brownlielloideae, a new subfamily in the Teloschistaceae (Lecanoromycetes, Ascomycota). – Acta Bot. Hung. 57(3–4): 321–343. https://doi.org/10.1556/034.57.2015.3-4.6
- Kondratyuk, S. Y., Kim, J. A., Yu, N.-H., Jeong, M.-H., Jang, S. H., Kondratiuk A. S., Zarei-Darki, B. and Hur, J.-S. (2015*e*): Zeroviella, a new genus of xanthorioid lichens (Teloschistaceae, Ascomycota) proved by three gene phylogeny. – *Ukr. Bot. J.* 72(6): 574–584. https://doi.org/10.15407/ukrbotj72.06.574
- Kondratyuk, S. Y., Mishra, G. K., Nayaka, S. and Upreti, D. K. (2016): New record or otherwise interesting species of Teloschistaceae (lichenized fungi) from India. – *Crypt. Biodiv. Assessm.* 2(1): 8–13. https://doi.org/10.21756/cab.v2i01.8611
- Kondratyuk, S. Y., Lőkös, L., Upreti, D. K., Nayaka, S., Mishra, G. K., Ravera, S., Jeong, M.-H., Jang, S.-H., Park, J. S. and Hur, J.-S. (2017a): New monophyletic branches of the Teloschistaceae (lichen-forming Ascomycota) proved by three gene phylogeny. – *Acta Bot. Hung.* 59(1–2): 71–136. https://doi.org/10.1556/034.59.2017.1-2.6
- Kondratyuk, S. Y., Lőkös, L., Halda, J. P., Roux, C., Upreti, D. K., Schumm, F., Mishra, G. K., Nayaka, S., Farkas, E., Park, J. S., Lee, B. G., Liu, D., Woo, J.-J. and Hur, J.-S. (2017b): New and noteworthy lichen-forming and lichenicolous fungi 6. – *Acta Bot. Hung.* 59(1–2): 137–260. https://doi.org/10.1556/034.59.2017.1-2.7
- Kondratyuk, S. Y., Persson, P.-E., Hansson, M., Mishra, G. K., Nayaka, S., Liu, D., Hur, J.-S. and Thell, A. (2018a): Upretia, a new caloplacoid lichen genus (Teloschistaceae, Lichen-Forming Ascomycota) from India proved by molecular phylogeny. – *Crypt. Biodiv. Assessm.* (Spec. Vol.): 22–31. https://doi.org/10.21756/cab.esp5
- Kondratyuk, S. Y., Lőkös, L., Halda, J. P., Farkas, E., Upreti, D. K., Thell, A., Woo, J.-J., Oh, S.-O. and Hur, J.-S. (2018b): New and noteworthy lichen-forming and lichenicolous fungi 7. – Acta Bot. Hung. 60(1–2): 115–184. https://doi.org/10.1556/034.60.2018.1-2.8
- Kondratyuk, S. Y., Kärnefelt, I., Lőkös, L., Hur, J.-S. and Thell, A. (2018c): Coppinsiella and Seawardiella, two new genera of the Xanthorioideae (Teloschistaceae, lichen-forming Ascomycota). – Acta Bot. Hung. 60(3–4): 369–386. https://doi.org/10.1556/034.60.2018.3-4.8
- Kondratyuk, S. Y., Lőkös, L., Halda, J., Lee, B. G., Jang, S.-H., Woo, J.-J., Park, J. S., Oh, S.-O., Han, S.-K. and Hur, J.-S. (2019a): Arthonia dokdoensis and Rufoplaca toktoana, two new taxa from Dokdo Islands (South Korea). – *Mycobiology* 47(4): 355–367. https://doi. org/10.1080/12298093.2019.1688074
- Kondratyuk, S. Y., Lőkös, L., Farkas, E., Jang, S.-H., Liu, D., Halda, J., Persson, P.-E., Hansson, M., Kärnefelt, I., Thell, A., Fačkovcová, Z., Yamamoto, Y. and Hur, J.-S. (2019b)

New and noteworthy lichen-forming and lichenicolous fungi 9. – *Acta Bot. Hung.* **61**(3–4): 325–367. https://doi.org/10.1556/034.61.2019.3-4.6

- Kondratyuk, S. Y., Upreti, D. K., Mishra, G. K., Nayaka, S., Ingle, K. K., Orlov, O. O., Kondratiuk, A. S., Lőkös, L., Farkas, E., Woo, J.-J. and Hur, J.-S. (2020a): New and noteworthy lichen-forming and lichenicolous fungi 10. – Acta Bot. Hung. 62(1–2): 69–108. https://doi.org/10.1556/034.62.2020.1-2.6
- Kondratyuk, S. Y., Lőkös, L., Farkas, E., Kärnefelt, I., Thell, A., Yamamoto, Y. and Hur, J.-S. (2020b): Three new genera of the Teloschistaceae proved by three gene phylogeny. – *Acta Bot. Hung.* 62(1–2): 109–136. https://doi.org/10.1556/034.62.2020.1-2.7
- Laundon, J. R. (1974): Leproplaca in the British Isles. *Lichenologist* 6: 102–105. https://doi. org/10.1017/S0024282974000077
- Lee, B. G., Kondratyuk, S. Y., Halda, J. P., Lőkös, L., Wang, H.-Y., Jeong, M.-H., Han, S. K., Oh, S.-O. and Hur, J.-S. (2018): Three new species of lichenized fungi from Qinghai Province, China. – *Mycotaxon* 133: 113–125. https://doi.org/10.5248/133.113
- Lohtander, K., Oksanen, I. and Rikkinen, J. (2002): A phylogenetic study of Nephroma (lichen-forming Ascomycota). – Mycol. Research 106: 777–787. https://doi.org/10.1017/ S0953756202006068
- Magnusson, A. H. (1940): Lichens from Central Asia. In: Hedin, S. (ed.): Reports Scientific Exped. NW provinces of China (the Sino-Swedish expedition). 13, XI. Botany, 1. Tryckeri Aktiebolaget Thule, Stockholm, 168 pp.
- Magnusson, A. H. (1944): Studies in the ferruginea-group of the genus Caloplaca. *Göteborgs Kungl. Vetensk. Vitterh. Handl.,* Sjätte Följden, Ser. B 3: 1–71.
- Orange, A., James, P. W. and White, F. J. (2001): *Microchemical methods for the identification of lichens.* – British Lichen Society, London, 101 pp.
- Poelt, J. (1977): Ioplaca gen. nov. Teloschistacearum. Khumbu Himal 6(3): 443–446.
- Poelt, J. and Hinteregger, E. (1993): Beiträge zur Kenntnis der Flechtenflora des Himalaya VII. Die Gattungen Caloplaca, Fulgensia und Ioplaca (mit englischem Bestimmungsschlüssel). – *Bibl. Lichenol.* 50: 1–247.
- Sen, V. K. (2014): Assessment of lichen in selected sacred groves of Midnapore district, West Bengal, India. – Int. J. Conserv. Sci. 5(1): 85–94.
- Singh, K. P. (1981): Microlichens of Manipur, India. Geophytology 11: 242–256.
- Singh, K. P. and Sinha, G. P. (eds) (2010): *Indian lichens: an annotated checklist.* Botanical Survey of India, Ministry of Environment and Forests, Salt Lake City, Kolkata, India, 571 pp.
- Søchting, U. and Frödén, P. (2002): Chemosyndromes in the lichen genus Teloschistes (Teloschistaceae, Lecanorales). *Mycol. Progress* 1: 257–266. https://doi.org/10.1007/s11557-006-0023-x
- Søchting, U. and Lutzoni, F. (2003): Molecular phylogenetic study at the generic boundary between the lichen-forming fungi Caloplaca and Xanthoria (Ascomycota, Teloschistaceae). – Mycol. Research 107: 1266–1276. https://doi.org/10.1017/S0953756203008529
- Søchting, U., Sogaard, M. Z., Elix, J. A., Arup, U., Elvebakk, A. and Sancho, L. G. (2014a): Catenarina (Teloschistaceae, Ascomycota), a new Southern Hemisphere genus with 7-chlorocatenarin. – *Lichenologist* 46(2): 175–187. https://doi.org/10.1017/ S002428291300087X
- Søchting, U., Garrido-Benavent, I., Seppelt, R., Castello, M., Pérez-Ortega, S., De Los Ríos Murillo, A., Sancho, L. G., Frödén, P. and Arup, U. (2014b): Charcotiana and Amundsenia, two new genera in Teloschistaceae (lichenized Ascomycota, subfamily Xanthorioideae) hosting two new species from continental Antarctica and Austroplaca

frigida, a new name for a continental Antarctic species. – *Lichenologist* **46**(6): 763–782. https://doi.org/10.1017/S0024282914000395

- Swofford, D. L. (2003): *PAUP\**, *Phylogenetic analysis using parsimony* (\* and other methods). Sunderland, Sinauer Associates, Massachusetts.
- Tamura, K., Peterson, D., Peterson, N., Stecher, G., Nei, M. and Kumar, S. (2011): MEGA5: Molecular evolutionary genetics analysis using maximum likelihood, evolutionary distance, and maximum parsimony methods. – *Mol. Biol. Evol.* 28: 2731–2739. https:// doi.org/10.1093/molbev/msr121
- Upreti, D. K., Nayaka, S. and Satya (2005): Enumeration of lichens from Madhya Pradesh and Chhattisgarh, India. *J. Appl. Biosci.* **31**(1): 55–63.
- Vilgalys, R. and Hester, M. (1990): Rapid genetic identification and mapping of enzymatically amplified ribosomal DNA from several Cryptococcus species. – J. Bacteriol. 172: 4239–4246. https://doi.org/10.1128/jb.172.8.4238-4246.1990
- Vondrák, J., Shahidin, H., Moniri, M. H., Halıcı, G. and Košnar, J. (2018): Taxonomic and functional diversity in Calogaya (lichenised Ascomycota) in dry continental Asia. – *Mycol. Progress* 17: 897–916. https://doi.org/10.1007/s11557-018-1402-9
- Vondrák, J., Frolov, I., Davydov, E. A., Yakovchenko, L., Malíček, J., Svoboda, S. and Kubásek, J. (2019): The lichen family Teloschistaceae in the Altai-Sayan region (Central Asia). – *Phytotaxa* **396**: 1–66. https://doi.org/10.11646/phytotaxa.396.1.1
- Wetmore, C. M. (2003): The Caloplaca squamosa group in North and Central America. Bryologist 106: 147–156. https://doi.org/10.1639/0007-2745(2003)106[0147:tcsgin]2.0.co;2
- White, F. J. and James, P. W. (1985): A new guide to microchemical techniques for the identification of lichens substances. – *Brit. Lich. Soc. Bull.* **57**(suppl.): 1–41.
- White, T. J., Bruns, T., Lee, S. and Taylor, J. (1990): Amplification and direct sequencing of fungal ribosomal RNA genes for phylogenetics. – PCR Protocols 38: 315–322. https:// doi.org/10.1016/b978-0-12-372180-8.50042-1
- Zahlbruckner, A. (1930): *Lichenes.* In: Handel-Mazzetti, H. (ed.): Symbolae sinicae. Botanische Ergebnisse der Expedition der Akademie der Wissenschaften in Wien nach Südwest-China 1914–1918. III. J. Springer, Wien, 254 pp.

**Open Access statement.** This is an open-access article distributed under the terms of the Creative Commons Attribution-NonCommercial 4.0 International License (https://creativecommons.org/licenses/by-nc/4.0/), which permits unrestricted use, distribution, and reproduction in any medium for non-commercial purposes, provided the original author and source are credited, a link to the CC License is provided, and changes – if any – are indicated.