

SERENDIPITOUS DISCOVERY OF AN EXTENDED X-RAY JET WITHOUT A RADIO COUNTERPART IN A HIGH-REDSHIFT QUASAR

A. SIMIONESCU¹, L. STAWARZ², Y. ICHINOHE^{1,3}, C. C. CHEUNG⁴, M. JAMROZY², A. SIEMIGINOWSKA⁵, K. HAGINO¹,
P. GANDHI⁶, AND N. WERNER^{7,8}

¹Institute of Space and Astronautical Science (ISAS), JAXA, 3-1-1 Yoshinodai, Chuo-ku, Sagami-hara, Kanagawa, 252-5210 Japan

²Astronomical Observatory, Jagiellonian University, ul. Orla 171, 30-244 Kraków, Poland

³Department of Physics, Graduate School of Science, University of Tokyo, 7-3-1 Hongo, Bunkyo, Tokyo 113-0033, Japan

⁴Space Science Division, Naval Research Laboratory, Washington, DC 20375-5352, USA

⁵Harvard-Smithsonian Center for Astrophysics, 60 Garden St., Cambridge, MA 02138, USA

⁶School of Physics & Astronomy, University of Southampton, Hampshire SO17 1BJ, Southampton, United Kingdom

⁷KIPAC, Stanford University, 452 Lomita Mall, Stanford, CA 94305, USA and

⁸Department of Physics, Stanford University, 382 Via Pueblo Mall, Stanford, CA 94305-4060, USA

Draft version October 15, 2018

ABSTRACT

A recent *Chandra* observation of the nearby galaxy cluster Abell 585 has led to the discovery of an extended X-ray jet associated with the high-redshift background quasar B3 0727+409, a luminous radio source at redshift $z = 2.5$. This is one of only few examples of high-redshift X-ray jets known to date. It has a clear extension of about $12''$, corresponding to a projected length of ~ 100 kpc, with a possible hot spot located $35''$ from the quasar. The archival high resolution VLA maps surprisingly reveal no extended jet emission, except for one knot about $1.4''$ from the quasar. The high X-ray to radio luminosity ratio for this source appears consistent with the $\propto (1+z)^4$ amplification expected from the inverse Compton radiative model. This serendipitous discovery may signal the existence of an entire population of similar systems with bright X-ray and faint radio jets at high redshift, a selection bias which must be accounted for when drawing any conclusions about the redshift evolution of jet properties and indeed about the cosmological evolution of supermassive black holes and active galactic nuclei in general.

Subject headings: galaxies: active — galaxies: jets — quasars: individual (B3 0727+409) — radiation mechanisms: non-thermal — radio continuum: galaxies — X-rays: general

1. INTRODUCTION

Over the years, the *Chandra* X-ray Observatory has revealed a significant number of X-ray bright, kiloparsec-scale jets in active galactic nuclei (AGN; e.g., Harris & Krawczynski 2006)¹. Despite notable progress in understanding these objects, it is still unclear what is the composition of the plasma carrying the energy, how and where the jet particles are accelerated, and how relativistic the jets are in terms of their bulk velocity, β , and Doppler beaming factors, $\delta \equiv [\Gamma(1 - \beta \cos \theta)]^{-1}$, with θ being the jet inclination and $\Gamma \equiv (1 - \beta^2)^{-1/2}$ the jet bulk Lorentz factor.

Radiative models for the broad-band emission of large-scale quasar jets have also remained a matter of debate. The two main candidate mechanisms for producing the jet X-ray emission are synchrotron and inverse Compton scattering of the cosmic microwave background (IC/CMB). A robust determination of the jet energetics requires constraints on the relative importance of these two processes. The IC/CMB scenario implies particle-dominated and highly relativistic outflows ($\delta \simeq 10$), which do not suffer severe deceleration or energy dissipation between sub-pc and kpc scales (e.g., Ghisellini & Celotti 2001; Tavecchio et al. 2007), while the synchrotron interpretation can be reconciled with highly-magnetized and possibly slower jets on kpc distances from the quasar cores (e.g., Stawarz et al. 2004; Hard-

castle 2006).

The IC/CMB model predicts an increase in the X-ray-to-radio flux ratio with redshift, due to the amplification of the CMB energy density (e.g., Schwartz 2002; Ghisellini et al. 2014); neglecting a weak dependence on the spectral slope of the non-thermal continuum,

$$\frac{[\nu F_\nu]_x}{[\nu F_\nu]_r} \propto \left(\frac{u'_{\text{CMB}}}{u'_B} \right) \left(\frac{\delta}{\Gamma} \right)^2 \propto (1+z)^4 \left(\frac{\delta}{B'} \right)^2, \quad (1)$$

where F_ν is the observed energy flux spectral density, $u'_{\text{CMB}} \simeq 4 \times 10^{-13} \Gamma^2 (1+z)^4 \text{ erg cm}^{-3}$ is the CMB energy density in the jet rest frame (denoted hereafter by primes), and $u'_B \equiv B'^2/8\pi$ is the comoving energy density of the jet magnetic field. Studying high-redshift jets can thus provide important clues on the mechanism responsible for their observed X-ray emission. However, very few high-redshift X-ray jets are known to date (Siemiginowska et al. 2003; Yuan et al. 2003; Cheung et al. 2006, 2012). Therefore, variations of the jet beaming, δ , and jet magnetic field strength, B , both from system to system and between different knots along the same jet, can introduce a scatter that may mask the expected $(1+z)^4$ increase even when the IC/CMB model is the dominant emission mechanism (see Cheung 2004).

Increasing the sample of high-redshift quasar jets with good-quality X-ray data will not only allow us to distinguish between competing radiative models; by combining in-depth studies of the cosmological evolution of the jet properties from the epoch of the quasar formation up to

¹ <http://hea-www.harvard.edu/XJET/>

the present day with our current understanding of black hole growth and the evolution of black hole spin (e.g., Volonteri et al. 2013), we can shed new light on the jet launching mechanism, as well as on the evolution of the intergalactic medium that the jets propagate through.

Here, we report the discovery of an extended, X-ray bright, radio faint black hole jet associated with the quasar B3 0727+409. Based on the Sloan Digital Sky Survey (SDSS) Data Release 9 (Ahn et al. 2012), the spectroscopic redshift of this source is $z = 2.500 \pm 0.001$. Assuming a Λ CDM cosmology with $\Omega_\Lambda = 0.73$, $\Omega_M = 0.27$, and $H_0 = 71 \text{ km s}^{-1} \text{ Mpc}^{-1}$, the redshift of B3 0727+409 corresponds to the luminosity distance of $d_L \simeq 20.1 \text{ Gpc}$ and the conversion scale $\simeq 8 \text{ kpc}''$.

2. OBSERVATIONS AND DATA REDUCTION

2.1. *Chandra*

The X-ray jet associated with B3 0727+409 was discovered in a relatively short (20 ks) *Chandra* observation from 2014 December 15 (ObsID 17167), targeting the nearby galaxy cluster Abell 585 ($z \simeq 0.121$; see Jamrozy et al. 2014). The brightest cluster galaxy of Abell 585 is located $\sim 2.5'$ northwest of the quasar, so that both were observed in the $8.3' \times 8.3'$ field-of-view of the Advanced CCD Imaging Spectrometer (ACIS) S3 chip.

We reprocessed the standard level 1 event lists produced by the *Chandra* pipeline in the standard manner, using the CIAO (version 4.7) software package to include the appropriate gain maps and updated calibration products. Bad pixels were removed and standard grade selections applied. The information available in VFaint mode was used to improve the rejection of cosmic ray events. Periods of anomalously high background were excluded by examining the light-curve of the observation in the $0.3 - 10 \text{ keV}$ energy band using the standard time binning methods recommended by the *Chandra* X-ray Center. The net exposure time after cleaning is 19 ks.

2.2. VLA

Inspecting the Very Large Array (VLA) images of B3 0727+409 previously presented in Jamrozy et al. (2014) that probe a range of spatial scales $> 1''$, we did not find any significant radio emission associated with the X-ray jet. We therefore analyzed an additional set of VLA data from the NRAO² archive from 2007 August 6, when it was observed as a calibrator in program AL696. The observations were collected in the most extended A-configuration and consisted of five short scans centered at 1.43 GHz and three scans at 4.86 GHz. The data were calibrated with AIPS (Bridle & Greisen 1994) following standard procedures with amplitude calibration utilizing a scan of 3C 286 at 1.43 GHz and 3C 147 at 4.86 GHz. After editing, the total exposure times for B3 0727+409 were approximately 9 and 4 minutes at the respective frequencies. The (u, v) data were imported into DIFMAP (Shepherd et al. 1994) for phase and amplitude self-calibration. CLEAN images were convolved with circular Gaussians with full-width half maxima matched to the natural weighted beam sizes of $0.4''$ at 4.86 GHz and $1.5''$ at 1.43 GHz (0.09 and $0.14 \text{ mJy beam}^{-1}$ off-source rms,

² The National Radio Astronomy Observatory is a facility of the National Science Foundation operated under cooperative agreement by Associated Universities, Inc.

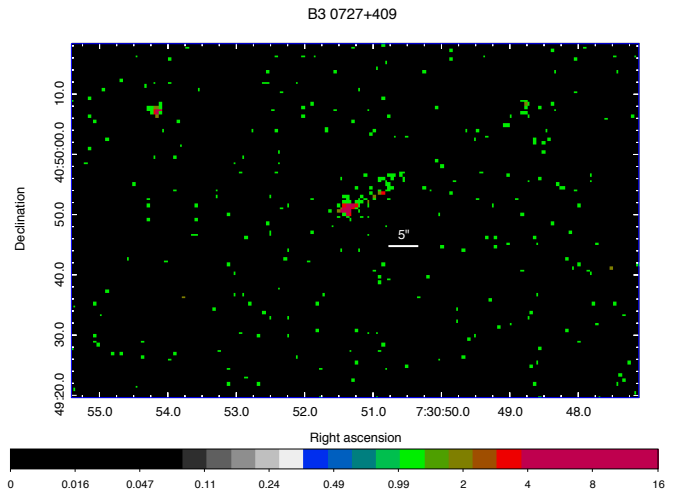


FIG. 1.— Unsmoothed *Chandra* count map showing the B3 0727+409 quasar core and X-ray jet. Colorbar units are counts per native ACIS pixel ($0.492'' \times 0.492''$).

respectively). We also reimaged the VLA 4.71 GHz B-array dataset from Jamrozy et al. (2014) to provide an image with the same $1.5''$ beam as the 1.43 GHz image.

3. RESULTS

3.1. Imaging

Figure 1 shows a raw *Chandra* count map of the region around B3 0727+409 in the $0.6 - 7.5 \text{ keV}$ energy band. Because the jet is relatively bright and compact, no vignetting or background corrections were applied. The image reveals a clear extension of $\sim 12''$ northwest of the quasar's core, corresponding to a projected length of $\sim 100 \text{ kpc}$ at $z = 2.5$. Note that there is no visible charge-transfer streak in the ACIS-S3 read-out direction (offset from the X-ray jet by $\sim 60^\circ$ clockwise) that would indicate significant pile-up of counts from the bright core.

In our 4.86 GHz VLA $0.4''$ resolution map, we confirm the detection of a radio feature $\sim 1.4''$ from the quasar core found by Gobeille et al. (2014) using the same data. We find no significant additional emission coinciding with the rest of the X-ray jet. Figure 2 shows a *Chandra* image of the jet, rebinned to 0.1 ACIS pixels and smoothed with a $0.5''$ Gaussian filter, overlaid with 4.86 GHz radio contours.

Note that very long baseline interferometry maps show apparent superluminal motion up to $\sim 6.6c$ in a one-sided milliarcsecond-scale jet oriented toward the extended structure seen in X-rays, indicating relativistic beaming on small scales (Britzen et al. 2008).

3.2. Spectral fitting and flux measurements

3.2.1. Extended jet

For the position on the detector corresponding to the quasar core, the 90% enclosed-counts fraction aperture of the *Chandra* point-spread function (PSF) has a radius of $r_{PSF90} = 1.77''$. We extracted X-ray spectra from a $10''$ -long rectangular region with a width of $2r_{PSF90}$, starting at a minimum distance of r_{PSF90} and extending out to $10'' + r_{PSF90} \simeq 12''$ from the quasar core.

We fit the resulting spectrum in the $0.6 - 7.5 \text{ keV}$ energy range with an absorbed power-law model, with the

hydrogen column density fixed to the Galactic value, $N_{\text{H}} = 6.2 \times 10^{20} \text{ cm}^{-2}$ (Kalberla et al. 2005), assuming no intrinsic absorption. The background was estimated from an annulus centered on the X-ray peak, with inner and outer radii of $15''$ and $30''$. The best-fit power-law index is $\Gamma_x = 1.74^{+0.34}_{-0.32}$, with a corresponding flux density at 1 keV of $2.7 \pm 0.7 \text{ nJy}$.

This extraction region does not include the radio knot at $\sim 1.4''$, which is only marginally resolved from the quasar core with *Chandra* (Section 3.2.2). The extended jet is thus remarkably radio faint, with no visible emission in both VLA images. To estimate upper limits, we used the $1.5''$ -beam images and defined four adjacent $1.5'' \times 2''$ apertures elongated along the X-ray jet direction (position angle $PA = -60^\circ$), centered $3.1''$, $5.4''$, $7.7''$, and $10.0''$ from the quasar. Using the AIPS task UVSUB to subtract the cores from the (u, v) data, as well as the modeled Gaussian representing the $1.4''$ knot in the 1.43 GHz data (below), the 3σ point source upper limits in each of the respective apertures were < 0.6 , < 0.6 , < 0.6 , and $< 0.4 \text{ mJy}$ at 1.43 GHz, and < 0.8 (larger due to contamination from the adjacent $1.4''$ knot), < 0.3 , < 0.4 , and $< 0.3 \text{ mJy}$ at 4.71 GHz. Assuming the radio jet is composed of a series of four unresolved radio knots within the defined apertures, the total radio emission co-spatial with the X-ray jet visible beyond the $1.4''$ knot is thus < 2.2 and $< 1.8 \text{ mJy}$, corresponding to $[\nu F_\nu]_x / [\nu F_\nu]_r > 205$ and > 73 at 1.43 and 4.71 GHz, respectively.

In addition, we detect excess X-ray emission (a total of 10 counts) located $35''$ from the quasar core (280 kpc, projected), along the same position angle as the jet (Figure 2). The hypothesis that this excess of counts is solely due to Poisson fluctuations around the average background level estimated from a neighbouring region is ruled out at the p -value of 2.18×10^{-5} ; since it lacks any SDSS counterpart, this X-ray feature may therefore likely represent the terminal hotspot of the B3 0727+409 jet. The corresponding 3σ point source upper limits at the location of this X-ray hotspot are $< 0.6 \text{ mJy}$ (1.43 GHz) and $< 0.3 \text{ mJy}$ (4.71 GHz).

3.2.2. Jet knot at $1.4''$

By measuring the count rates in four partial annuli with opening angles of 90° and spanning $0.5 - 1 r_{\text{PSF}90}$ from the quasar core, we estimate that the azimuth corresponding to the radio knot contains 6.3 ± 3.5 X-ray counts above the surface brightness level determined from the other three azimuths. Assuming this emission follows the same power-law index as the extended jet, this implies the knot's flux density at 1 keV is $0.44 \pm 0.10 \text{ nJy}$, and the 2–10 keV luminosity of the entire jet (summing the knot and extended jet) is $\sim (6.1 \pm 2.5) \times 10^{44} \text{ erg s}^{-1}$.

From the VLA data, we measured a flux density for the knot of 1.5 mJy at 4.86 GHz by fitting a circular Gaussian component in the (u, v) plane with the `modelfit` program in DIFMAP. Though at the edge of the beam of the bright core in the lower-resolution 1.43 GHz image, that same knot is clearly visible in the CLEAN components, and we measured a flux density of 4.5 mJy . In the presence of the bright core, we estimate the uncertainties in the flux densities are 20% at both frequencies. The resultant spectral index of the knot is $\alpha = 0.90 \pm 0.23$. The

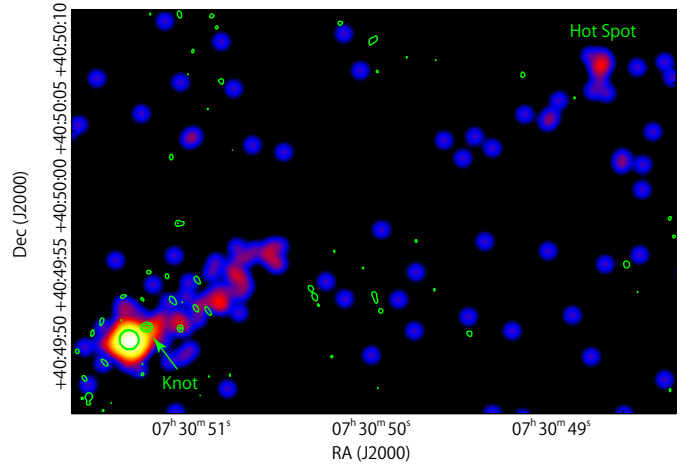


FIG. 2.— A zoom-in on the X-ray image of B3 0727+409 shown in Figure 1, smoothed with a $0.5''$ Gaussian filter. VLA 4.86 GHz contours at 0.29, 0.58, and $0.87 \text{ mJy beam}^{-1}$ are shown in green. We have corrected for a slight offset between the X-ray and radio contours due to the *Chandra* astrometric error. broad-band emission from the knot therefore corresponds to the flux density ratio $[\nu F_\nu]_x / [\nu F_\nu]_r \simeq 15$, with very similar values at both frequencies.

3.2.3. Quasar core

We also extracted spectra from a circular region of radius $r_{\text{PSF}90}$ centered around the quasar core; subtracting the local background as described above and fitting the resulting spectrum with an absorbed power-law, we obtain a best-fit index $\Gamma_x = 1.32 \pm 0.12$ and a 2–10 keV rest frame luminosity of $L_{X,\text{core}} = 2.6^{+0.4}_{-0.5} \times 10^{45} \text{ erg s}^{-1}$. No intrinsic absorption in addition to the Galactic N_{H} is required by the fit.

All our X-ray and radio flux measurements are summarised in Table 1.

4. DISCUSSION

4.1. Origin of the jet X-ray emission

A non-thermal origin provides the most natural explanation for the jet X-ray emission. We modeled the radio-to-X-ray spectrum of the large-scale jet in B3 0727+409 with the IC/CMB scenario assuming a broken power-law shape of the electron energy distribution, $n_e(\gamma') \propto \gamma'^{-p}$ for $\gamma'_{\text{min}} \leq \gamma' \leq \gamma'_{\text{br}}$, and $n_e(\gamma') \propto \gamma'^{-p-1} \exp[-\gamma'/\gamma'_{\text{max}}]$ for $\gamma' > \gamma'_{\text{br}}$, where γ' is the electron Lorentz factor. This parametrization takes into account the expected break in the electron spectrum resulting from radiative cooling. We also assume pressure equipartition between the emitting electrons and the jet magnetic field, and allow for a heavy jet content with one e^-p^+ pair per $1-10 e^\pm$ pairs (see Sikora & Madejski 2000). Finally, we assume a spherical geometry for the $1.4''$ knot with a 3 kpc radius (consistent with the knot's radio extent in the VLA 4.86 GHz image), and a cylindrical geometry for the extended jet with the same radius and a length of 80 kpc.

The broad-band jet spectrum can be described by the model shown in Figure 3, returning reasonable parameters: the jet inclination $\theta \simeq 7.5^\circ$, the jet bulk Lorentz factor $\Gamma \simeq 10$ (meaning $\delta \simeq 7.4$), the jet magnetic field decreasing slowly along the outflow from $B' \simeq 30 \mu\text{G}$ down to $15 \mu\text{G}$, a “standard” form of the electron energy distribution with $\gamma'_{\text{min}} = 10$, $\gamma'_{\text{max}} = 10^5$, $p = 2.5$,

TABLE 1
FLUX MEASUREMENTS FOR THE B3 0727+409 JET AND QUASAR CORE. UPPER LIMITS ARE QUOTED AT THE 3σ LEVEL.

	core	1.4'' knot	extended jet	hot spot
<i>Chandra</i> counts (0.6–7.5 keV)	212 ± 15	6.3 ± 3.5	38 ± 6	10 ± 3
X-ray power-law index Γ	1.32 ± 0.12	1.74 (assumed)	1.74 $^{+0.34}_{-0.32}$	1.74 (assumed)
0.6 – 7.5 keV flux (erg cm $^{-2}$ s $^{-1}$)	1.26 $^{+0.2}_{-0.13}$ × 10 $^{-13}$	~ 0.32 × 10 $^{-14}$	1.92 $^{+0.50}_{-0.62}$ × 10 $^{-14}$	~ 0.51 × 10 $^{-14}$
2–10 keV luminosity (erg s $^{-1}$)	2.6 $^{+0.4}_{-0.5}$ × 10 45	~ 0.9 × 10 44	5.2 $^{+1.9}_{-3.0}$ × 10 44	~ 1.4 × 10 44
flux density at 1 keV (nJy)	11.4 ± 1.2	0.44 ± 0.10	2.7 ± 0.7	0.71 ± 0.18
VLA 1.43 GHz flux density (mJy)	294 ± 15	4.5 ± 0.9	< 2.2	< 0.6
VLA 4.86 GHz flux density (mJy)	243 ± 12	1.5 ± 0.3	–	–
VLA 4.71 GHz upper limit (mJy)	–	–	< 1.8	< 0.3

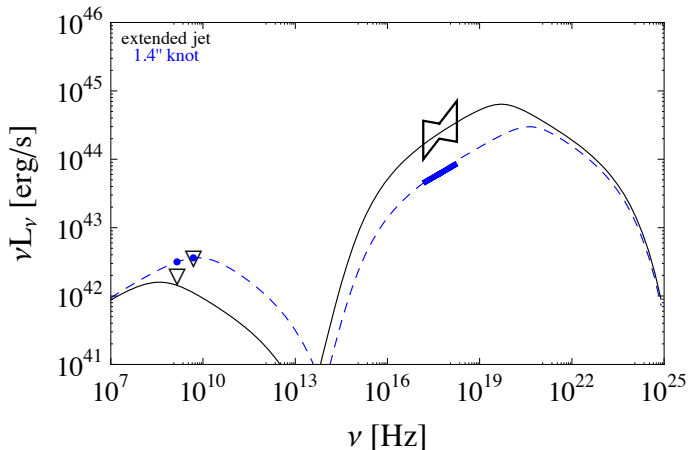


FIG. 3.— The spectral energy distributions of the B3 0727+409 extended jet and 1.4'' knot, along with the corresponding synchrotron plus IC/CMB model curves.

and the cooling break decreasing from $\gamma'_{br} = 3 \times 10^3$ at the position of the 1.4'' knot down to $\gamma_{br} = 10^3$ at the position of the outer jet.

Although all parameters are currently only weakly constrained by the data, this model seems to favour a high total jet kinetic power of the order of $L_j \sim (0.3 - 3) \times 10^{47}$ erg s $^{-1}$ (depending on the exact proton content), and highly relativistic jet bulk velocities maintained over very large scales of order the de-projected source size, $\ell_{dep} \gtrsim 600$ kpc. However, the estimated jet kinetic power further depends on various assumptions in our model: for a purely leptonic jet, L_j would be smaller than cited here, while if the magnetic field energy density is below the equipartition value, L_j would increase, while the required relativistic beaming would decrease. Note also that, alternatively, a synchrotron origin of the X-ray emission is not excluded by the data (however, see the discussion at the end of Section 4.2).

On the other hand, a thermal origin of the X-ray emission from the extended jet region is implausible: the best-fit thermal model (employing the *apec* model with a metallicity fixed at 0.2 Solar) implies a best-fit temperature of $kT = 17.8^{+33.9}_{-6.8}$ keV, which would be unusually high for any truly diffuse structure at $z = 2.5$. Also the corresponding electron density, n_e , and total mass would be exceptional: assuming the same cylindrical geometry as above, the best-fit emission measure of the *apec* model translates to $n_e \sim 0.8 f^{-1/2}$ cm $^{-3}$ and $M_{gas} \sim 4 f^{1/2} \times 10^{10} M_\odot$, with $f < 1$ denoting the fill-

ing factor of the gas (with respect to the assumed cylindrical geometry). Such large amounts of very hot gas aligned with radio jets have not been observed in luminous quasars, although see Carilli et al. (2002) for the $z = 2.2$ radio galaxy PKS 1138-262.

4.2. Cosmological context

In the past, several claims have been made for distinct jet properties of high-redshift quasars when compared with their low-redshift analogs. For example, Volonteri et al. (2011) argued for a decrease of the average bulk Lorentz factor of high-redshift jets, because of an apparent deficit of luminous SDSS radio-loud quasars above $z \sim 3$ with respect to the model predictions based on the Swift/BAT (Burst Alert Telescope) hard X-ray survey. Additionally, Singal et al. (2013) demonstrated that the “radio-loudness” (i.e., the ratio of the 5 GHz core radio flux to the *B*-band core flux) of the SDSS×FIRST (Faint Images of the Radio Sky at Twenty cm) quasar population increases with redshift.

B3 0727+409 appears particularly interesting in this context for several reasons. First, the X-ray luminosity of its large-scale jet is only 5–6 times lower than the X-ray luminosity of the core. This is in contrast to the lower-redshift quasars targeted with *Chandra*, for which the jet-to-core X-ray luminosity ratio is typically ~ 0.01 , or lower (see Marshall et al. 2005). Thus, the active nucleus of B3 0727+409 seems *under-luminous* in X-rays with respect to the emission of its large-scale outflow.

Second, the unresolved core of B3 0727+409 appears particularly radio-loud for its accretion rate. Using the SDSS spectrum, Jamroz et al. (2014) estimate the mass of the central black hole to be between $M_{BH} = (3.33 \pm 1.70) \times 10^8 M_\odot$ (from the MgII line) and $(2.26 \pm 0.34) \times 10^8 M_\odot$ (based on the CIV line). The bolometric luminosity of the accreting matter estimated from the MgII line is $L_d \simeq 1.5 \times 10^{45}$ erg s $^{-1}$, meaning the accretion rate is $\dot{m}_{acc} \simeq \eta_d^{-1} (L_d/L_{Edd}) \sim 0.4$ in Eddington units, for the standard $\eta_d \simeq 10\%$ radiative efficiency of the accretion disk. Given this rate, B3 0727+409 appears to be characterized by a surprisingly large radio-loudness parameter of $\mathcal{R} \simeq 10^6$, at least 100 times larger than local quasars with comparable L_d/L_{Edd} ratios (see Sikora et al. 2007). Note that our IC/CMB modeling implies moreover $L_j/L_{Edd} \sim 1 - 10$, which is consistent with a very high (maximum) efficiency of the jet production in high- z sources (Tchekhovskoy et al. 2011).

Finally, in Figure 4, we compare the measurements of $[\nu F_\nu]_{x(1 \text{ keV})}/[\nu F_\nu]_{r(1.4 \text{ GHz})}$ for B3 0727+409 to those of

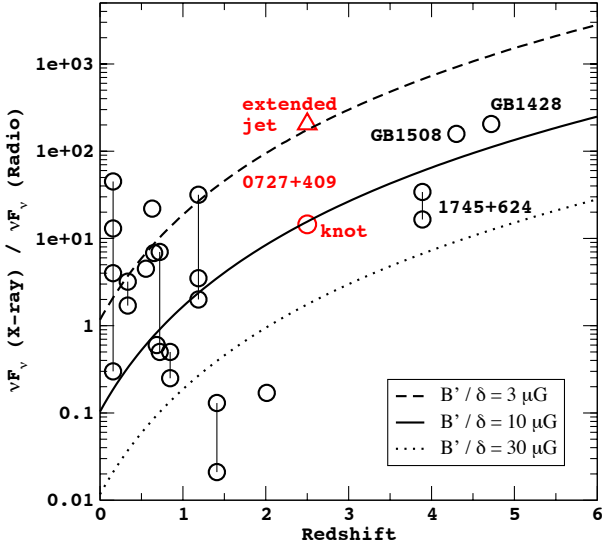


FIG. 4.— Plot of the $[\nu F_\nu]_X / [\nu F_\nu]_R$ ratio vs. redshift for X-ray quasar jets detected with *Chandra* (adapted from Cheung 2004, with the addition of two subsequently detected $z > 3.5$ examples). B3 0727+409 is shown in red; the triangle represents the 3σ lower limit for the part of the jet lacking radio detection. Curves indicate the expected energy flux ratio in the framework of the IC/CMB scenario for given combinations of B' and δ (see Equation 1). Different knots from the same jet are connected by thin vertical lines.

previously published large-scale X-ray jets detected with *Chandra*. The X-ray-to-radio luminosity ratios for our target appear consistent with the amplification expected from the IC/CMB model in the case of large jet bulk velocities. This seems to disfavour a synchrotron origin of the jet X-ray emission in B3 0727+409. Nonetheless, the statistical uncertainties are large due to the relatively short exposure time, and the redshift distribution of *Chandra* jets at $z \gtrsim 2 - 3$ is still rather sparsely sampled. Deeper X-ray and radio data will provide significantly improved constraints on the jet emission model for this quasar.

5. SUMMARY

We report on the serendipitous discovery of an extended ($\sim 12''$, or ~ 100 kpc projected) X-ray jet associated with the $z = 2.5$ quasar B3 0727+409, for which the

archival VLA maps reveal no radio counterpart (except for a single knot $\sim 1.4''$ from the quasar core). A possible X-ray hot spot is identified $35''$ (280 kpc) from the quasar. The remarkable X-ray luminosity of the structure, $L_{2-10 \text{ keV}} \gtrsim 6 \times 10^{44} \text{ erg s}^{-1}$, implies a very efficient production of non-thermal X-ray photons by ultra-relativistic jet electrons. The large X-ray-to-radio luminosity ratio supports the scenario in which this is the inverse-Comptonization of the CMB photons which dominates radiative outputs of large-scale jets in the X-ray domain (at least in “core-dominated quasars”, since in the cases of sources observed at larger jet viewing angles, i.e. “lobe-dominated quasars” and FR II radio galaxies, the situation may be more complex; see, e.g., Kataoka et al. 2008; Cara et al. 2013; Gentry et al. 2015). If correct, this would further imply a highly relativistic bulk velocity ($\Gamma \sim 10$) maintained on hundreds-of-kpc scales, even at high redshifts, and a very high efficiency of the jet production ($L_j/L_{\text{Edd}} \gtrsim 1$) already during the epoch of quasar formation.

The serendipitous discovery of such an object may signal the existence of an entire population of similar systems with bright X-ray and faint radio jets at high redshift, which will have been missed by the current observing strategies that mostly focus on *Chandra* follow-up of known bright radio jets. Similar predictions for the ubiquity of X-ray bright, radio faint lobes at $z \geq 2$ were put forward by e.g. Fabian et al. (2009) and Mocz et al. (2011). The seemingly different properties of this source compared to local quasars suggest that this selection bias must be accounted for when drawing any conclusions about the redshift evolution of jet properties and indeed about the cosmological evolution of supermassive black holes in general.

L.S. and M.J. were supported by Polish NSC grants DEC-2012/04/A/ST9/00083 and DEC-2013/09/B/ST9/00599, respectively. Y.I. acknowledges a Grant-in-Aid for Japan Society for the Promotion of Science (JSPS) Fellows. C.C.C. was supported at NRL by NASA DPR S-15633-Y. A.Sie. was supported by NASA contract NAS8-03060 to the *Chandra* X-ray Center. N.W. acknowledges NASA grant GO5-16127X.

Facilities: *Chandra*, VLA.

REFERENCES

- Ahn, C. P., Alexandroff, R., Allende Prieto, C., Anderson, S. F., Anderton, T., Andrews, B. H., Aubourg, É., Bailey, S., Balbinot, E., Barnes, R., & et al. 2012, *ApJS*, 203, 21
- Bridle, A. H., & Greisen, E. W. 1994, The NRAO AIPS Project – a Summary (AIPS Memo 87; Charlottesville: NRAO)
- Britzen, S., Vermeulen, R. C., Campbell, R. M., Taylor, G. B., Pearson, T. J., Readhead, A. C. S., Xu, W., Browne, I. W., Henstock, D. R., & Wilkinson, P. 2008, *A&A*, 484, 119
- Cara, M., Perlman, E. S., Uchiyama, Y., Cheung, C. C., Coppi, P. S., Georganopoulos, M., Worrall, D. M., Birkinshaw, M., Sparks, W. B., Marshall, H. L., Stawarz, L., Begelman, M. C., O’Dea, C. P., & Baum, S. A. 2013, *ApJ*, 773, 186
- Carilli, C. L., Harris, D. E., Pentericci, L., Röttgering, H. J. A., Miley, G. K., Kurk, J. D., & van Breugel, W. 2002, *ApJ*, 567, 781
- Cheung, C. C. 2004, *ApJ*, 600, L23
- Cheung, C. C., Stawarz, L., & Siemiginowska, A. 2006, *ApJ*, 650, 679
- Cheung, C. C., Stawarz, L., Siemiginowska, A., Gobeille, D., Wardle, J. F. C., Harris, D. E., & Schwartz, D. A. 2012, *ApJ*, 756, L20
- Fabian, A. C., Chapman, S., Casey, C. M., Bauer, F., & Blundell, K. M. 2009, *MNRAS*, 395, L67
- Gentry, E. S., Marshall, H. L., Hardcastle, M. J., Perlman, E. S., Birkinshaw, M., Worrall, D. M., Lenc, E., Siemiginowska, A., & Urry, C. M. 2015, *ApJ*, 808, 92
- Ghisellini, G. & Celotti, A. 2001, *MNRAS*, 327, 739
- Ghisellini, G., Celotti, A., Tavecchio, F., Haardt, F., & Sbaratto, T. 2014, *MNRAS*, 438, 2694
- Gobeille, D. B., Wardle, J. F. C., & Cheung, C. C. 2014, arXiv:1406.4797
- Hardcastle, M. J. 2006, *MNRAS*, 366, 1465
- Harris, D. E. & Krawczynski, H. 2006, *ARA&A*, 44, 463
- Jamroz, M., Stawarz, L., Marchenko, V., Kuźmicki, A., Ostrowski, M., Cheung, C. C., & Sikora, M. 2014, *MNRAS*, 441, 1260

- Kalberla, P. M. W., Burton, W. B., Hartmann, D., Arnal, E. M., Bajaja, E., Morras, R., & Pöppel, W. G. L. 2005, *A&A*, 440, 775
- Kataoka, J., Stawarz, L., Harris, D. E., Siemiginowska, A., Ostrowski, M., Swain, M. R., Hardcastle, M. J., Goodger, J. L., Iwasawa, K., & Edwards, P. G. 2008, *ApJ*, 685, 839
- Marshall, H. L., Schwartz, D. A., Lovell, J. E. J., Murphy, D. W., Worrall, D. M., Birkinshaw, M., Gelbord, J. M., Perlman, E. S., & Jauncey, D. L. 2005, *ApJS*, 156, 13
- Mocz, P., Fabian, A. C., & Blundell, K. M. 2011, *MNRAS*, 413, 1107
- Schwartz, D. A. 2002, *ApJ*, 569, L23
- Shepherd, M. C., Pearson, T. J., & Taylor, G. B. 1994, *BAAS*, 26, 987
- Siemiginowska, A., Smith, R. K., Aldcroft, T. L., Schwartz, D. A., Paerels, F., & Petric, A. O. 2003, *ApJ*, 598, L15
- Sikora, M. & Madejski, G. 2000, *ApJ*, 534, 109
- Sikora, M., Stawarz, L., & Lasota, J.-P. 2007, *ApJ*, 658, 815
- Singal, J., Petrosian, V., Stawarz, L., & Lawrence, A. 2013, *ApJ*, 764, 43
- Stawarz, L., Sikora, M., Ostrowski, M., & Begelman, M. C. 2004, *ApJ*, 608, 95
- Tavecchio, F., Maraschi, L., Wolter, A., Cheung, C. C., Sambruna, R. M., & Urry, C. M. 2007, *ApJ*, 662, 900
- Tchekhovskoy, A., Narayan, R., & McKinney, J. C. 2011, *MNRAS*, 418, L79
- Volonteri, M., Haardt, F., Ghisellini, G., & Della Ceca, R. 2011, *MNRAS*, 416, 216
- Volonteri, M., Sikora, M., Lasota, J.-P., & Merloni, A. 2013, *ApJ*, 775, 94
- Yuan, W., Fabian, A. C., Celotti, A., & Jonker, P. G. 2003, *MNRAS*, 346, L7