

ECCENTRICITY GROWTH AND ORBIT FLIP IN NEAR-COPLANAR HIERARCHICAL THREE BODY SYSTEMS

GONGJIE LI¹, SMADAR NAOZ¹, BENEC KOCIS^{1,2}, ABRAHAM LOEB¹

¹ Harvard-Smithsonian Center for Astrophysics, The Institute for Theory and Computation,
 60 Garden Street, Cambridge, MA 02138, USA

² Institute for Advanced Study, Princeton, NJ 08540, USA

Draft version September 18, 2018

ABSTRACT

The secular dynamical evolution of a hierarchical three body system, in which a distant third object orbits around a binary has been studied extensively, demonstrating that the inner orbit can undergo large eccentricity and inclination oscillations. It was shown before that starting with a circular inner orbit, large mutual inclination ($40^\circ - 140^\circ$) can produce long timescale modulations that drive the eccentricity to extremely large value and can flip the orbit. Here, we demonstrate that starting with an almost coplanar configuration, for eccentric inner and outer orbits, the eccentricity of the inner orbit can still be excited to high values, and the orbit can flip by $\sim 180^\circ$, rolling over its major axis. The $\sim 180^\circ$ flip criterion and the flip timescale are described by simple analytic expressions that depend on the initial orbital parameters. With tidal dissipation, this mechanism can produce counter-orbiting exo-planetary systems. In addition, we also show that this mechanism has the potential to enhance the tidal disruption or collision rates for different systems. Furthermore, we explore the entire e_1 and i_0 parameters space that can produce flips.

1. INTRODUCTION

The Kozai-Lidov mechanism (Kozai 1962; Lidov 1962) has proven very useful for interpreting different astrophysical systems. For example, it has been shown that its application can explain Hot Jupiters configurations and obliquity (e.g. Holman et al. 1997; Wu & Murray 2003; Fabrycky & Tremaine 2007; Veras & Ford 2010; Correia et al. 2011; Naoz et al. 2011, 2012). Furthermore, close stellar binaries with two compact objects are likely produced through triple evolution, and secular effects may play key role in these systems and in their remnants (e.g. Harrington 1969; Mazeh & Shoham 1979; Soderhjelm 1982; Kiseleva et al. 1998; Ford et al. 2000; Eggleton & Kiseleva-Eggleton 2001; Fabrycky & Tremaine 2007; Perets & Fabrycky 2009; Thompson 2011; Katz & Dong 2012; Shappee & Thompson 2013; Naoz et al. 2013a; Naoz & Fabrycky submitted). Secular effects have been proposed as an important element both in the growth of black holes at the centre of dense star clusters and the formation of short-period binaries black hole (Blaes et al. 2002; Miller & Hamilton 2002; Wen 2003) and tidal disruption events (Chen et al. 2009, 2011; Wegg & Bode 2011; Bode & Wegg 2013; Li et al. 2013).

The Kozai-Lidov mechanism was first discussed by Kozai (1962) and Lidov (1962), who applied the mechanism for specific configurations where the outer orbit was circular and one of the members inner binary was a test (massless) particle. In this situation, the component of the inner orbit's angular momentum projected on the total angular momentum of the whole system (z axis) is conserved. To lowest order, the quadrupole approximation provides a valid presentation of the system (Lidov & Ziglin 1974). In that case, the system is integrable and

the eccentricity and the inclination undergo large oscillations when $i > 39.2$ degree due to the “Kozai resonance” (Thomas & Morbidelli 1996).

Recently, Naoz et al. (2011, 2012) showed that relaxing either one of these assumptions, (i.e., an eccentric outer orbit, or non-negligible mass binary members) leads to qualitatively different behavior. In this case the z-component of the inner, and outer orbit's angular momentum is not conserved. Considering systems beyond the test particle approximation, or a circular orbit, requires the octupole-level of approximation (Harrington 1968, 1969; Ford et al. 2000; Blaes et al. 2002).

The octupole approximation can lead to extremely large values for the inner orbit's eccentricity (Ford et al. 2000; Naoz et al. 2013a; Teyssandier et al. 2013). Furthermore, the inner orbit's inclination can flip its orientation from prograde to retrograde, with respect to the total angular momentum (Naoz et al. 2011, 2013a). We refer to this process as the *eccentric Kozai-Lidov* (EKL) mechanism. It has been shown in Naoz et al. (2013a) that the secular approximation can be used as a tool for understanding different astrophysical settings, from massive or stellar compact objects to planetary systems.

We focus on the octupole order when the inclination is set to be almost coplanar. Lee & Peale (2003) considered the case when the mutual inclination is zero, and they showed that the eccentricity can oscillate due to the octupole effects. Here we set the mutual inclination to be non-zero but still very small. We show both numerically and analytically, that an eccentric inner orbit ($e_1 > 0.6$) in almost coplanar configuration with an eccentric outer orbit becomes highly eccentric ($e_1 \gtrsim 0.9999$) due to the octupole effects. Provided that it avoids a direct collision with or tidal disruption by the central object, it undergoes a $\sim 180^\circ$ flip. We derive the flip criterion analytically (equation (14)), and we apply this mechanism

to the retrograde hot jupiters and discuss its application to tidal disruptions.

The paper is organized as follows. In §2, we demonstrate the coplanar flip, and derive the analytical expression for the flip criterion and timescale. In §3, we start the system with a large range of parameter space to study the flip criterion and timescale. Finally, in §4, we discuss the applications of the coplanar flip to exo-planetary systems and tidal disruption events.

2. COPLANAR FLIP

The Kozai-Lidov mechanism relates to the hierarchical three-body system as shown in Figure 2. The parameter ϵ ,

$$\epsilon = \frac{a_1}{a_2} \frac{e_2}{1 - e_2^2}, \quad (1)$$

is small, where a is the semi-major axis and e is the eccentricity of the inner “1” and outer “2” orbit (Naoz et al. 2013a).

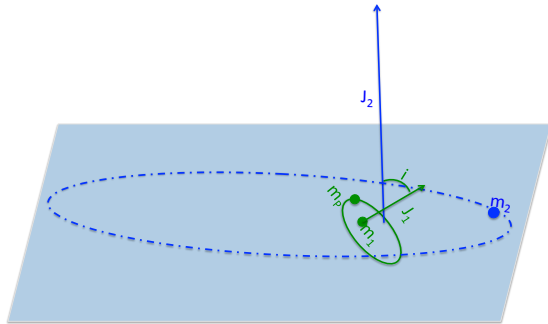


Figure 1. Configuration of the hierarchical 3-body system. An object m_P orbits around the object m_1 and forms an inner binary. The outer binary is composed of the outer object m_2 orbiting the center mass of m_1 and m_P . The parameters of the inner and outer binary are denoted by subscripts 1 and 2, respectively. The angle i represents the mutual inclination between the two orbits, and J_1 and J_2 represent the orbital angular momenta of the inner and outer binary. The near-coplanar case corresponds to $i \sim 0^\circ$.

In the test particle quadrupole approximation ($m_P \rightarrow 0$, $e_2 = 0$), the Kozai-Lidov resonance is between the longitude of periapsis and the longitude of ascending node of the inner orbit (Kozai 1962). The eccentricity and the inclination oscillate with large amplitudes when the inclination is over 40 degree. This resonance also exists if the test particle mass is significant. The quadrupole approximation describes the orbital evolution when the outer orbit is circular. When the outer orbit is non-circular, the octupole approximation is needed, inducing variations in eccentricity and inclination on longer timescales, and causes excursions to even higher eccentricities and inclinations above 90° (Naoz et al. 2011, 2013a). However, starting with a circular inner orbit, the inclinations that produce this behavior are restricted to the range of $\sim 40^\circ - 140^\circ$.

Starting with an almost coplanar configuration ($e_1 = 0.8$, $i = 5^\circ$), we find that the inner orbit can still flip

if it starts eccentric (the high eccentricity low inclination case: hereafter HeLi). We show the flip in Figure 2 using direct N-body integrations, with the MERCURY software package (Chambers & Migliorini 1997). The remarkable agreement with the integration using the secular approximation up to the octupole order is also shown in Figure 2.

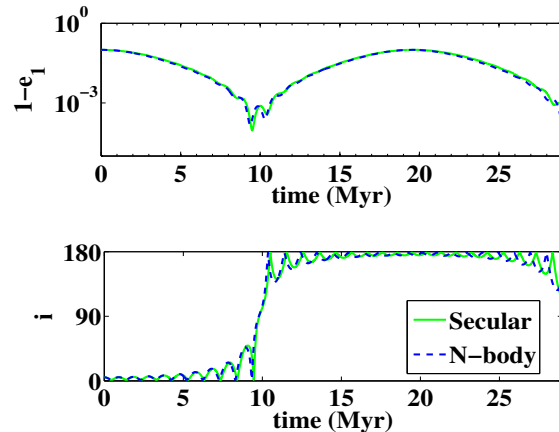


Figure 2. The consistency and convergence of the numerical method for the point mass dynamical evolution of the inner orbit. We set $m_1 = 1M_\odot$, $m_2 = 0.02M_\odot$, $m_P = 10^{-3}M_\odot$, $a_1 = 1$ AU, $a_2 = 50$ AU, $i = 5^\circ$, $e_1 = 0.9$, $e_2 = 0.7$, $\omega_1 = \omega_2 = \Omega_2 = 0^\circ$ and $\Omega_1 = 180^\circ$. The green line represents the run integrated using the secular approximation, and the dashed blue line represents the results of the N-body simulation using the Mercury code. The results of the two methods agree. In both cases, the test particle exhibits an 180° flip in a coplanar configuration.

The flip in the HeLi case is qualitatively different from the low eccentricity high inclination case (LeHi case, see Figure 3 left panel). Specifically, in the initially coplanar case, the oscillation amplitude of the inclination is small maintaining a coplanar configuration before the flip, as the eccentricity grows monotonically to large values. The timescale for the inclination to cross over 90° (namely the flip timescale) is much shorter. Moreover, the underlying resonances responsible for the flips are different (Li et al. in prep.). The HeLi case is dominated by only octupole order resonances. However, the LeHi case is dominated by both the quadrupole order resonances and the octupole order resonances. As a comparison, we illustrate the difference in the HeLi case in the right panel of Figure 3.

To illustrate the orbital evolutions, we show the movies¹ of the inner orbital evolution in the test-particle limit for both cases. We set the z axis to be aligned with the total angular momentum and the x axis is aligned with the ascending node of the outer orbit. In the test particle limit, the outer orbit is stationary. In the movies, the inner orbit is painted according to the value of the mean anomaly. The black arrow represents the normalized orbital angular momentum, and the pink arrow represents the z component of the angular momentum. The orbital flip can be observed in the rapid reorientation of

¹ <https://www.cfa.harvard.edu/~gli/images/lowi.mp4>;
<https://www.cfa.harvard.edu/~gli/images/highi.mp4>

the pink arrow from the $+z$ to the z direction. The black arrow shows the orientation of the orbit. The orbit rolls over its major axis when it flips. This can be understood analytically as dJ_1/dt is perpendicular to the eccentricity vector at $i = 90^\circ$.

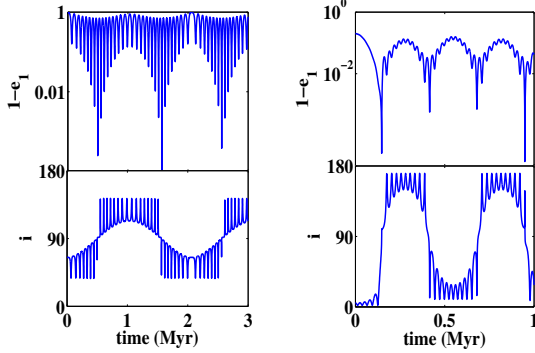


Figure 3. The evolution of the inner orbit's eccentricity and mutual inclination. We set the mass of m_1 and m_P to a solar and a Jupiter mass, and the mass of the outer perturber m_2 to $0.03M_\odot$, and $\omega_1 = 0^\circ$, $\Omega_1 = 180^\circ$, $e_2 = 0.6$, $a_1 = 4$ AU, $a_2 = 50$ AU. We use the secular approximation to calculate the dynamical evolution of point masses. The left panel shows the standard Kozai cycles for comparison, ($e_1 = 0.01$, $i = 65^\circ$), and the right panel shows the eccentric coplanar scenario ($e_1 = 0.8$, $i = 5^\circ$). For the former, both i and e_1 oscillate with large amplitudes, but in the eccentric coplanar case, e_1 increases steadily and i oscillates to maintain a coplanar configuration. The flip occurs much more rapidly in the eccentric coplanar case.

2.1. Analytical Derivation

The coplanar flip phenomenon can be understood analytically in the test particle approximation (i.e. $m_P \rightarrow 0$). In the large inclination regime, it was shown that the behavior associated with the test particle approximation is valid for $m_2/m_P > 7$ (Teyssandier et al. 2013).

This test particle approximation in hierarchical 3-body systems was studied extensively in the past (Lithwick & Naoz 2011; Katz et al. 2011), but only in the regime of large inclinations between the inner and outer orbit's (and for small initial inner eccentricity $e_1 < 0.5$ Lithwick & Naoz 2011). Our initial coplanar configuration simplifies the analytic treatment. The $\sim 180^\circ$ flip occurs due to octupole-level terms, whose importance can be estimated via ϵ .

We follow the equation of motion using a Hamiltonian description for the non-relativistic hierarchical three body problem. We define the energy function as the negative of the Hamiltonian in the secular approximation up to the octupole level (Lithwick & Naoz 2011). The Hamiltonian of such systems is well documented in the literature (e.g. Harrington (1968, 1969); Ford et al. (2000)). The scaled energy function for the hierarchical three-body system in the test particle approximation to this order is $F_{quad} + \epsilon F_{oct}$:

$$F_{quad} = -(e_1^2/2) + \theta^2 + 3/2e_1^2\theta^2 + 5/2e_1^2(1 - \theta^2)\cos(2\omega_1), \quad (2)$$

$$F_{oct} = \frac{5}{16}(e_1 + (3e_1^3)/4) \times ((1 - 11\theta - 5\theta^2 + 15\theta^3)\cos(\omega_1 - \Omega_1) + (1 + 11\theta - 5\theta^2 - 15\theta^3)\cos(\omega_1 + \Omega_1)) - \frac{175}{64}e_1^3((1 - \theta - \theta^2 + \theta^3)\cos(3\omega_1 - \Omega_1) + (1 + \theta - \theta^2 - \theta^3)\cos(3\omega_1 + \Omega_1)), \quad (3)$$

where $\theta = \cos i$, ω_1 is the argument of periapsis of the inner orbit and Ω_1 is the longitude of ascending node of the inner orbit.

To the first order in i , the evolution of e_1 and $\varpi_1 = \omega_1 + \Omega_1$ can be solved (we denote $\varpi_1 = \omega_1 + \Omega_1$ hereafter). Specifically, \dot{e}_1 and $\dot{\varpi}_1$ depend only on e_1 and ϖ_1 :

$$\dot{e}_1 = \frac{5}{8}J_1(3J_1^2 - 7)\epsilon\sin(\varpi_1), \quad (4)$$

$$\dot{\varpi}_1 = J_1\left(2 + \frac{5(9J_1^2 - 13)\epsilon\cos(\varpi_1)}{\sqrt{1 - J_1^2}}\right), \quad (5)$$

where $J_1 = \sqrt{1 - e_1^2}$. Combining the two differential equations, we can express $\cos \varpi_1$ as a function of e_1 :

$$\cos \varpi_1 = \frac{8e_1^2 - C}{e_1(20 + 15e_1^2)\epsilon}, \quad (6)$$

where C is an integration constant, which is the energy that corresponds to $i = 0$ and can be determined from the initial condition. Substituting $\cos(\varpi_1)$ in the differential equation of \dot{e}_1 , we obtain a separable first order differential equation:

$$\dot{e}_1 = -\frac{5}{8}(4 + 3e_1^2)\sqrt{(1 - e_1^2)\left(1 - \frac{(C - 8e_1^2)^2}{25e_1^2(4 + 3e_1^2)^2\epsilon^2}\right)}\epsilon. \quad (7)$$

Integrating equation (7), we get e_1 as a function of time.

Figure 3 shows that the eccentricity increases steadily and the inclination oscillates in the low inclination scenario until the flip occurs. This behavior can also be seen in Figure 4. The steady change of e_1 can be explained by equation (4). Since

$$\frac{5}{8}J_1(3J_1^2 - 7)\epsilon < 0, \quad (8)$$

as ($0 < J_1 < 1$), the sign of \dot{e}_1 depends on $\sin(\varpi_1)$, and e_1 reaches its extremum when $\sin(\varpi_1) = 0$. In addition, since ϖ_1 vanishes to the quadrupole order, the change of ϖ_1 is small. Thus, e_1 does not oscillate over the quadrupole timescale. Instead, e_1 increases or decreases monotonically to e_{min} or e_{max} .

Using the conservation of $F_{quad} + \epsilon F_{oct}$, we can estimate the evolution of the inner orbit in the low inclination case by calculating the constant energy curve in Figure 4 (pink dashed line). The total energy $F_{quad} + \epsilon F_{oct}$ depends on the four variables: e_1 , i , ω_1 and Ω_1 . To obtain the maximum inclination, i_{max} as a function of e_1 as shown in Figure 4, we need to express ω_1 and Ω_1 as a

function of e_1 at $i = i_{max}$. From the equation of motion, $\dot{i} \propto \sin(2\omega_1)$, thus the maximum of inclination occurs at $\omega_1 = 0$. When $\omega_1 = 0$, $\cos \varpi = \cos \Omega$, thus, substituting equation 6 in the conservation of $F_{quad} + \epsilon F_{oct}$, we get i_{max} as a function of e_1 . The analytic expression is compared with the numerical trajectory in Figure 4, where the evolution of e_1 and i are obtained by integrating the equations of motion in the secular approximation.

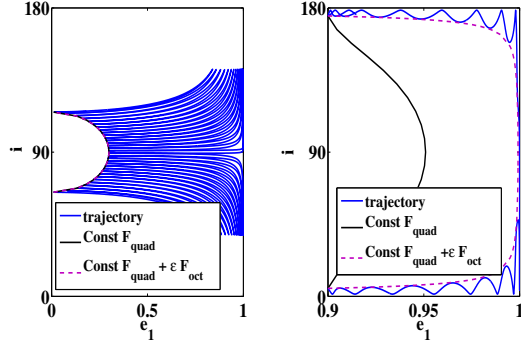


Figure 4. Left Panel: standard Kozai-Lidov scenario with initial conditions $e_1 = 0.01$, $i = 65^\circ$, $m_1 = 0.3M_\odot$, $m_2 = 0.1M_\odot$, $a_1 = 1$ AU, $a_2 = 40$ AU, $\omega_1 = 0^\circ$, $\Omega_1 = 180^\circ$. Right Panel: the eccentric coplanar case, with initial conditions $e_1 = 0.9$, $i = 5^\circ$, $m_1 = 0.3M_\odot$, $m_2 = 0.03M_\odot$, $a_1 = 1$ AU, $a_2 = 40$ AU, $\omega_1 = 0^\circ$, $\Omega_1 = 180^\circ$. The evolution tracks represent the change of J_z (Lithwick & Naoz 2011). The inclination i and e_1 oscillate for large initial inclinations, while in the low inclination case, i oscillates and e_1 increases steadily. The dashed line represents the constant $F_{quad} + \epsilon F_{oct}$ curve at $\omega_1 = 0^\circ$, which sets the maximum or minimum inclination during a quadrupole cycle. The black solid line represents the constant F_{quad} curve. The maximum inclination in each quadrupole Kozai cycle follows the constant F_{quad} curve only in the HiLe mechanism.

Moreover, Figure 4 shows another major difference between the LeHi behavior and the HeLi case studied here. For the LeHi case, energy conservation of the quadrupole approximation, F_{quad} , can be used to find the maximum eccentricity and the minimum inclination. However, the octupole correction is non-negligible in the HeLi case.

The flip time can be estimated using equation (7). Since $\sin \varpi_1 < 1$, e_1 increases steadily before the flip, the flip time scale can be estimated as:

$$t_{flip} = \int_{e_{min}}^{e_{max}} \dot{e}_1^{-1} de. \quad (9)$$

The initial conditions of this configuration are $i \sim 0$, $e_{1,0} \rightarrow 1$, where the subscript “0” represents the initial condition. Since e_1 increases monotonically until the flip, we set the minimum eccentricity to be the initial eccentricity, i.e., $e_{min} = e_{1,0}$. Furthermore, the maximum eccentricity is simply $e_{max} = 1$.

On the other hand, when $\sin(\varpi) > 1$, e_1 decreases first before it increases. Since the flip always occurs at the maximum eccentricity, the flip time is simply:

$$t_{flip} = \int_{e_0}^{e_{min}} \dot{e}_1^{-1} de + \int_{e_{min}}^{e_{max}} \dot{e}_1^{-1} de. \quad (10)$$

We calculate e_{min} with equation (6) by setting $\cos(\varpi) = 1$ and estimate the flip time. As shown in Figure 5 the

analytical flipping time, t_{flip} , agrees well with the numerical results.

It is straightforward now to derive the flip condition. Rearranging equation (6), we find

$$\epsilon \cos(\varpi_1) = \frac{8e_1^2 - C}{e_1(20 + 15e_1^2)}, \quad (11)$$

where C is the integration constant (energy at $i = 0$) introduced in equation (6). The difference on left hand side between the initial time and the flip time bound by $\epsilon(1 - \cos(\varpi_1))$. When the orbit flips, $e_1 \rightarrow 1$ and the difference on the right hand side is

$$\frac{8 - C}{35} - \frac{8e_1^2 - C}{e_1(20 + 15e_1^2)}. \quad (12)$$

Thus, a flip will happen when the following condition holds:

$$\epsilon(1 - \cos(\varpi_1)) > \frac{8 - C}{35} - \frac{8e_1^2 - C}{e_1(20 + 15e_1^2)}. \quad (13)$$

Substituting C from the initial condition, we obtain the flip criterion:

$$\epsilon > \frac{8}{5} \frac{1 - e_1^2}{7 - e_1(4 + 3e_1^2) \cos(\omega_1 + \Omega_1)}. \quad (14)$$

Figure 5 compares the analytical and the numerical results. The left panel focuses on the flip criterion, whereas the black line represents the analytical criterion, the green plus symbols represent the numerical runs that do not flip in $10^4 t_{Kozai}$, and the blue cross symbols represent the numerical runs that flip. The timescale t_{Kozai} is defined as:

$$t_{Kozai} = \frac{m_1}{m_2} \left(\frac{a_2}{a_1} \right)^3 (1 - e_2^2)^{3/2} (1 - e_1^2)^{1/2} P_{in}, \quad (15)$$

where P_{in} is the period of the inner orbit (Innanen et al. 1997; Valtonen & Karttunen 2006). We start the runs for different eccentricities and inclinations. The analytical criterion agrees well with the numerical results. In the right panel of Figure 5, we compare the flip timescale for three arbitrarily chosen eccentricities. The analytical results also agree well with the numerical results. Note that the small inclination assumption holds for most of the evolution, as the actual flip has a much shorter duration than the eccentricity growth that precedes the flip.

3. SYSTEMATIC STUDY OF 180° FLIPS

We explored the entire e_1 and i_0 parameters space that can produce flips. We scanned systematically the parameter space of the initial conditions e_1 , i and a_2 and integrate for the secular evolution of the inner orbit in the test-particle limit. For systems that flipped within $1000 t_{Kozai}$ we recorded the time when the flip happens, where t_{Kozai} is defined in equation (15).

At low eccentricity, the critical inclination (above which the orbit flips) increases. This is consistent with the flip condition of the HiLe mechanism (Lithwick & Naoz 2011; Katz et al. 2011), where here we have extended Figure 8 of Lithwick & Naoz (2011) to larger initial e_1 . However, unlike Lithwick & Naoz (2011) that scan the $e_1(\omega = 0)$ (i.e., the minimal eccentricity) and $i(\omega = 0)$, we determine the initial conditions that will

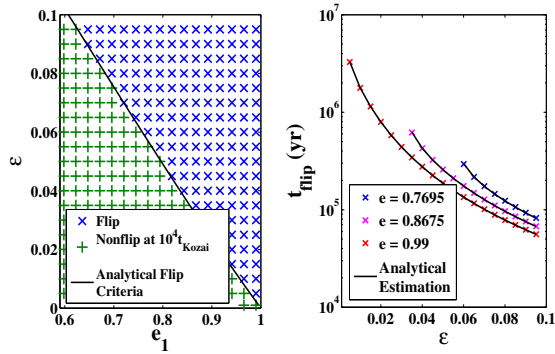


Figure 5. Comparisons of the numerical results and the analytic expressions for the point mass dynamical evolutions. The initial inclination is $i = 5^\circ$. Left panel: the numerical results versus the analytic criterion for the flip condition (equation (2)). The black line indicates the analytic criterion. The numerical result is obtained from the secular integration, where the initial condition is: $m_1 = 1M_\odot$, $m_2 = 0.1M_\odot$, $a_1 = 1\text{AU}$, $a_2 = 45.7\text{AU}$, $\omega_1 = 0^\circ$, $\Omega_1 = 180^\circ$. The blue crosses represent the flipped runs and the green pluses represent the runs that do not flip in $10^4 t_{\text{Kozai}}$, where t_{Kozai} is defined in equation 15. Right panel: the flip timescale for different initial eccentricity. The black line indicates the flip time calculated analytically, and the colored crosses are the flip time recorded in the numerical runs.

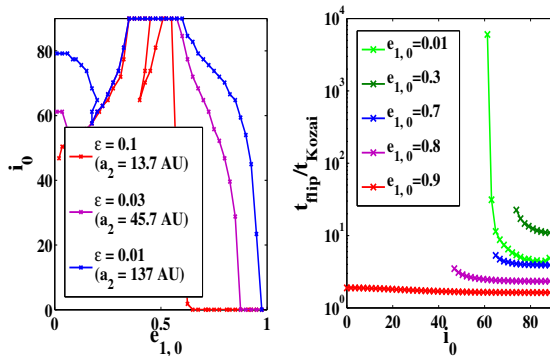


Figure 6. The flip condition and the flip time. Left panel: The flip condition for the whole parameter space of initial e_1 and i for three different outer semi-major axes, a_2 . The initial condition for all the simulations are: $m_1 = 1M_\odot$, $m_2 = 0.1M_\odot$, $a_1 = 1\text{AU}$, $\omega_1 = 0^\circ$, $\Omega_1 = 180^\circ$. a_2 , e_1 and i are different for the runs. The simulations do not include the influence of tides. Initial conditions above the colored lines in the $e_1 - i$ plane exhibit an orbital flip. The red line represents the case when $a_2 = 13.7\text{AU}$ ($\epsilon = 0.1$), the purple line represents the case when $a_2 = 45.7\text{AU}$ ($\epsilon = 0.03$) and the blue line represents the case when $a_2 = 137.5\text{AU}$ ($\epsilon = 0.01$). The flip condition agrees well with our analytic estimates for the eccentric coplanar cases. The flip condition is more complicated at moderate e_1 . Right panel: The flip time for $a_2 = 45.7\text{AU}$. The flip time is shorter for the HeLi case. Note: when e_1 is higher, t_{Kozai} is shorter (see equation 15). Thus, the eccentric coplanar flip time is much shorter than the standard Kozai.

lead to a flip. For the HeLi case, the result is also consistent with the analytical flip condition described in the §2. At moderate eccentricity, the behavior of the inner orbit is more complicated, and cannot be easily decried analytically. Figure 6 depicts the numerical results of the systematic exploration of the parameter space. The left panel of Figure 6 shows the flip condition for different initial inclinations and eccentricities, as a function of different ϵ . Not surprisingly, stronger perturbations (i.e.,

larger ϵ) can cause flips in larger regions of the parameter space. Consistent with Lithwick & Naoz (2011), we also find that the intermediate regime of $e_{1,0} \sim 0.4$ allows for flips.

The right panel of Figure 6 shows the flip time (similar to the right panel of Figure 5, but this time for different initial inclinations). We normalized the time by t_{Kozai} . Note that the flip time of the eccentric coplanar scenario is shorter than that of the HiLe mechanism (as also apparent in the example in Figure 2). In addition, when $e_1 > 0.5$, the flip time is shorter as e_1 increases.

4. APPLICATION TO EXOPLANETS AND TIDAL DISRUPTION EVENTS

The effect we discovered may have different interesting applications. We briefly mention two of them hereafter. As shown in Figure 2, during the evolution the eccentricity can reach very large values, which can result in a small pericenter distance and collisions between the inner two objects. In addition, if the objects do not collide, this allows for tidal dissipation to take place. Specifically, it shrinks and circularizes the orbit. If tide takes place after the orbit rolls over, a counter-orbiting inner orbit can be produced. This configuration is interesting as the inner orbit is almost coplanar with the outer orbit but goes in the opposite direction.

4.1. Counter Orbiting Hot Jupiters

Hot Jupiters – massive extrasolar planets in a very close proximity to their host star ($\sim 1 - 4$ day orbit) – are observed to exhibit interesting characteristics. The planet’s projected orbital orientation ranges from almost perfectly aligned to almost perfectly anti-aligned with respect to the spin of the star (Albrecht et al. 2012). In other words, the sky projected angle between the stellar spin axis and the planetary orbit (the spin-orbit angle, otherwise known as obliquity) is observed to span the full range between 0° and 180° .

Formation theories that rely on a planet slowly spiraling in through angular momentum exchange with the protoplanetary disk produce low obliquities (Lin & Papaloizou (1986), but see Thies et al. (2011); Batygin (2012)). The highly misaligned configuration poses a unique challenge to planet formation and evolution models. It was suggested that secular perturbations due to a distant object (Fabrycky & Tremaine 2007; Veras & Ford 2010; Correia et al. 2011; Naoz et al. 2011, 2012), planet-planet scattering (Ford & Rasio 2008; Nagasawa & Ida 2011; Chatterjee et al. 2011; Boley et al. 2012) and secular chaos excursions (Wu & Lithwick 2011) can explain large obliquity, but cannot explain counter-orbiting configurations. Similar results can be achieved if the star and protoplanetary disk are initially in an aligned configuration for a fine tuned initial condition (see Batygin 2012). Furthermore, a test particle can be captured in a $2 : 1$ mean motion resonance and flip by $\sim 180^\circ$ as migration continues (Yu & Tremaine 2001), and test particles in a debris disk can be flipped due to the interaction of a closely separated planet (Tamayo 2013).

We note that while the EKL mechanism can produce retrograde orbits (both in the inclination and obliquity sense) (Naoz et al. 2011, 2012, 2013a), it cannot produce counter orbiting Hot Jupiters. This is because these studies initialized the inner planet with small eccentric-

ity, which means that the initial inclination needed to produce large eccentricity oscillations is large $\sim 40^\circ - 140^\circ$. Furthermore, these initial conditions results in an inclination which are more likely to be confined in the same regime (Teyssandier et al. 2013). Thus, the final maximum hot Jupiters obliquity reached in these experiments and others (e.g. Fabrycky & Tremaine 2007; Naoz et al. 2012) is $\sim 150^\circ$. An obliquity of $\sim 180^\circ$ could be attributed to projection effects.

The coplanar $\sim 180^\circ$ flip may play an important role in the obliquity evolution of many exoplanetary systems. Coplanar configurations are naturally produced if the planet and the perturbing object (m_2 , a star or a planet) are formed in the same disk, or if they are captured in the disk due to hydrodynamic drag. Eccentricity may be excited by planet-planet scattering or interactions with the protoplanetary disk (Ford & Rasio 2008; Nagasawa & Ida 2011). In addition, eccentric gas giant exoplanets are observed at distances larger than 0.1 AU from their host star (Ford et al. 2000).

During the orbital flip, the orbit becomes radial ($e_1 \rightarrow 1$), which reduces the pericenter distance, and allows tide to operate. Tidal dissipation shrinks the orbit separation and circularizes it (Matsumura et al. 2010). If this happens after the orbital plane rolled over, a counter orbiting Hot Jupiter is formed.

We illustrate this behavior in Figure 7 where the orbit flips within 10 Myr from $\sim 6^\circ$ to $\sim 170^\circ$ and the obliquity flips from 0° to $\sim 173^\circ$. This orbit reaches its equilibrium state in a circular counter-orbiting configuration with a small semi-major axis (0.032 AU). Such large obliquities may represent the observed retrograde hot Jupiter HAT-P-7 b and HAT-P-14 b, where the sky projected obliquities are $182^\circ.5 \pm 9^\circ.4$ and $189^\circ.1 \pm 5^\circ.119$, (Winn et al. 2011).

In Figure 7, we adopt the “equilibrium tidal” model (Hut 1981; Eggleton et al. 1998; Eggleton & Kiseleva-Eggleton 2001). Its complete set of equations of motion can be found in Fabrycky & Tremaine (2007). Specifically, this approach takes into account the rotation of the star, and the distortion of the planet due to rotation and the tide of the star. In addition, it assumes the viscous timescales of the planet and the star are constant and the tidal quality factor Q is proportional to the orbital period of inner orbit (Hansen 2010). In the example we show in Figure 7, we set the viscous timescale of the star and the planet to 50 years and 0.94 years, respectively, which correspond to the quality factors of $Q \sim 10^6$ and 10^5 for a 10 day orbital period. In this calculation we also include General Relativity precession of the inner and outer body, following Naoz et al. (2013b).

The example shown in Figure 7 predicts that this counter-orbiting planet has an eccentric coplanar companion. We stress that this does not mean that one should expect a high abundance of counter orbiting planets, nor that even one exists. This mechanism can produce a large range of final inclinations depending on when tides start to dominate. The pericenter distance shrinks before and during the flips, and when tides become important their effect may effectively halt the orbital flip. In addition, this mechanism drives the inner orbit eccentricity to extremely high values and might result in the planet colliding with or tidally disrupted by the star. Calculating the fraction of systems that will result in a

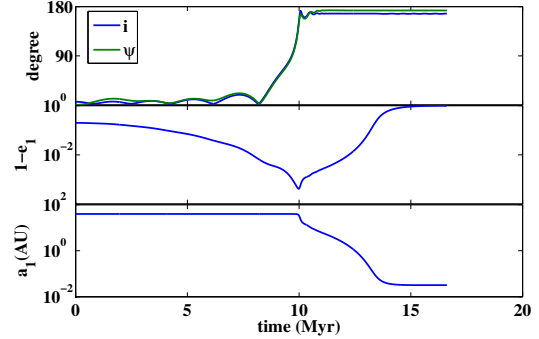


Figure 7. The evolution of the inner orbit under gravitational and tidal forces. The result is obtained by integrating the secular equation of motion. We set the mass and the radius of m_1 to be those of the Sun, and the mass and the radius of m_P to be those of Jupiter, and $m_2 = 0.03M_\odot$. The initial obliquity angle (ψ) is set to be 0. We set $a_1 = 39.35$ AU, $a_2 = 500$ AU, $e_1 = 0.8$, $e_2 = 0.6$, $\omega_1 = 0^\circ$, $\Omega_1 = 180^\circ$, $i = 6^\circ$ for the initial condition. For tides, we set the dissipation quality factor to be $Q_1 = 10^6$, $Q_J = 10^5$. The orbit flips after ~ 10 Myrs. During the flip, $e_1 \sim 1$ and the tidal dissipation forces the orbit to decay and circularize. The orbit reaches equilibrium with $\psi \sim 173^\circ$, $a_1 \sim 0.032$ AU and $e_1 \sim 0$. General Relativity precession of the inner and outer body is included following Naoz et al. (2013b).

counter orbiting planet and the fraction of planets that will collide with the star is beyond the scope of this paper.

Related to the coplanar flips, we explain the behavior found by Fabrycky & Tremaine (2007), where the spin orbit angle flips in the test particle quadrupole limit while the inclination does not flip. In this limit, one of the members of the inner orbit is a test particle and the outer orbit is circular, the z component of the angular momentum is conserved. If the orbit starts prograde $i < 90^\circ$ it will remain prograde. However, the obliquity can flip from prograde to retrograde, as shown in the top panel of Figure 8. This is a different kind of flip because the flips occur in the x-y plane (as discussed below).

In the limit at $i \sim 90^\circ$, dJ_1/dt is in the direction of J_1 and Ω_1 shifts by 180° (Katz et al. 2011). Thus, J_1 moves in a straight line across the origin in the x-y plane and the orbit flips by 180° in the x-y plane. The orbital direction of the inner planet is reversed while the mutual inclination remains less than 90° .

This can be seen in the movies as well. The flip timescale is the quadrupole Kozai timescale. Because the flip of the orbit is abrupt, tides from the planet cannot respond fast enough to realign the stellar spin to the angular momentum of the inner orbit. As a consequence, the spin-orbit angle crosses 90° (Figure 8). The behavior also persists when the inclination is less than 90° , but in that case the shift of the longitude of ascending node and the change in obliquity are less than 180° .

Similar to the HeLi flip, the flip in the x-y plane can also produce $\sim 180^\circ$ counter-orbiting planets with respect to the stellar spin, however, this requires the perturber’s orbit to be nearly perpendicular to the inner orbit. The flip in the x-y plane may also be relevant for gravitational waves emitted by compact object binaries, where the orbital flip changes the polarization angle of the signal.

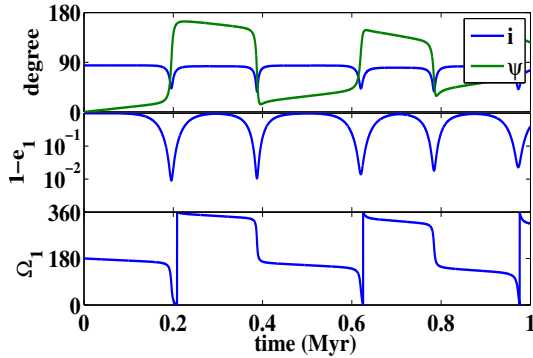


Figure 8. The $\sim 180^\circ$ flip of the spin-orbit angle when the mutual orbital inclination is slightly less than 90° . We set the mass and the radius of m_1 to be those of the Sun, and the mass and the radius of m_P to be those of Jupiter, and $m_2 = 0.03M_\odot$. The initial spin-orbit angle (ψ) is set to be 0. We set $a_1 = 40$ AU, $a_2 = 500$ AU, $e_1 = 0.01$, $e_2 = 0.6$, $\omega_1 = 0^\circ$, $\Omega_1 = 180^\circ$, $i = 85^\circ$ for the initial condition. The top panel shows the point mass dynamical evolution of the inclination and the spin orbit angle, and we can see that during each Kozai cycle and the inclination oscillates, the spin orbit angle flips. In the middle panel, e_1 is plotted as a function of time. In the bottom panel, we show that the longitude of the ascending node shifts by $\sim 180^\circ$ abruptly at the end of each Kozai cycle. This indicates the rapid $\sim 180^\circ$ flip of the orbit in the x-y plane.

4.2. Tidal Disruption Events - Systematic Study

As mentioned above, the eccentric Kozai–Lidov mechanism (large and small inclination) drives the inner orbit eccentricity to very large values. This reduces the pericenter distance. When an object moves close to m_1 , the tidal force of m_1 can get stronger than the object’s self-gravity and hence tidally disrupt the object. For instance, stars may be tidally disrupted by supermassive black holes if they pass very close to the black holes. Tidal disruption of stars by black holes may produce luminous electromagnetic transients that have been observed (e.g. Bade et al. 1996; Komossa & Greiner 1999; Gezari et al. 2003, 2006, 2008, 2009; van Velzen et al. 2011; Cenko et al. 2012; Gezari et al. 2012).

We show an example of an object passing the Roche limit in Figure 9. To mimic the case that produces a counter-orbiting exoplanet (e.g. Figure 7), we use the same initial parameters but with a different semi major axis ($a_1 = 39$ AU). In addition, this calculation includes both tidal dissipation and General Relativity precession effects, similar to Figure 7. In this case, during the flip, the eccentricity increases, causes the pericenter to reach the Roche limit of the planet and disrupting the planet.

A very large eccentricity does not immediately imply a tidal dissipation event, since this depends on the initial separation of the orbit. We map the maximum eccentricity that can be reached during the evolution, which may then be useful to examine the likelihood of tidal disruption for specific systems.

Specifically, we study the maximum eccentricity reached during the evolution for $\epsilon = 0.03$. Since this depends on the time the integration stops, we record the respective maximum eccentricity of the inner orbit for integration times $3t_{\text{Kozai}}$, $5t_{\text{Kozai}}$, $10t_{\text{Kozai}}$ and $30t_{\text{Kozai}}$. As shown in Figure 10 the eccentricity of the inner orbit can be very close to one, with $1 - e_{1,\text{max}} \sim 10^{-4}$ during

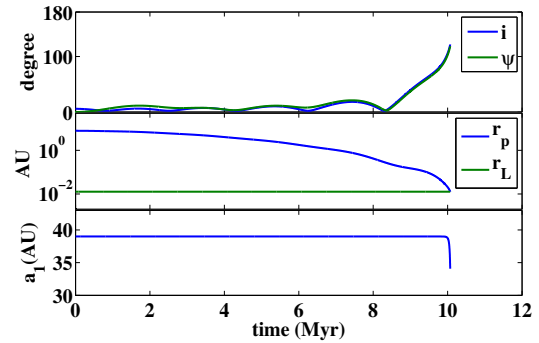


Figure 9. An example illustrating a tidally disruption event. The initial condition is the same as in Figure 7, except $a_1 = 39$ AU. Similar to Figure 7, both tidal dissipation and General Relativity precession effects are included (see text). During the flip, $e_1 \sim 1$ and the tidal dissipation forces the orbit to decay (as shown in the bottom panel). However, the tidal circularization is outran by the eccentricity excitation during the flip, and the object is disrupted before reaching 180° when $r_p < r_L$, where r_L is the Roche limit of the object to m_1 .

the first flip, and 10^{-6} over longer time periods.

This process is relevant for estimating the rates of planet-star collisions (Hellier et al. 2009; Bear et al. 2011), stellar tidal disruptions due to black hole binaries (Ivanov et al. 2005; Colpi & Dotti 2011; Chen et al. 2011; Wegg & Bode 2011; Bode & Wegg 2013; Stone & Loeb 2012; Li et al. in prep.), Type 1a supernovae (Katz & Dong 2012), star-star collisions (e.g. Perets & Fabrycky 2009; Thompson (2011); Katz & Dong (2012); Shappee & Thompson (2013); Naoz et al. (2013a); Naoz & Fabrycky (submitted)) and gravitational wave sources (O’Leary et al. 2009; Kocsis & Levin 2012).

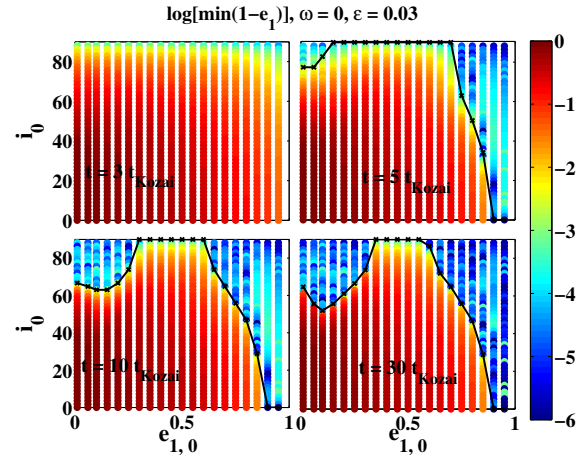


Figure 10. The maximum eccentricity. The maximum eccentricity reached during the secular evolution in time $3t_{\text{Kozai}}$ (upper left panel), $5t_{\text{Kozai}}$ (upper right panel), $10t_{\text{Kozai}}$ (lower left panel) and $30t_{\text{Kozai}}$ (lower right panel) as a function of the initial eccentricity (horizontal axis) and inclination (vertical axis). Tides are not included in the simulation. The initial condition of the runs are $m_1 = 1M_\odot$, $m_2 = 0.1M_\odot$, $a_1 = 1$ AU, $a_2 = 45.7$ AU, $e_2 = 0.7$, $\omega_1 = 0^\circ$, $\Omega_1 = 180^\circ$. The typical eccentricity reached at the first flip is $\sim 1 - 10^{-4}$, and the eccentricity may increase to $\sim 1 - 10^{-6}$ after several flips. The HiLe case reaches the maximum eccentricity later than the LiHe case. The inner orbit flips above the black solid lines.

5. CONCLUSION

We have presented a new mechanism that flips an eccentric inner orbit by 180° starting with a near-coplanar configuration in a hierarchical three body system with an eccentric outer perturber. We use the secular approximation to study the dynamics, and show the agreement between the secular treatment and the N-body simulation in Figure 2.

The HeLi (high eccentricity low inclination) flip is a different mechanism from the LeHi flip discussed by Naoz et al. (2011, 2013a). The underlying resonances causing the large oscillation in the inclination and the flip are different: the LeHi flip is caused by both the quadrupole and the octupole interactions. However, in the HeLi case, only octupole resonances are in play (see for further discussion in Li et al. in prep). Moreover, for the low inclination case, the orbital evolution is regular, which admits a simple analytic flip criterion and timescale (which were shown to agree with the numerical results in Figure 5). Specifically, the flip criterion is shown in equation (14). In addition, the difference can be seen through the evolution of the orbit: the eccentricity increases monotonically and the inclination remains low before the flip, and the flip timescale of the coplanar case is shorter comparing with the high inclination case (see Figure 3 and movies). Finally, we explored the entire e_1 and i_0 parameters space including both the high inclination and low inclination flips. We studied the flip condition for the initial condition in Figure 6. The evolution of the near-coplanar systems is distinct from the exact coplanar systems, since in the exact coplanar systems the net force normal to the orbital plane is zero and thus the orbit cannot flip. Therefore, N-body simulations that assume exactly zero inclination may miss some of the dynamical behavior arises even for small deviations from coplanarity.

Observations of the sky-projected obliquity angle of Hot Jupiters shows that their orbital orientation ranges from almost perfectly aligned to almost perfectly anti-aligned with respect to the spin of the star (Albrecht et al. 2012). We showed in the hierarchical, nearly coplanar, three body framework, an initial eccentric inner orbit can flip its orientation by almost 180° in the presence of an eccentric companion (Figures 5 and 6). During the planet's evolution its eccentricity is increased monotonically, and thus tides are able to shrink and circularize the orbit. If the planet has flipped by $\sim 180^\circ$ before tidal evolution dominates, a counter orbiting close-in planet can be formed.

Figure 7 demonstrated this behavior. Not only does the final planet inclination reach 180° with respect to the total angular momentum, but also the obliquity. This is because the timescale to torque the spin of the star is much longer than the orbital flip timescale, the spin-orbit angle is similar to the inclination at $\sim 180^\circ$. Therefore, starting with an initially aligned spin orbit configuration, the mechanism presented here can produce counter orbiting close-in planets for a nearly coplanar system. The counter orbiting exoplanets with a 180° obliquity angle can be verified using the measured spin-orbit angle. The true spin-orbit angle can be obtained from the sky projected spin-orbit measurement using the Rossiter-McLaughlin method and the line of sight spin-orbit angle

measurement using astroseismology.

We note that we do not expect an excess of counter orbiting planets, because this mechanism can drive the inner orbit to an extremely large eccentricity (see Figure 10) therefore the planet may often end up plunging into the star before circularizing due to tidal effects. A systematic survey of the likelihood of creating counter orbiting planets is beyond the scope of this paper.

In addition to exo-planetary systems, this mechanism can be applied to many different astrophysical settings, which can tap into the parameter space of hierarchical three body system that has large initial eccentricities and low inclinations. As the eccentricity can be excited to $\sim 1 - 10^{-6}$ (Figure 10), this mechanism may result in an enhanced rate of collisions or tidal disruption events for planets, stars and compact objects with hierarchical three body configuration.

ACKNOWLEDGMENTS

We thank Konstantin Batygin, Matt Holman, Josh Winn and Boaz Katz for useful remarks. SN is supported by NASA through a Einstein Post-doctoral Fellowship awarded by the Chandra X-ray Center, which is operated by the Smithsonian Astrophysical Observatory for NASA under contract PF2-130096. BK was supported in part by the W.M. Keck Foundation Fund of the Institute for Advanced Study and NASA grant NNX11AF29G. AL was supported in part by NSF grant AST-1312034.

REFERENCES

- Albrecht, S. et al. 2012, *ApJ*, 757, 18, 1206.6105
- Bade, N., Komossa, S., & Dahlem, M. 1996, *A&A*, 309, L35
- Batygin, K. 2012, *Nature*, 491, 418
- Bear, E., Kashi, A., & Soker, N. 2011, *MNRAS*, 416, 1965, 1104.4106
- Blaes, O., Lee, M. H., & Socrates, A. 2002, *ApJ*, 578, 775, astro-ph/0203370
- Bode, N., & Wegg, C. 2013, *ArXiv e-prints*, 1310.5745
- Boley, A. C., Payne, M. J., & Ford, E. B. 2012, *ApJ*, 754, 57, 1204.5187
- Cenko, S. B. et al. 2012, *ApJ*, 753, 77, 1107.5307
- Chambers, J. E., & Migliorini, F. 1997, in *Bulletin of the American Astronomical Society*, Vol. 29, AAS/Division for Planetary Sciences Meeting Abstracts #29, 1024
- Chatterjee, S., Ford, E. B., & Rasio, F. A. 2011, in *IAU Symposium*, Vol. 276, *IAU Symposium*, ed. A. Sozzetti, M. G. Lattanzi, & A. P. Boss, 225–229, 1012.0584
- Chen, X., Madau, P., Sesana, A., & Liu, F. K. 2009, *ApJ*, 697, L149, 0904.4481
- Chen, X., Sesana, A., Madau, P., & Liu, F. K. 2011, *ApJ*, 729, 13, 1012.4466
- Colpi, M., & Dotti, M. 2011, *Advanced Science Letters*, 4, 181
- Correia, A. C. M., Laskar, J., Farago, F., & Boué, G. 2011, *Celestial Mechanics and Dynamical Astronomy*, 111, 105, 1107.0736
- Eggleton, P. P., Kiseleva, L. G., & Hut, P. 1998, *ApJ*, 499, 853, astro-ph/9801246
- Eggleton, P. P., & Kiseleva-Eggleton, L. 2001, *ApJ*, 562, 1012, astro-ph/0104126
- Fabrycky, D., & Tremaine, S. 2007, *ApJ*, 669, 1298, 0705.4285
- Ford, E. B., Kozinsky, B., & Rasio, F. A. 2000, *ApJ*, 535, 385
- Ford, E. B., & Rasio, F. A. 2008, *ApJ*, 686, 621, astro-ph/0703163
- Gezari, S. et al. 2012, *Nature*, 485, 217, 1205.0252
- . 2008, *ApJ*, 683, L131, 0804.1123
- Gezari, S., Halpern, J. P., Komossa, S., Grupe, D., & Leighly, K. M. 2003, *ApJ*, 592, 42
- Gezari, S. et al. 2009, *ApJ*, 698, 1367, 0904.1596
- . 2006, *ApJ*, 653, L25, astro-ph/0612069
- Hansen, B. M. S. 2010, *ApJ*, 723, 285, 1009.3027

- Harrington, R. S. 1968, *AJ*, 73, 190
- . 1969, *Celestial Mechanics*, 1, 200
- Hellier, C. et al. 2009, *Nature*, 460, 1098
- Holman, M., Touma, J., & Tremaine, S. 1997, *Nature*, 386, 254
- Hut, P. 1981, *A&A*, 99, 126
- Innanen, K. A., Zheng, J. Q., Mikkola, S., & Valtonen, M. J. 1997, *AJ*, 113, 1915
- Ivanov, P. B., Polnarev, A. G., & Saha, P. 2005, *MNRAS*, 358, 1361, astro-ph/0410610
- Katz, B., & Dong, S. 2012, *ArXiv e-prints*, 1211.4584
- Katz, B., Dong, S., & Malhotra, R. 2011, *Physical Review Letters*, 107, 181101, 1106.3340
- Kiseleva, L. G., Eggleton, P. P., & Mikkola, S. 1998, *MNRAS*, 300, 292
- Kocsis, B., & Levin, J. 2012, *Phys. Rev. D*, 85, 123005, 1109.4170
- Komossa, S., & Greiner, J. 1999, *A&A*, 349, L45, astro-ph/9908216
- Kozai, Y. 1962, *AJ*, 67, 591
- Lee, M. H., & Peale, S. J. 2003, *ApJ*, 592, 1201, astro-ph/0304454
- Li, G., Naoz, S., Kocsis, B., & Loeb, A. 2013, *ArXiv e-prints*, 1310.6044
- Lidov, M. L. 1962, *Planet. Space Sci.*, 9, 719
- Lidov, M. L., & Ziglin, S. L. 1974, *Celestial Mechanics*, 9, 151
- Lin, D. N. C., & Papaloizou, J. 1986, *ApJ*, 309, 846
- Lithwick, Y., & Naoz, S. 2011, *ApJ*, 742, 94, 1106.3329
- Matsumura, S., Peale, S. J., & Rasio, F. A. 2010, *ApJ*, 725, 1995, 1007.4785
- Mazeh, T., & Shaham, J. 1979, *A&A*, 77, 145
- Miller, M. C., & Hamilton, D. P. 2002, *ApJ*, 576, 894, astro-ph/0202298
- Nagasawa, M., & Ida, S. 2011, *ApJ*, 742, 72
- Naoz, S., & Fabrycky, D. submitted, *ApJ*
- Naoz, S., Farr, W. M., Lithwick, Y., Rasio, F. A., & Teyssandier, J. 2011, *Nature*, 473, 187, 1011.2501
- . 2013a, *MNRAS*, 431, 2155, 1107.2414
- Naoz, S., Farr, W. M., & Rasio, F. A. 2012, *ApJ*, 754, L36, 1206.3529
- Naoz, S., Kocsis, B., Loeb, A., & Yunes, N. 2013b, *ApJ*, 773, 187, 1206.4316
- O’Leary, R. M., Kocsis, B., & Loeb, A. 2009, *MNRAS*, 395, 2127, 0807.2638
- Perets, H. B., & Fabrycky, D. C. 2009, *ApJ*, 697, 1048, 0901.4328
- Shappee, B. J., & Thompson, T. A. 2013, *ApJ*, 766, 64, 1204.1053
- Soderhjelm, S. 1982, *A&A*, 107, 54
- Stone, N., & Loeb, A. 2012, *MNRAS*, 422, 1933, 1105.4966
- Tamayo, D. 2013, *ArXiv e-prints*, 1312.7020
- Teyssandier, J., Naoz, S., Lizarraga, I., & Rasio, F. 2013, *ArXiv e-prints*, 1310.5048
- Thies, I., Kroupa, P., Goodwin, S. P., Stamatellos, D., & Whitworth, A. P. 2011, *MNRAS*, 417, 1817, 1107.2113
- Thomas, F., & Morbidelli, A. 1996, *Celestial Mechanics and Dynamical Astronomy*, 64, 209
- Thompson, T. A. 2011, *ApJ*, 741, 82, 1011.4322
- Valtonen, M., & Karttunen, H. 2006, *The Three-Body Problem*
- van Velzen, S. et al. 2011, *ApJ*, 741, 73, 1009.1627
- Veras, D., & Ford, E. B. 2010, *ApJ*, 715, 803, 1004.1421
- Wegg, C., & Bode, N. 2011, *ApJ*, 738, L8, 1011.5874
- Wen, L. 2003, *ApJ*, 598, 419, astro-ph/0211492
- Winn, J. N. et al. 2011, *AJ*, 141, 63, 1010.1318
- Wu, Y., & Lithwick, Y. 2011, *ApJ*, 735, 109, 1012.3475
- Wu, Y., & Murray, N. 2003, *ApJ*, 589, 605, astro-ph/0303010
- Yu, Q., & Tremaine, S. 2001, *AJ*, 121, 1736, astro-ph/0009255